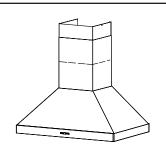


### **SPECIFICATION SHEET**

# COLONNE WPP9E SERIES RANGE HOOD



The traditional chimney hood design from Italy has stood the test of time. The Colonne builds on this legacy with a new powerful design that can handle the needs of pro-style cooking.

#### **FEATURES**

- Italian design
- Wall mount
- Finishes: 430 Stainless Steel, #4 Brushed
- Widths: 36", 42", 48", 54"
- Telescopic flue accommodates 8' to 9' ceilings
- 10" round duct connector/backdraft damper
- 2-level halogen lamps, T4, G9, 25 Watt (3 lamps on 36" & 42" widths, 4 lamps on 48" & 54" widths)
- Use with exterior-mounted or in-line remote blowers for different levels of exhaust capacity (see specifications blower purchased separately)
- Heat Sentry<sup>™</sup> automatically turns blower to high speed when excess cooking heat is detected
- Delay timer control automatically shuts off range hood after 10 minutes
- Special control indicates when it's time to clean the filter
- Dishwasher-safe, mesh lined, Hi-Flow<sup>™</sup> baffle filters
- For indoor use only

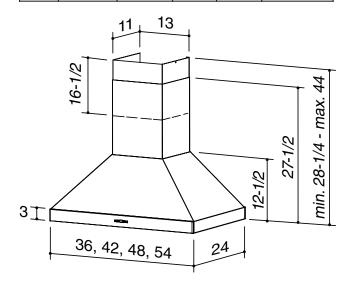
#### **OPTIONS** (Not included with hood. Purchase separately.)

- 8-in. to 10-in. transition (Model 414)
- Flue extension for 10-ft. to 11-ft. ceilings (Model AEWPP9SB, stainless steel)



#### **SPECIFICATIONS**

	OPTIONAL ER MODELS	BLOWER CFM	VOLTS	AMPS	DUCT		
EB6		600 max.					
EB9	wall or roof mount external blowers	900 max.		0.63 (36", 42")			
EB12		1200 max.		0.84 (48", 54")	10-in. round at		
EB15		1500 max.	120	(lights	the hood.		
ILB3		280 max.	120	only) + 6.0 max. (blower only)	See blower specs for duct		
ILB6	inline blowers	600 max.			requirements.		
ILB9		800 max.					
ILB11		1100 max.					



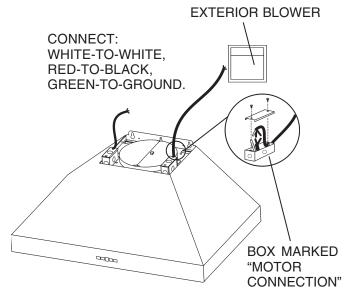
BEST Hartford, Wisconsin www.BestRangeHoods.com 800-558-1711
BEST Drummondville, QC, Canada www.BestRangeHoods.com 866-737-7770

REFERENCE	QTY.	REMARKS	Project				
			Location				
			Architect				
			Engineer				
			Contractor				
			Submitted by Date				

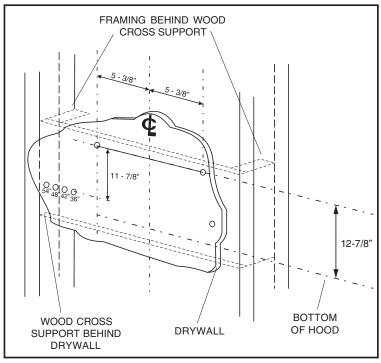
41D 99045193B

## **WPP9E SERIES WIRING**

BLOWER CONNECTION AT HOOD







CEILING	DUCT METHOD	DISTANCE ABOVE 36" HIGH COOK TOP - TO BOTTOM OF HOOD (see notes below)												
HEIGHT		24"	25"	26"	27"	28"	29"	30"	31"	32"	33"	34"	35"	36"
8 FEET	Ducted	Х	Х	Х	Х	Х	Х	Х	Х	Х				
	Non-Ducted	Х	Х	Х	Х	Х	Х							
9 FEET	Ducted						X*	X*	X*	X*	Х	Х	Х	Х
	Non-Ducted						Х	Х	Х	Х	Χ	Х	Х	Х
10 FEET (see note b.)	Ducted	Х	Х	Х	Х	Х	Х	Х	Х	Х				
	Non-Ducted	Х	Х	Х	Х	Х	Χ	Х	Х	Х	Х	Х		-
11 FEET (see note b.)	Ducted									Х	Х	Χ	Х	Х
	Non-Ducted									Х	Х	Х	Х	Х

- X Mounting height is possible.
- X\* Mounting height is possible, but non-duct opening exposed.
- --- Mounting height is not possible.
- a. Minimum hood distance above cook top must not be less than 24." A maximun of 36" above cook top is highly recommended for best capture of cooking impurities. Distances over 36" are at the installer and user's discretion; and if ceiling height and flue length permit.
- Requires optional 10-ft. to 11-ft. flue extension, ducted model AEWPP9SB or non-ducted model AEWPP9SBN.

