

### **Double Oven**

# 30" Speed Combination Oven 800 Series - Stainless Steel HBL8752UC





## Introducing a Newly Designed and Engineered Bosch Combination Oven Featuring a Speed Oven and Wall Oven with a Smooth-Close Door.

- The Bosch Speed Oven Cooks Faster than a Traditional Oven and Can Also be Used as a Microwave.
- Dampened Hinges Softly and Quietly Guide the QuietClose™
   Door Shut.
- A Full-Extension Telescopic Rack Offers Safe Access to the Oven Cavity.
- Touch Control with SteelTouch™ Buttons Makes Operating the Oven Easier.
- The Wall Oven is Designed to be Installed Flush with your Cabinetry.

#### **Technical Data**

Cooking mode: Combined operation, Half width variable grill, Hot Air, Hot air grilling, Microwave, warming Cooking method second cavity: 3rd element convection, Convection Bake, Convection Broil, Convection Roast, Dough proving setting, Pizza setting, Top/bottom heating, Top heating, 1/3 bottom heat., Variable small-area grill, Warming Integrated Cleaning system: No Number of interior lights: 1 Included accessories: 1 x oven racks /lower, 1 x temperature probe /lo Bake Element Wattages cavity 1 (W): 0 1700 Convection Element Wattages cavity 1 (W): Microwave Wattages (W): 950 UPC code: 825225926962 Product color: Stainless steel Energy source: Electric Watts (W): 9600 Current (A): 40 208-240 Volts (V): Frequency (Hz): 60 Approval certificates: CSA Power cord length (in): 50" Power cord length (cm): 127 Appliance Dimensions (h x w x d) (cm): 124.4 x 75.5 x 62.2 Required cutout size (HxWxD) (in): 48 5/8" x 28 1/2" x 23 1/2" Overall appliance dimensions (HxWxD) (in): 49" x 29 3/4" x 24 1/2" Overall appliance dimensions (HxWxD) (mm): 1244 x 755 x 622 Product packaging dimensions (HxWxD) (in): 55 3/4" x 34" x 31 1/2" Net weight (lbs): 294 Net weight (kg): 133.0 Gross weight (lbs): 328

### **Included accessories**

Gross weight (kg):

1 x oven racks /lower 1 x temperature probe /lower

### **Optional accessories**

HEZTR301: Telescopic Oven Rack 30"

149.0



## **Double Oven**

# 30" Speed Combination Oven 800 Series - Stainless Steel HBL8752UC

Introducing a Newly Designed and Engineered Bosch Combination Oven Featuring a Speed Oven and Wall Oven with a Smooth-Close Door.

 Speed oven: For Additional Details Please Review SKU HMC80252UC

#### Design

- Touch control with SteelTouch™ Buttons for Easier Operation of the Oven

#### **Performance**

- 12 Specialized Cooking Modes Gourmet Cooking Made Easy
- Custom Cooking Modes: Pizza, Pie, Warm and Proof
- Genuine European Convection
- Temperature Conversion for Convection Cooking
- Meat Probe Takes Guesswork out of Cooking
- Fast Preheat Reduces Preheat Time

#### **Efficiency**

- EcoClean™ 2-Hour Self-Clean Cycle

## Convenience

- Cut Outs Compatible with Most Market Competitors
- Two Oven Lights to Better Monitor Cooking Progress
- Timer with Cook Time and Delay Start Function
- Extra Large Door Window for Easy Monitoring of Cooking Process
- Star-K certified. 100°-450° F

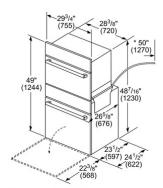
### Capacity

- Large Capacity at 4.6 Cu Ft.
- Recessed 8 Pass Broil Element for Increased Capacity and Safety

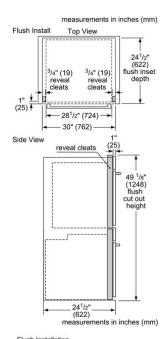


## **Double Oven**

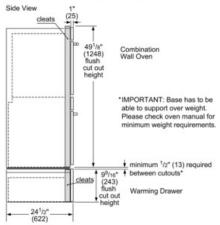
# 30" Speed Combination Oven 800 Series - Stainless Steel HBL8752UC

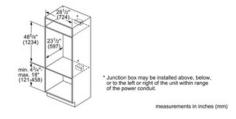


\* Power conduit 50" (1270 mm) from the lower oven.



Flush Installation Combination Oven over Storage or Warming Drawer





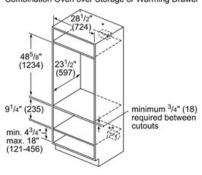


The ovens will overlap the cutout resulting in 1/12 (12) species between the products

IMPORTANT: The spacing between cutouts applies when installing any BOSCH 30° or 27° single, double, combination and 27°/30° compact oven in a side-by-side installation.

Measurements in inches (mm)

Standard Installation Combination Oven over Storage or Warming Drawer



- \*Wall oven junction box may be located above or right or left of the unit within reach of the power conduit.
- \*\*Electrical hook up may be located below (depending on space) or next to the drawer within the reach of the power cord.