Electrolux

Front Load Washer

Featuring IQ-Touch[™] Electronic Controls



Island White Optional Luxury-Glide® Touch-2-Open" Pedestal Shown

Island White EIFLW55H IW



Fast Wash Cycle¹ Only 18 minutes to wash.



Cleanest Front Load Wash²

Our front load washer offers exclusive technology that gets your clothes the cleanest.



Perfect Balance® System

No other washer has less vibration³. State-of-theart technology keeps even oversized wash loads balanced for smooth, quiet operation. Perfect for installation upstairs – even near bedrooms.



Eco-Friendly

Gentle on the environment and your clothes. Washers are 75% more energy efficient $^{\scriptscriptstyle 4}$ and use 56% less water $^{\scriptscriptstyle 5}$

Capacity D.O.E./ I.E.C. (Cu. Ft.)	4.07 / 4.7
Features	
Signature Soft-Arc Door Design	Yes
IQ-Touch [™] Electronic Controls with LCD Display	Yes
Perfect Balance [®] System	Yes
Luxury-Quiet [™] Sound System	Yes
Luxury-Design® Lighting	Yes
Touch-2-Open™/(Close) Door	Yes
Luxury-Glide [®] Touch-2-Open [™] /(Close) Dispenser Drawer AquaLux [™] Wash System	Yes Yes
Integral Water Heater	Yes
Stainless Steel Wash Drum	Yes
Automatic Temperature Control	Yes
Automatic Water Level Adjustment	Yes
Auto Prewash Detergent Dispenser (Liquid/Powder)	Yes
Auto Bleach Dispenser (Liquid Only)	Yes
Auto Detergent Dispenser (Liquid/Powder)	Yes
Auto Fabric Softener Dispenser	Yes
Tumble Speed (RPM)	48-52 Variable
Spin Speed (RPM)	1,200
Reversible Door	Yes
Adjustable Leveling Legs ENERGY STAR®	Yes
NSF® Certified	Sanitize
	Gamazo
Cycles	
Fast Wash, My Favorite (1), Deep Clean Sanitize, Heavy Duty, Whites, Colors, Normal, Casual, Delicates, Hand Wash, Rinse / Spin Only	11
Options	
Temperature Selections	5
Spin Speed Selections	5
Soil Level Selections	5
Delay Start (Hours)	14
End-of-Cycle Chime	Adjustable
Installation Options	
Freestanding, Under Counter*, Stacked (Under Dryer), Pedestal, Hidden (In Closet), Second Floor	Yes
Accessories	
Luxury-Glide® Touch-2-Open™/(Close) Pedestal – Island White – PN# EPWD15IW	Optional
Dryer Stacking Kit – PN# ESTACKIT	Optional
Drain Hose Extension Kit – PN# 137098000	Optional
Mobile Home Installation Kit – PN# 137067200	Optional
Specifications	·
Specifications Color –	
Island White	IW
Product Dimensions –	
Height (Without 15" Pedestal)	38"
(With 15" Pedestal)	53"
Width	27"
Depth (to Center of Arc Not Including Hose) (with 90° Door Open)	31-1/2" 50-5/8"
Power Supply/	Top Right Rear/
Water Inlet Location	Top Left Rear
Voltage Rating	120V/60Hz/15A
Connected Load (kW Rating) @ 120 Volts [‡]	1.4
Watts @ 120 Volts	1,000
Amps@ 120 Volts	12
Shipping Weight (Approx.)	247 Lbs.
*Side-by-Side units in under-counter installation require custom-built cou For use on adequately wired 120V, dedicated circuit having 2-wire servi ground wire. Appliance must be grounded for safe operation. NOTE: Always consult local and national electric & plumbing codes. Refe Installation Guide for detailed installation instructions on the web at www. Specifications subject to change.	ce with a separate

¹Fast time based on smallest load/Fast Wash and Fast Dry cycles selected for various load compositions. ²Based on AHAM washability test protocol for leading brand front load washers with normal cycle times less than 60 minutes. ³As tested on conventional wood floor construction with vinvl floor coverina.

"As tested on correntational wood noor construction with why hoor covering." "Energy efficiency based on current D.C.E. Federal minimum standard for washers based on MEF. "Water savings based on D.O.E. ENERGY STAP" energy-savings calculator.

Front Load Washer

EIFLW55H IW

Electrolux

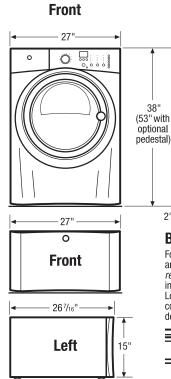
21/2

351/2"

З

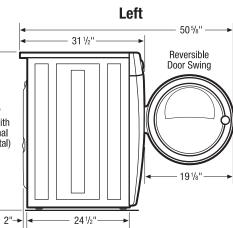
321/2

6



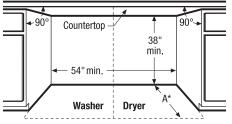
15" Drawer Pedestal Installation

Elevates dryer height to 53". For detailed pedestal installation, refer to instructions included with pedestal or on web. **Note:** Pedestal Installation requires modified utility hookup locations. For details, refer to Product Installation Guide on web.



Built-In Installations

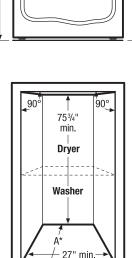
For built-in installations, NO minimum clearance required around sides and backs of units. (*Steam dryers only will require 3/4" steam hose clearance at back of unit.*) For closet installation, allow 1" clearance between fronts of units and door. Location of plumbing, exhaust and utility hookups MUST be considered in built-in installations. For additional installation details, refer to Product Installation Guides on web.



Side-by-Side Units in Under-Counter Installation Requires custom-built countertop and/or cabinetry.

A - 311/2" (with non-steam dryer) / 321/4" (with steam dryer)

* To achieve minimal depth dimensions or clearances, dryer MUST be vented straight back or with quick-turn 90° elbow.



Rear

H/C Drain

Power Water hose

cord inlets

7 1/2"

120V

3"

4

35'

Stacked Units in Recessed or Closet Installation For detailed stacked installation, refer to instructions included with Stacking Kit or on web. Note: Stacked installation requires modified utility hookup locations for dryer. For details, refer to Product Installation Guide on web.

Front Load Washer Specifications

- Product Weight 237 Lbs.
- An electrical supply with grounded three-prong receptacle is required. The power supply circuit must be installed in accordance with current edition of National Electrical Code (ANSI/NFPA 70) and local codes & ordinances. (*Do not use same circuit as dryer.*)
- Voltage Rating 120V/60Hz/15 Amps
- Amps @120 Volts = 12 Amps
- Connected Load (kW Rating) @ 120 Volts = 1.4 kW
- Equipped with 120V 3-wire power supply cord, approx. 60" long.
- Always consult local and national electric & plumbing codes.
- To maximize detergent effectiveness, ambient temperature should never be below 60°F.
- Can be installed alone, with or without optional 15" drawer pedestal, or stacked beneath matching Electrolux Dryer, which requires installation of optional dryer stacking kit. (For installation details, refer to instructions included with optional pedestal or stacking kit or on web.)
- Can be built in with matching Electrolux Dryer in under-counter, recessed or closet installation. Installations requiring countertop and/or cabinetry will require custom building. (Refer to Built-In Installations on this page for cutout dimensions. For additional installation details, refer to Product Installation Guide on web.)
- Closet installation requires vented door with 2 unobstructed louvered openings, minimum 60 sq.in. each, located 3" from top and bottom of door. Full-length 120 sq.in. opening also acceptable. Allow 1" clearance between door and fronts of units.

- Do NOT install in area exposed to dripping water or outdoor weather conditions, or where gasoline or other flammables, including automobiles, are kept or stored.
- Floor MUST be solid with 1" maximum slope. To ensure vibration or movement does not occur, reinforcement of floor may be necessary. Do NOT install on carpeted surface.
- Leveling legs supplied to level washer properly and reduce excessive noise and vibration.
- H/C water faucets MUST be installed within 42" of washer's water inlet and MUST be 3/4" garden hose type, to connect to 48-1/2" inlet hoses.
- Water pressure MUST be between 30 and 120 psi with NOT more than 10 psi pressure difference between hot and cold.
- Drain required with standpipe diameter of 1-1/4" min. and height of 24" min./96" max. above floor, capable of eliminating 17 gallons per minute. Attached 59" drain hose can reach 79"-high standpipe.

Note: For planning purposes only. Refer to Product Installation Guide on the web at electroluxappliances.com for detailed instructions.

Optional Accessories

- Drawer Pedestals Island White (PN# EPWD15IW).
- Dryer Stacking Kit (PN# ESTACKIT)
- Drain Hose Extension Kit (PN# 137098000)
- Mobile Home Installation Kit (PN# 137067200).



Electrolux Major Appliances, N.A.

USA • 10200 David Taylor Drive • Charlotte, NC 28262 • 1-877-4electrolux (1-877-435-3287) • electroluxappliances.com CANADA • 5855 Terry Fox Way • Mississauga, ON L5V 3E4 • 1-800-265-8352 • electroluxappliances.ca

High standards of quality at Electrolux Home Products, Inc. mean we are constantly working to improve our products. We reserve the right to change specifications or discontinue models without notice.