FRIGIDAIRE

affinity.

Front Load Washers

FAFW4011L B/W



Optional SpaceWise® Pedestal Drawer Shown

Signature Features



Vibration Control System

Advanced vibration control technology keeps even oversized loads balanced for smooth, quiet operation. Ideal for second floor installation.



Fresh Water Rinse Option

An additional rinse cycle uses advanced rinse technology to effectively reduce detergents and additives.



TimeWise® Technology

TimeWise® technology ensures wash time equals dry time — so you don't wait for clothes to dry.



Energy Saver Option

Further reduces energy use up to 35%1



7 Wash Cycles 3.65 Cu. Ft. D.O.E.

Product Dimensions

 Height
 36"

 Width
 27"

 Depth
 30-5/16"

More Easy To Use Features

Express-Select® Controls

Easily select options with the touch of a button.

SilentDesign™

Designed for quiet operation.

Stay-Fresh™ Door Seal

Optional Pedestal Drawer

ENERGY STAR®

Available in:



(B)

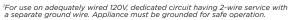
¹Based on a 15.8 lb. load as tested per DOE Protocol 10CFR430, subpart B, App. J, cl.3.1.

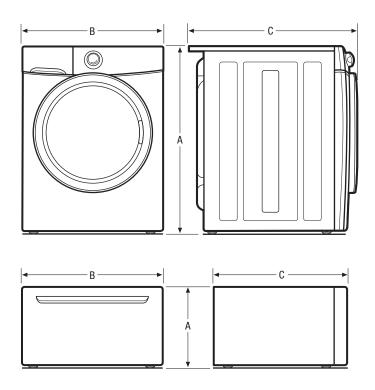
(W)

FAFW4011L B/W **3.65 Cu. Ft. D.O.E.**

affinity.

Features	
Total Capacity D.O.E. (Cu.Ft.)	3.65
Controls	Express-Select®
Washer Drum Interior	Stainless Steel
Interior Light/Door Trim	Yes/Color-Coordinate
Vibration Control System	Yes
Wash System	Tumble Action
Advanced Rinse Technology	Yes
TimeWise* Technology	Yes
Ready Clean™/Ready Steam™	
Fresh Water Rinse Option	Yes
Stay-Fresh™ Door Seal	Yes
Automatic Temperature Control	Yes
Automatic Water Level Adjustments	Yes
Auto Prewash Detergent Dispenser	
Auto Bleach Dispenser	Yes
Auto Detergent Dispenser	Yes
Auto Fabric Softener Dispenser	Yes
Time Remaining Indicator	Yes
Cycle Status Lights	Yes
Cycle Signal "On/Off"	Chime/Yes
Cycle Signal Volume Control	Yes
Door Lock Indicator Light	Yes
Control Lock/Stay-Put Door	Yes/Yes
Start/Pause/Cancel Buttons	Yes
Energy Saver Option	Yes
Delay Start	1 to 10 Hours
Integral Water Heater	
Tumble Speed (RPM)	33/47
Spin Speed (Maximum RPM)	1100
Sound Package	SilentDesign™
Adjustable Leveling Legs	Yes
Cycles	
Wash Cycles/Specialty Cycles	7/0
Options	
·	-
Water Temperature Selections	5
Water Levels	Automatic
	- /-
Spin Speed/Soil Level Selections	5/3
	5/3
Spin Speed/Soil Level Selections	5/3
Spin Speed/Soil Level Selections Allergen	5/3 PN# STACKIT4X
Spin Speed/Soil Level Selections Allergen Optional Accessories	
Spin Speed/Soil Level Selections Allergen Optional Accessories Dryer Stacking Kit	
Spin Speed/Soil Level Selections Allergen Optional Accessories Dryer Stacking Kit 15" Frigidaire Affinity* Pedestal Drawers	
Spin Speed/Soil Level Selections Allergen Optional Accessories Dryer Stacking Kit 15" Frigidaire Affinity* Pedestal Drawers Classic Red (R)	
Spin Speed/Soil Level Selections Allergen Optional Accessories Dryer Stacking Kit 15" Frigidaire Affinity* Pedestal Drawers Classic Red (R) Classic Blue (N)	
Spin Speed/Soil Level Selections Allergen Optional Accessories Dryer Stacking Kit 15" Frigidaire Affinity* Pedestal Drawers Classic Red (R) Classic Blue (N) Classic Silver (A)	PN# STACKIT4X
Spin Speed/Soil Level Selections Allergen Optional Accessories Dryer Stacking Kit 15" Frigidaire Affinity* Pedestal Drawers Classic Red (R) Classic Blue (N) Classic Silver (A) Classic Black (B)	PN# STACKIT4X (B) PN# CFPWD15B
Spin Speed/Soil Level Selections Allergen Optional Accessories Dryer Stacking Kit 15" Frigidaire Affinity* Pedestal Drawers Classic Red (R) Classic Blue (N) Classic Silver (A) Classic Black (B) Classic White (W)	PN# STACKIT4X (B) PN# CFPWD15B (W) PN# CFPWD15W
Spin Speed/Soil Level Selections Allergen Optional Accessories Dryer Stacking Kit 15" Frigidaire Affinity* Pedestal Drawers Classic Red (R) Classic Blue (N) Classic Silver (A) Classic Black (B) Classic White (W) Mobile Home Installation Kit	PN# STACKIT4X (B) PN# CFPWD15B (W) PN# CFPWD15W PN# 137067200
Spin Speed/Soil Level Selections Allergen Optional Accessories Dryer Stacking Kit 15" Frigidaire Affinity* Pedestal Drawers Classic Red (R) Classic Blue (N) Classic Silver (A) Classic Black (B) Classic White (W) Mobile Home Installation Kit Drain Hose Extension Kit Certifications	PN# STACKIT4X (B) PN# CFPWD15B (W) PN# CFPWD15W PN# 137067200 PN# 137098000
Spin Speed/Soil Level Selections Allergen Optional Accessories Dryer Stacking Kit 15" Frigidaire Affinity* Pedestal Drawers Classic Red (R) Classic Blue (N) Classic Silver (A) Classic Black (B) Classic White (W) Mobile Home Installation Kit Drain Hose Extension Kit Certifications ENERGY STAR*	PN# STACKIT4X (B) PN# CFPWD15B (W) PN# CFPWD15W PN# 137067200
Spin Speed/Soil Level Selections Allergen Optional Accessories Dryer Stacking Kit 15" Frigidaire Affinity* Pedestal Drawers Classic Red (R) Classic Blue (N) Classic Silver (A) Classic Black (B) Classic White (W) Mobile Home Installation Kit Drain Hose Extension Kit Certifications ENERGY STAR* NSF* Certified Sanitize/Allergen	PN# STACKIT4X (B) PN# CFPWD15B (W) PN# CFPWD15W PN# 137067200 PN# 137098000
Spin Speed/Soil Level Selections Allergen Optional Accessories Dryer Stacking Kit 15" Frigidaire Affinity* Pedestal Drawers Classic Red (R) Classic Blue (N) Classic Silver (A) Classic Black (B) Classic White (W) Mobile Home Installation Kit Drain Hose Extension Kit Certifications ENERGY STAR*	PN# STACKIT4X (B) PN# CFPWD15B (W) PN# CFPWD15W PN# 137067200 PN# 137098000
Spin Speed/Soil Level Selections Allergen Optional Accessories Dryer Stacking Kit 15" Frigidaire Affinity* Pedestal Drawers Classic Red (R) Classic Blue (N) Classic Silver (A) Classic Black (B) Classic White (W) Mobile Home Installation Kit Drain Hose Extension Kit Certifications ENERGY STAR* NSF* Certified Sanitize/Allergen	PN# STACKIT4X (B) PN# CFPWD15B (W) PN# CFPWD15W PN# 137067200 PN# 137098000
Spin Speed/Soil Level Selections Allergen Optional Accessories Dryer Stacking Kit 15" Frigidaire Affinity* Pedestal Drawers Classic Red (R) Classic Blue (N) Classic Silver (A) Classic Black (B) Classic White (W) Mobile Home Installation Kit Drain Hose Extension Kit Certifications ENERGY STAR* NSF* Certified Sanitize/Allergen Specifications	PN# STACKIT4X (B) PN# CFPWD15B (W) PN# CFPWD15W PN# 137067200 PN# 137098000 Yes
Spin Speed/Soil Level Selections Allergen Optional Accessories Dryer Stacking Kit 15" Frigidaire Affinity* Pedestal Drawers Classic Red (R) Classic Blue (N) Classic Silver (A) Classic Black (B) Classic White (W) Mobile Home Installation Kit Drain Hose Extension Kit Certifications ENERGY STAR* NSF* Certified Sanitize/Allergen Specifications Power Supply Connection Location	PN# STACKIT4X (B) PN# CFPWD15B (W) PN# CFPWD15W PN# 137067200 PN# 137098000 Yes Right Top Rear
Spin Speed/Soil Level Selections Allergen Optional Accessories Dryer Stacking Kit 15" Frigidaire Affinity* Pedestal Drawers Classic Red (R) Classic Blue (N) Classic Silver (A) Classic Black (B) Classic White (W) Mobile Home Installation Kit Drain Hose Extension Kit Certifications ENERGY STAR* NSF* Certified Sanitize/Allergen Specifications Power Supply Connection Location Water Inlet Connection Location	PN# STACKIT4X (B) PN# CFPWD15B (W) PN# CFPWD15W PN# 137067200 PN# 137098000 Yes Right Top Rear Left Top Rear
Spin Speed/Soil Level Selections Allergen Optional Accessories Dryer Stacking Kit 15" Frigidaire Affinity* Pedestal Drawers Classic Red (R) Classic Blue (N) Classic Silver (A) Classic Black (B) Classic White (W) Mobile Home Installation Kit Drain Hose Extension Kit Certifications ENERGY STAR* NSF* Certified Sanitize/Allergen Specifications Power Supply Connection Location Water Inlet Connection Location Voltage Rating	PN# STACKIT4X (B) PN# CFPWD15B (W) PN# CFPWD15W PN# 137067200 PN# 137098000 Yes Right Top Rear Left Top Rear 120V/60Hz/15A
Spin Speed/Soil Level Selections Allergen Optional Accessories Dryer Stacking Kit 15" Frigidaire Affinity* Pedestal Drawers Classic Red (R) Classic Blue (N) Classic Silver (A) Classic Black (B) Classic White (W) Mobile Home Installation Kit Drain Hose Extension Kit Certifications ENERGY STAR* NSF* Certified Sanitize/Allergen Specifications Power Supply Connection Location Water Inlet Connection Location Voltage Rating Connected Load (kW Rating) @ 120 Volts¹	PN# STACKIT4X (B) PN# CFPWD15B (W) PN# CFPWD15W PN# 137067200 PN# 137098000 Yes Right Top Rear Left Top Rear 120V/60Hz/15A 1.4





NOTE: For planning purposes only. Always consult local and national electric and plumbing codes. Refer to Product Installation Guide for detailed installation instructions on the web at frigidaire.com.

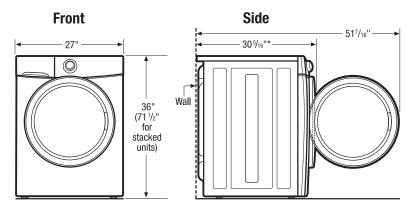


Product Dimensions	
A-Height (Single)	36"
Height (Stacked)	71-1/2"
B-Width	27"
C-Depth	30-5/16"
Depth with Door Open 90°	51-7/16"
Pedestal Dimensions	
A-Height	15-1/4"
B-Width	27"
C-Depth	26-1/4"

Accessories information available on the web at frigidaire.com

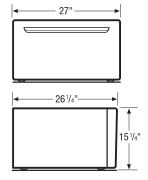
FAFW4011L B/W 3.65 Cu. Ft. D.O.E.

affinity.



120V H/C Power Water Cord inlets hose

Rear



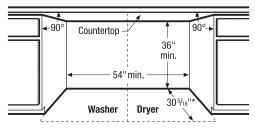
15" Drawer Pedestal Installation

Elevates washer height to 511/4". For detailed pedestal installation, refer to instructions included with pedestal or on web.

Note: Pedestal Installation requires modified utility hookup locations. For details, refer to Product Installation Guide on web.

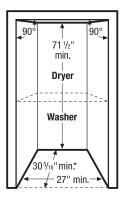
Built-In Installations

For built-in installations, NO minimum clearance required around sides or backs of units. For closet installation, allow additional 1" clearance between fronts of units and door, Location of plumbing, exhaust and utility hookups MUST be considered in built-in installations. For additional installation details, refer to Product Installation Guides on web.



Side-by-Side Units in Under-Counter Installation Can be installed with standard countertop and/or cabinetry,

* To achieve minimal installation depth dimensions, dryer MUST be vented straight back. For installation with quick-turn 90° elbow, refer to Product Installation Guide on web for approximate clearances incurred with multi-directional exhausting options in freestanding, pedestal-mounted, or stacked installation.



Stacked Units in Recessed or Closet Installation

For detailed stacked installation, refer to instructions included with Stacking Kit or on web. **Note:** Stacked installation requires modified utility hookup locations for dryer. For details, refer to Product Installation Guide on web.

Front Load Washer Specifications

- Product Shipping Weight (approx.) 222 Lbs.
- An electrical supply with grounded three-prong receptacle is required. The power supply circuit must be installed in accordance with current edition of National Electrical Code (ANSI/NFPA 70) and local codes & ordinances. (Do not use same circuit as dryer.)
- · Voltage Rating 120V/60 Hz/15 Amps
- · Amps @ 120 Volts = 8 Amps
- Equipped with 120V 3-wire power supply cord, approx. 60" long.
- Always consult local and national electric & plumbing codes.
- To maximize detergent effectiveness, ambient temperature should never be below 60° F.
- Can be installed alone, with or without optional 15" Drawer Pedestal, or stacked below matching Frigidaire® Affinity Dryer, which requires installation of optional Dryer Stacking Kit. (For installation details, refer to instructions included with optional pedestal or stacking kit or on web.)
- Can be built in with matching Frigidaire® Affinity Dryer in undercounter, recessed or closet installation. (Refer to Built-In Installations on this page for cutout dimensions. For additional installation details, refer to Product Installation Guide on web.)
- Closet installation requires vented door with 2 unobstructed louvered openings, minimum 60 sq. in. each, located 3" from top and bottom of door. Full-length 120 sq. in. opening also acceptable. Allow additional 1" clearance between fronts of units and closed door.
- Do NOT install in area exposed to dripping water or outdoor weather conditions, or where gasoline or other flammables, including automobiles, are kept or stored.

- Floor MUST be solid with 1" maximum slope. To minimize vibration or movement, reinforcement of floor may be necessary. Do NOT install on carpeted surface.
- Leveling legs supplied to level washer properly and reduce excessive noise and vibration.
- H/C water faucets MUST be installed within 42" of washer's water inlet and MUST be 3/4" to connect to 43" inlet hoses.
- Water pressure MUST be between 30 and 120 psi with NOT more than 10 psi pressure difference between hot and cold.
- Drain required with standpipe diameter of 1-1/4" min. and height of 24" min./96" max. above floor, capable of eliminating 17 gallons per minute. Attached 52" drain hose can reach 74"-high standpipe. For higher standpipe, optional Drain Hose Extension Kit available.

Note: For planning purposes only. Refer to Product Installation Guide on the web at frigidaire.com for detailed instructions.

Optional Accessories

- Dryer Stacking Kit (PN# STACKIT4X).
- 15" Classic Black Drawer Pedestal (PN# CFPWD15B).
- 15" Classic White Drawer Pedestal (PN# CFPWD15W).
- Mobile Home Installation Kit (PN# 137067200).
- Drain Hose Extension Kit (PN# 137098000).

