# **FRIGIDAIRE**

GALLERY®



# Top Mount Refrigerator

FGHT2144P F



## Signature Features



# SpaceWise®

Organization System
Our SpaceWise® Organization system
makes it easy to keep food organized and easy to find when you need it.



# SpillSafe® Shelves

Designed to keep spills contained, making cleanup a breeze.



# **Smudge-Proof Stainless Steel**

Real Stainless Steel with a protective coating reduces fingerprints and smudges so it's easy to clean.



# **Bright Lighting**

Our bright lighting makes it easy to see what's inside.

# 21 Cu. Ft. Top Mount

### **Product Dimensions**

Height (Including Hinges & Rollers) 69-3/8" Width 30" Depth (Including Door) 32"

# More Easy-To-Use Features

## **Humidity-Controlled Crisper Drawers**

Keep your fruits and vegetables fresh in our humidity-controlled crisper drawers.

#### Cool Zone™ Drawer

### Clear Dairy Door

### Attractive Stainless Steel Exterior

#### **Reversible Door**

Door can be installed to open left or right based on your needs.

ENERGY STAR®



#### Available in:

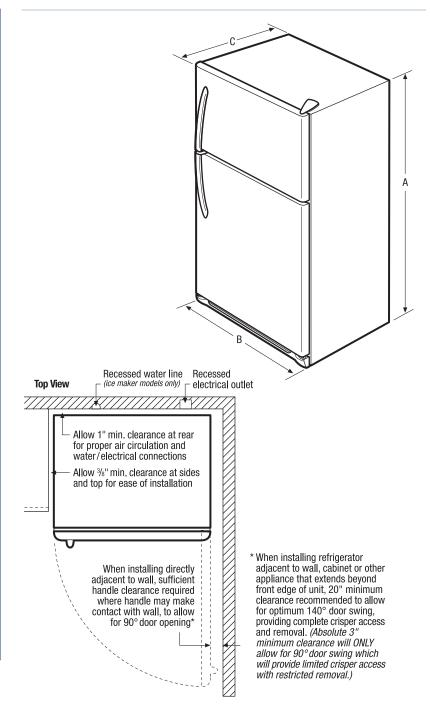


FGHT2144P F **21 Cu. Ft.** 

GALLERY.

| Features   |   |  |
|--|---|--|
| Door Design  | UltraSoft™  |  |
| Door Handle Design                                     | Stainless Steel                                     |  |
| Cabinet Finish (Textured)                              | Black   |  |
| Door Stops   | Yes   |  |
| Door Hinge Covers                                      | Black   |  |
| Door Reverse Option                                    | Yes   |  |
| Rollers - Front/Rear                                   | Adjustable/Yes                                      |  |
| Sound Package  | Quiet Pack  |  |
| Toe Grille   | Black   |  |
| Refrigerator Features                                  |   |  |
| Interior Lighting                                      | Bright  |  |
| Refrigerator Shelves                                   | 3 Fixed SpillSafe*<br>Adjustable Glass              |  |
| Cool Zone™ Drawer                                      | Clear   |  |
| Wine/Can Rack  |   |  |
| Store-More™ Crisper Drawers                            | 2 Clear   |  |
| Humidity Controls                                      | 2   |  |
| Dairy Compartment                                      | Clear Dairy Door                                    |  |
| Door Bins  | 4 Adj. Half-Width White<br>1 Fixed Full-Width White |  |
| Door Racks   |   |  |
| Non-Slip Bin Liner                                     |   |  |
| Tall Bottle Retainers                                  |   |  |
| Gallon Door Storage                                    | 4   |  |
| Freezer Features                                       |   |  |
| Door Bins  | 2 Full-Width White                                  |  |
| Door Racks   |   |  |
| Freezer Shelves  | 1 Full-Width Wire                                   |  |
| Factory Ice Maker w/ Large Ice Bin                     | Optional (PN# IM115)                                |  |
| Lighting   | Yes   |  |
| Certifications   |   |  |
| ENERGY STAR*   | Yes   |  |
| Specifications   |   |  |
| Total Capacity (Cu. Ft.)                               | 20.6  |  |
| Refrigerator Capacity (Cu. Ft.)                        | 15.3  |  |
| Freezer Capacity (Cu. Ft.)                             | 5.3   |  |
| Power Supply Connection Location                       | Right Bottom Rear                                   |  |
| Water Inlet Connection Location                        | Bottom Right  |  |
| Voltage Rating   | 120V/60Hz/15 or 20A                                 |  |
| Connected Load (kW Rating)<br>@ 120 Volts <sup>1</sup> | .72   |  |
| Amps @ 120 Volts                                       | 6.0   |  |
| Minimum Circuit Required (Amps)                        | 15  |  |
| Shipping Weight (Approx.)                              | 220 Lbs.  |  |
|  |   |  |

<sup>1</sup>For use on adequately wired 120V, dedicated circuit having 2-wire service with a separate ground wire. Appliance must be grounded for safe operation.



NOTE: For planning purposes only. Always consult local and national electric and plumbing codes. Refer to Product Installation Guide for detailed installation instructions on the web at frigidaire.com.

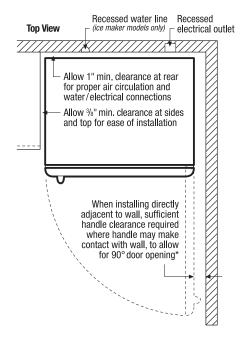


| Product Dimensions                |         |
|-----------------------------------|---------|
| A-Height (Incl. Hinges & Rollers) | 69-3/8" |
| B-Width                           | 30"     |
| C-Depth (Incl. Door)              | 32"     |
| Depth with Door Open 90°          | 60"     |

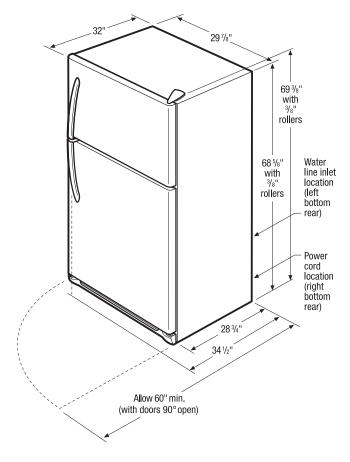
Accessories information available on the web at **frigidaire.com** 



GALLERY<sub>0</sub>



\* When installing refrigerator adjacent to wall, cabinet or other appliance that extends beyond front edge of unit, 20" minimum clearance recommended to allow for optimum 140° door swing, providing complete crisper access and removal. (Absolute 3" minimum clearance will ONLY allow for 90° door swing which will provide limited crisper access with restricted removal.)



#### **Top Mount Refrigerator Specifications**

- Product Shipping Weight (approx.) 220 Lbs.
- An electrical supply with grounded three-prong receptacle is required. The power supply circuit must be installed in accordance with current edition of National Electrical Code (NFPA 70) and local codes & ordinances.
- Voltage Rating 120V/60 Hz/15 or 20 Amps
- · Connected Load (kW Rating) @ 120 Volts = .72kW
- Amps @ 120 Volts = 6.0 Amps
- · Always consult local and national electric & plumbing codes.
- Floor should be level surface of hard material, capable of supporting fully loaded refrigerator.
- Minimum 3/8" clearance required for sides and top of refrigerator with 1" clearance at rear to allow for ease of installation, proper air circulation, and plumbing/electrical connections.
- When installing refrigerator adjacent to wall, cabinet or other appliance that extends beyond front edge of unit, 20" minimum clearance recommended to allow for optimum 140° door swing, providing complete crisper access and removal. (Absolute 3" minimum clearance will ONLY allow for 90° door swing which will provide limited crisper access with restricted removal.)

- To ensure optimum performance, do not install in areas where temperature drops below 55°F or rises above 110°F and avoid installing in direct sunlight or close proximity to range, dishwasher or other heat source.
- For proper ventilation, front grille MUST remain unobstructed.
- Recess electrical outlet when possible.
- Optional Ice Maker Kit (PN# IM115) available for installation in ice maker-ready models only.
- Water recess on rear wall recommended to prevent water line damage.
- Water Pressure Cold water line must provide between 30 and 100 pounds per square inch (psi).
- Copper tubing with 1/4" O.D. recommended for water supply line with length equal to distance from rear of unit to household water supply line plus 7 additional feet. Optional Water Supply Installation Kits available.
- · Adjustable front rollers to assist with door alignment.

Note: For planning purposes only. Refer to Product Installation Guide on the web at frigidaire.com for detailed instructions.

# **Optional Accessories**

• Ice Maker Kit - (PN# IM115)



Use these dimensions and clearance instructions for planning purposes only. For detailed installation instructions, refer to installation guide, packed with product, or on the web at frigidaire.com.

