AZ29E15DAC

GE Zoneline® Deluxe Series Cooling and Electric Heat Unit

Dimensions and Installation Information (in inches) Electrical Wiring

All wiring, including installation of receptacle, must be made in accordance with local electrical codes and regulations.

Note: Aluminum wiring may pose special problems – consult a aualified electrician.

Grille Options

Stamped Aluminum Grille - RAG60

Exterior Architectural Louvers Durable Polycarbonate:

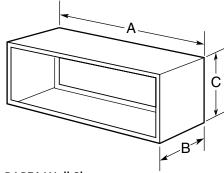
RAG61 (Beige) RAG63 (Bittersweet)

RAG62 (Maple) RAG67 (Extruded Aluminum)

Retrofit Kits:

RAK901L – Wall Case Insulation for use with heat pumps. RAK40 – Deflector Kit to adapt chassis for use with existing exterior architectural louvered grilles.

Wall Case Dimensions



RAB71 Wall Sleeve

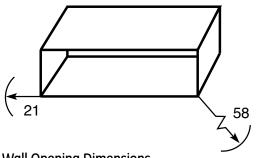
Heavy-gauge galvanized steel, with insulation. A -42" B -13-3/4" C -16"

RAB77 Wall Sleeve

Molded SMC fiberglass-reinforced polyester compound.

A - 42-1/8", B- 13-7/8", C - 16-1/4

Maximum Cord Extension (in inches)



Wall Opening Dimensions

Add 1 /4" to A and C dimensions for all cut-out size. RAB71 16-1/4" Min. H x 42-1/4" Min. W RAB71 available in 16", 24", 28" and 31" depths RAB77 16-1/2" Min. H x 42-3/8" Min. W

Ducted Applications

2900 and 3900 series can be used with ductwork to heat or cool more than one room. RAK6052 Duct Adaptor is applied to top of case over air discharge/RAK601 Duct Extension is applied to right or left of adaptor. Locally fabricated ductwork may be added to extend to maximum recommended distance of 15 feet.

Electrical Connection

230/208 volt units may be plugged into a receptacle. 265 volt units are provided with a junction box and require direct connection. (NEC Requires 265V Direct Connection) See Architects and Engineers Design Data Manual for electrical connection information including use of sub-base for direct connected units. Installation must comply with local electrical codes and regulations.

Power Connection kits required on all Zoneline chassis.

For answers to your Monogram,® GE Profile™ or GE® appliance questions, visit our website at ge.com or call GE Answer Center® service, 800 626 2000

230/208 Volt Line Cord Connected Units						
Line Cord Kit	Electric Heat (Btuh)	Electric Heater Watts	Electric Heat Amps	Min. Circuit Protection (Amps)		
RAK3153	8,600/7,100	2,550/2,090	11.6/10.6	15		
RAK3203	11,700/9,600	3,450/2,820	15.5/14.1	20		
RAK3303	17,000/13,900	5,000/4,090	22.3/20.3	30		

230/208 Volt Sub-Base Connected Units						
Sub-Base	Electric Heat (Btuh)	Electric Heater Watts	Electric Heat Amps	Min. Circuit Protection (Amps)		
RAK204D15P	8,600/7,100	2,550/2,090	11.6/10.6	15		
RAK204D20P	11,700/9,600	3,450/2,820	15.5/14.1	20		
RAK204D30P	17,000/13,900	5,000/4,090	22.3/20.3	30		




AZ29E15DAC

GE Zoneline® Deluxe Series Cooling and Electric Heat Unit

Features and Benefits

- 14,600/14,300 BTUH (Cooling)
- 10.2/10.2 E.E.R.
- Electronic Touch Controls with LED Display
- 4.6 Dehumidification (pts/hr)
- 310/280 CFM Indoor Fan (High/Low)
- 75/45 Vent CFM
- Electronic 7-Step Temperature Limiting To Prevent Overcooling or Overheating of Room
- Heat Sentinel
- 29 Sound Transmission Class (STC)
- Corrosion Treated
- Warm Grey Beige



For answers to your Monogram,® GE Profile™ or GE® appliance questions, visit our website at ge.com or call GE Answer Center® service, 800,626,2000.

