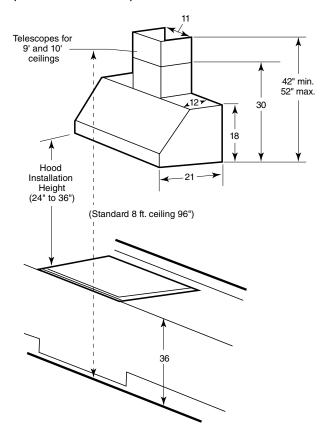
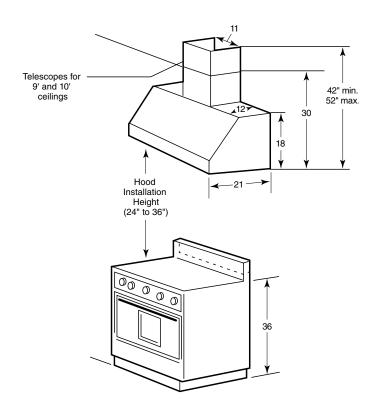
JV936D – GE Profile™ Series 30" Designer Hood

Installed above a cooktop (shown with optional chimney kit) (Dimensions in inches)



Note: Typical overhead cabinets are 12" deep. For cabinets of greater depth, place spacer of non-combustible material behind hood.

Installed above a range (shown with optional chimney kit)
(Dimensions in inches)



Installation Information:

Before installing, consult Use & Care/installation instructions packed with product for current dimensional data.

Optional Kits for 30" Designer hoods

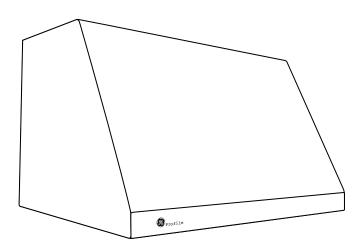
JXCHSS—Stainless Chimney Kit

Amp Rating	
120V	3.9





JV936D – GE Profile™ Series 30" Designer Hood



Features and Benefits

- 30" Cooktop
- 590 CFM Rating
- 4-Speed Fan Control
- Dual Halogen Lighting (Off/High/Night)
- Dishwasher Safe Filter Cleaning
- Hidden Controls
- 7 Sones Rating
- 7" Round Duct Size (Vertical Only)
- Model JV936DSS Stainless steel