### JT5000SF

# GE® 30" Built-In Single Convection Wall Oven

#### Dimensions and Installation Information (in inches)

Most 30" Wall Cabinets can be used with this unit.

Note: These ovens are not approved for stackable installations. Cabinets installed adjacent to wall ovens must have an adhesion spec of at least a 194°F temperature rating.

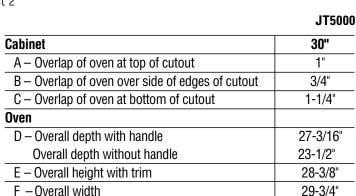
Door handle protrudes 3" from door face. Cabinets and drawers on adjacent 45° and 90° walls should be placed to avoid interference with the handle.

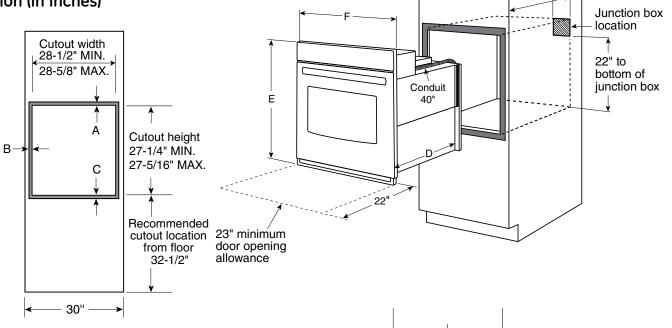
Electric wall ovens are not approved for installation with a plug and receptacle. They must be hard wired in accordance with installation instructions.

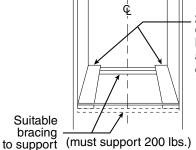
**Installation Information:** Before installing, consult installation instructions packed with product for current dimensional data.

Side-by-side installations rerquire at least 2" between cutouts.

| KW Rating    |         |
|--------------|---------|
| 240V         | 4.2     |
| 208V         | 3.2     |
| Breaker Size |         |
| 240V         | 20 Amps |
| 208V         | 20 Amps |







2 x 4 or equivalent runners level with bottom of cutout and flush with sides of cutout or solid bottom floor.

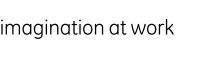
9-1/2" MAX.

Cutout depth 23-1/2" MIN









For answers to your Monogram® or GE appliance questions, visit our website at geappliances.com or call GE Answer Center® service, 800.626.2000.

## JT5000SF

# GE® 30" Built-In Single Convection Wall Oven

#### Optional Undercounter Dimensions and Installation Information

Dimension and installation information are shown in inches.

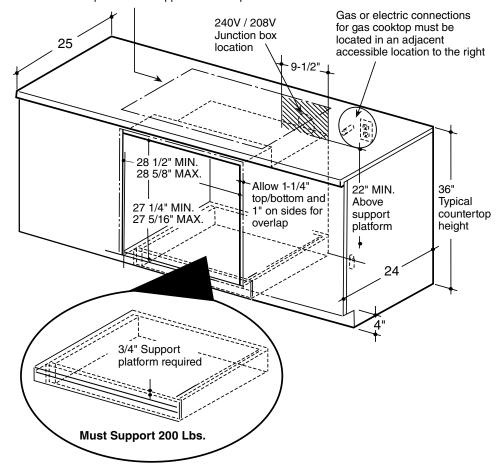
**Note:** 36" ribbon cooktop are approved for use over GE 30" single wall ovens and warming drawers. 30" ribbon cooktops are approved for use over 30" and GE 27" single wall ovens and warming drawers. Refer to cooktop and wall oven installation information packed with products for current dimensional data.

**Note:** Door handle protrudes 3" from door face. Cabinets and drawers on adjacent 45° and 90° walls should be placed to avoid interference with the handle.

**Installation information:** Before installing, consult installation instructions packed with products for current dimensional data and for alternate installation options.

Electric wall ovens are not approved for installation with a plug and receptacle. They must be hard wired in accordance with installation instructions.

Gas or electric cooktops may be installed over this oven. See cooktop installation instructions for cutout size. See label on top of oven for approved cooktop models.







For answers to your Monogram® or GE appliance questions, visit our website at geappliances.com or call GE Answer Center® service, 800.626.2000.





#### JT5000SF

# GE® 30" Built-In Single Convection Wall Oven

#### **Features and Benefits**

- True European Convection Achieve delicious results from a third heating element and fan combination
- Self-Clean with Steam Clean Option Clean your oven the way you want
- Self-Clean Heavy-Duty Oven Racks Conveniently clean your oven and racks together
- Glass Touch Controls Set temperatures quickly and clean with little effort
- Halogen Interior Oven Lighting Easily see how your food is baking
- Ten-Pass Bake Element Even baking is assured with heat that covers more surface area
- Eight-Pass Broil Element Get full broil coverage and even browning from edge to edge
- 5.0 cu. ft. Oven Capacity Cook more dishes at once
- Black Gloss Oven Interior Enjoy a clean and sleek appearance
- Hidden Bake Make cleanup easy by eliminating hard-to-reach areas
- Model JT5000SFSS Stainless steel



