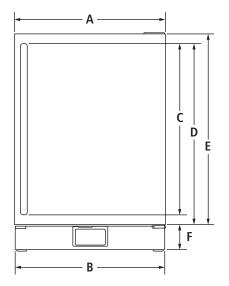
# JENN-AIR® DETAILED PLANNING DIMENSIONS

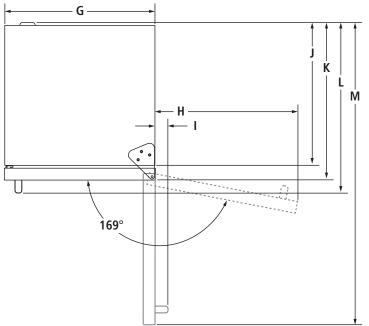
# UNDER COUNTER REFRIGERATORS JUR248RYE, JUR248LYE – 23<sup>3</sup>/4" x 34<sup>3</sup>/8" x 27<sup>1</sup>/4" JUR248RWE, JUR248LWE – 23<sup>3</sup>/4" x 34<sup>3</sup>/8" x 26<sup>3</sup>/4"

### PRODUCT DIMENSIONS



FRONT VIEW

MOE	JUR24 JUR24 JUR24 MODEL # JUR24		48LYE 8RWE
		in	cm
Α	Width of door	23¾	60.4
В	Width of grille	231/2	59.8
С	Height of handle Pro-Style® Stainless	221/2	57.1
	Euro-Style Stainless	271/4	69.2
D	Height to top of handle Pro-Style® Stainless	261/4	66.8
	Euro-Style Stainless	281/2	72.6
Е	Height of door	301/8	76.5
F	Height of grille	33⁄4	9.4
G	Width of recessed refrigerator	235/8	60.0
н	Width from side of refrigerator to door fully open 169°	221/2	57.0
I	Width from side of refrigerator to handle – door open 90° Pro-Style® Stainless	25⁄8	6.8
	Euro-Style Stainless	21/8	5.4
J	Depth without door	223/8	56.7
К	Depth with door	243⁄4	62.8
L	Depth with handle Pro-Style® Stainless	271/4	69.2
	Euro-Style Stainless	263/4	68.0
М	Depth with door open 90°	471/2	120.7





# JENN-AIR® DETAILED PLANNING DIMENSIONS

### UNDER COUNTER REFRIGERATORS JUR248RYE, JUR248LYE – 23<sup>3</sup>/4" x 34<sup>3</sup>/8" x 27<sup>1</sup>/4" JUR248RWE, JUR248LWE – 23<sup>3</sup>/4" x 34<sup>3</sup>/8" x 26<sup>3</sup>/4"

#### DIMENSIONS AS INSTALLED MODEL # F G - H -**A**\* Height to top of door (min.) - 1 Height to top of handle (min.) Pro-Style<sup>®</sup> Stainless **B**\* N Euro-Style Stainless Wall C\* Height to top of grille (min.) Å\* Height of recessed D\* **B**\* refrigerator (min.) Ď\* E\* Height to top of hinge (min.) **E**\* Depth with door F open 90° (min.) Depth with handle (min.) Pro-Style<sup>®</sup> Stainless G **Euro-Style Stainless C**\* н Depth with door (min.) -Floor L Depth without door (min.) SIDE VIEW

\*Add  $5\!/\!\mathrm{s}^{\mathrm{v}}$  (1.6 cm) to the height dimension when leveling legs are fully extended.

Depth of grille (min.)

J

JUR248RYE JUR248LYE

JUR248RWE

JUR248LWE

cm

86.9

77.2

83.0

10.1

86.8

87.4

120.7

69.2

68.0

62.8

56.7

55.7

in

341/4

303/8

325%

4

341/8

343/8

47<sup>1</sup>/<sub>2</sub>

271/4

263/4

243/4

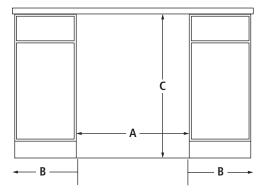
223/8

21 %

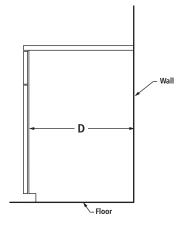
# JENN-AIR® DETAILED PLANNING DIMENSIONS

# UNDER COUNTER REFRIGERATORS JUR248RYE, JUR248LYE – 23<sup>3</sup>/4" x 34<sup>3</sup>/8" x 27<sup>1</sup>/4" JUR248RWE, JUR248LWE – 23<sup>3</sup>/4" x 34<sup>3</sup>/8" x 26<sup>3</sup>/4"

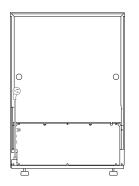
### OPENING/CLEARANCE DIMENSIONS



#### FRONT VIEW



#### SIDE VIEW



BACK VIEW

MODEL #		JUR248RYE JUR248LYE JUR248RWE JUR248LWE	
		in	cm
Α	Width (min.)	24	61.0
	Minimum width from hinged side of refrigerator to fixed wall – door open 90°	<b>2</b> <sup>1</sup> / <sub>2</sub>	6.4
В	Minimum width from hinged side of refrigerator to fixed wall – door fully open 169°	<b>22</b> <sup>1</sup> / <sub>2</sub>	57.0
С	Height (min.)	343/8	87.3
D	Depth (min.)	24	61.0

#### VENTILATION REQUIREMENTS

For proper ventilation, allow 1/4" (0.6 cm) space on the top and each side.

#### ELECTRICAL REQUIREMENTS

115 volt, 60 Hz, AC only, 15- or 20-amp fused, grounded circuit is required. A dedicated circuit is recommended. Use an outlet that cannot be turned off by a switch. Minimum length of the power cord is 63" (160.0 cm). Do not use an extension cord.

