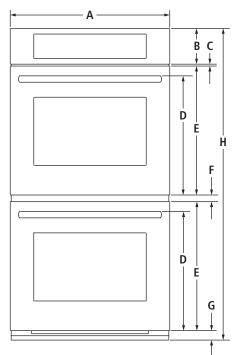
# JENN-AIR® DETAILED PLANNING DIMENSIONS

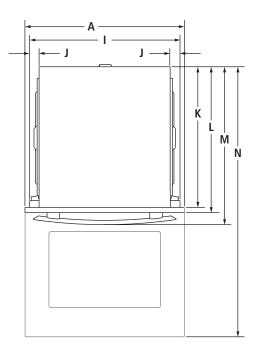
## 27" DOUBLE WALL OVENS JJW2827W, JJW2727W, JJW2527W – 26<sup>3</sup>/4" x 52<sup>1</sup>/4" x 26<sup>3</sup>/4"

## PRODUCT DIMENSIONS



JJW2827W JJW2727W MODEL # JJW2527W in cm Overall width Euro-Style Stainless 263/4 67.9 Α 67.6 Floating Glass 265/8 В Height of control panel 6 15.2 С Space between control panel and door 3/8 0.9 Height to top of handle D 50.7 20 Е Height of door 215% 54.9 F Space between doors 11/8 2.9 Height of trim G 1<sup>1</sup>/2 4.0 н Overall height 521/4 132.8 ι. Width of recessed oven 251/4 64.1 Width of conduit channel J 1 5⁄8 4.1 Κ Depth of recessed oven 231/8 60.5 Depth with doors 24¾ L 62.8 Depth with handles Μ 263/4 68.0 Ν Depth with door fully open 453/8 115.2

#### FRONT VIEW



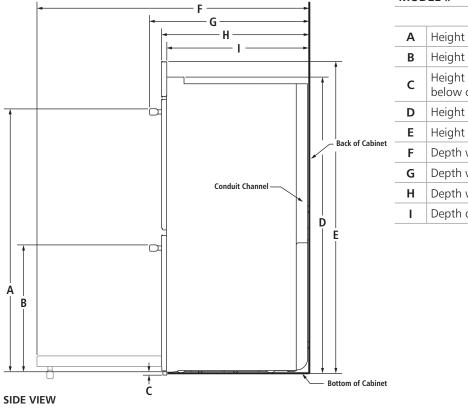
#### TOP VIEW



# 27" DOUBLE WALL OVENS

JJW2827W, JJW2727W, JJW2527W - 26<sup>3</sup>/4" x 52<sup>1</sup>/4" x 26<sup>3</sup>/4"

## DIMENSIONS AS INSTALLED

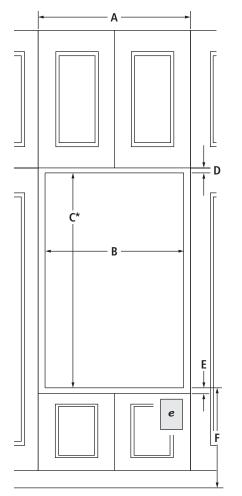



MODEL #		JJW2827W JJW2727W JJW2527W	
		in	cm
Α	Height to top of upper handle	441/4	112.2
В	Height to top of lower handle	213⁄8	54.4
С	Height of trim extending below cutout	1/4	0.6
D	Height of recessed oven	49 <sup>1</sup> / <sub>2</sub>	125.8
Е	Height to top of control panel	52 <sup>1</sup> /8	132.5
F	Depth with door fully open	45%	115.2
G	Depth with handles	26¾	68.0
Н	Depth with doors	24¾	62.8
I	Depth of recessed oven	237/8	60.5



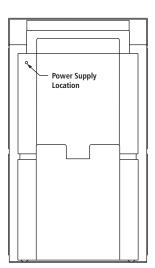
## 27" DOUBLE WALL OVENS JJW2827W, JJW2727W, JJW2527W – 26<sup>3</sup>/4" x 52<sup>1</sup>/4" x 26<sup>3</sup>/4"

## OPENING/CLEARANCE DIMENSIONS





FRONT	VIEW



**BACK VIEW** 

SIDE VIEW

MODEL #		JJW2827W JJW2727W JJW2527W		
		in	cm	
Α	Width of cabinet (min.)	27	68.6	
В	Width of cutout	25½	64.8	
<b>C</b> *	Height of cutout (recommended)	49¾	126.4	
D	Top of cutout to bottom of upper cabinet door (min.)	2 <sup>3</sup> /4	7.0	
Е	Bottom of cutout to top of lower cabinet door (min.)	1 <sup>1</sup> /2	3.8	
F	Bottom of cutout to floor	45⁄8- 143⁄4	11.7- 37.5	
G	Depth of cutout (min.)	24	61.0	
е	Recommended junction box location			
*Will fit cutout height from 49¾" (126.4 cm) to 5115/16" (131.9 cm).				

#### **ELECTRICAL REQUIREMENTS**

240 volt, 40-amp fused, grounded circuit is required. A dedicated circuit is recommended.

The length of conduit provided is for serviceability. Do not cut the conduit. The junction box should be located 3" (7.6 cm) maximum below the support surface. Drill a 11/4" (3.4 cm) minimum diameter hole in the right rear corner of the support surface for access to the junction box.

If the junction box is on the rear wall behind the oven, it must be recessed and located in any corner of the cabinet.

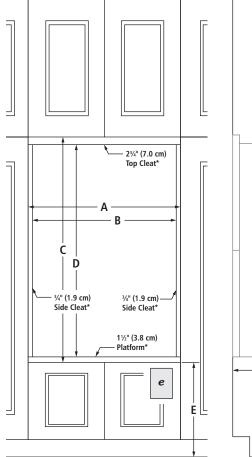



# JENN-AIR® DETAILED PLANNING DIMENSIONS

# 27" DOUBLE WALL OVENS - FLUSH INSTALLATION

JJW2827W, JJW2727W, JJW2527W – 26¾" x 52¼" x 24¾" (depth without handles)

## OPENING/CLEARANCE DIMENSIONS

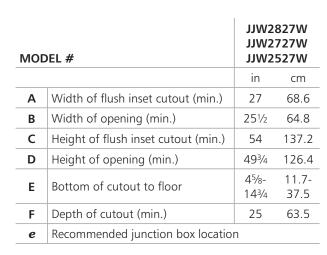




FRONT VIEW



Power Supply Location



#### **ELECTRICAL REQUIREMENTS**

240 volt, 40-amp fused, grounded circuit is required. A dedicated circuit is recommended.

The length of conduit provided is for serviceability. Do not cut the conduit. The junction box should be located 3" (7.6 cm) maximum below the support surface. Drill a 114" (3.4 cm) minimum diameter hole in the right rear corner of the support surface for access to the junction box.

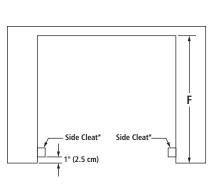
If the junction box is on the rear wall behind the oven, it must be recessed and located in any corner of the cabinet.

#### FLUSH INSTALLATION REQUIREMENTS

A 25" (63.5 cm) minimum cutout depth is required.

These dimensions will result in a  $\frac{3}{8}$ " (1.0 cm) reveal on the top, a  $\frac{1}{8}$ " (0.3 cm) reveal on the sides and a  $\frac{1}{8}$ " (3.5 cm) reveal on the bottom of the wall oven.

The front face of the cleats and platform will be visible and should be treated as a finished surface.



TOP VIEW

BACK VIEW

\*Cleats and platform must be recessed 1" (2.5 cm) from the front of the cabinet.



Product dimension, cutout and installation specifications are provided for planning purposes only. Before installing any product, be sure to verify cutout dimensions and electrical/gas connections as actual product dimensions may vary.