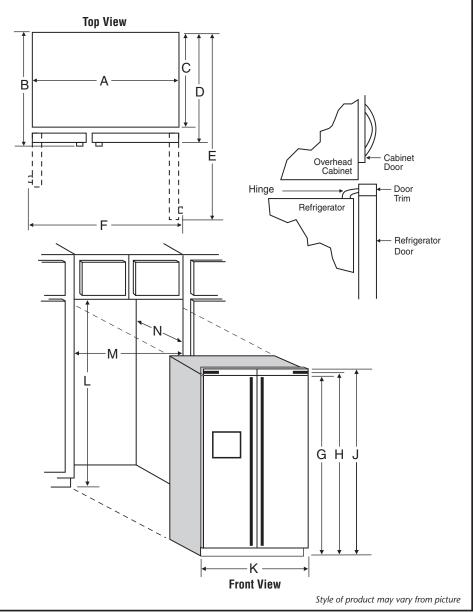


SIDE BY SIDE CABINET DEPTH REFRIGERATOR



PRODUCT DIMENSIONS

	INCHES	CENTIMETERS
Α	35 5/8	90.5
B¹	28 7/8	73.3
С	24	61.0
D ²	27 3/8	69.5
E ³	45 7/8	116.5
F⁴	39 7/8	101.3
G⁵	68 1/2	174.0
H ⁶	70	177.8
J^7	70 1/8	178.1
K ⁹	36 1/8	91.8
L	69	175.3
М	36	91.4
N	24	61.0

MODEL SKUs

JCB2282KTW JCB2282KTB

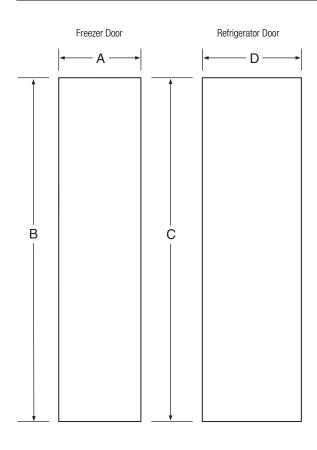
NOTES:

- 1. Depth with doors closed, including handle.
- 2. Depth with doors closed, excluding handle.
- 3. Depth with doors open at 90 degrees.
- 4. Width with doors open at 90 degrees, including handles.
- 5. Height to top of refrigerator.
- 6. Height to top of refrigerator including door hinge.
- 7. Height to top of refrigerator door trim (if needed for trim models).
- 8. When installing refrigerator in or near a corner, allow enough room for door to open without interfering with cabinet drawers or hardware.
- 9. Width closed including door and trim.
- 10. Additional cut-out space may be required for European-style full door cabinets.

Electrical requirements: Adequately wired individual 120V A/C, 60Hz approved electrical circuit. Use required fuse (15 amp) or comparable circuit breaker.



REFRIGERATOR PANELS

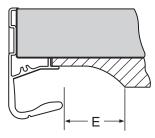


PRODUCT DIMENSIONS

	INCHES	CENTIMETERS
Α	13 ¹⁵ /16	35.4
В	66 ³ /4	169.5
С	66 ³ /4	169.5
D	18 ¹⁵ /16	48.1
E¹	2 1/2	6.35

MODEL SKUs

Handle Clearance for Raised Panel



Style of product may vary from picture

NOTES:

- 1. Allow a minimum of 2 1/2".
- 2. Due to manufacturing and material tolerances it is recomended that you premeasure all dimensions before cutting materials.