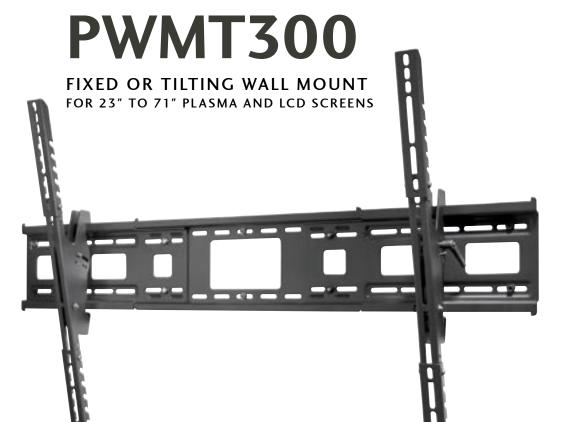

peerless





- Easily expandable adapter brackets and wall plate
- Adjustable tilt of +15%-5° for viewing flexibility
- Intuitive design for easy installation
- Security and standard screws included
- Portrait and landscape capability with mounting hole patterns up to 41"W and 26.37"H
- For mounting to wood studs, solid concrete, or cinder block only

*Not for use with 32LX and 32LP series LCD TVs.



1-plate configuration for screens 23"-37"



2-plate configuration for screens 32"-50"



3-plate configuration for screens 50"-71"



Keeps screen safe.

Safety tabs prevent screens from sliding off wall plate.

Set it and forget it.

Ergonomic tension handle makes it easy to lock in any angle without requiring the use of any tools.

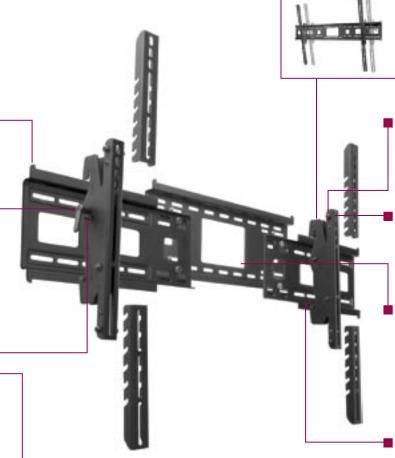
Perfect alignment made quick and easy.

Locks from +15/-5° increments. Makes it easy to set multiple screens at specified angles with confidence and without guesswork. Tamper resistant, once positive locking screw is locked in place.



Get the best view every time.

One-touch continuous tilt of $+15/-5^{\circ}$ makes it easy to adjust the screen for the best view.



Note: Not for use with 32LP or 32LX series PPV sets

Saves you installation time.

Let's you center a screen even if the studs aren't centered. Continuous rail design allows adapter brackets to be adjusted across the entire wall plate.

Just loosen the screws and extend adapter brackets. No hardware to remove, no fussing with loose screws.

Room to reach behind the screen.

-5° tilt gives you up to 4 inches of room, making it easy to plug in cords.

Gives you more flexibility in placement.

Generous port size gives you greater leeway in establishing placement over outlet. Large enough to handle almost any cord arrangement, even over a four-way gang box.

No need to keep track of keys or combinations.

Quick-to-install security and standard screws are included. Perfect for commercial or residential installations.

Dimensions	19.3-42.3" × 13.7-27.3" × 3.2"
	(48.9-107.4 × 34.9-69.3 × 8.1 cm)
Load Capacity	250 lbs. (113.4 kg)
Product Weight	15 lbs. (6.8 kg)
Finish	Scratch resistant fused epoxy
Color	Black
Package Contents	3-piece wall plate, expandable brackets,
	wood stud & concrete mounting hardware,
	screen attachment fasteners
Units in Package	1
Package Size (L \times W \times H)	20.5" × 9.3" × 5"
	$(52.1 \times 23.5 \times 12.7 \text{ cm})$
Package Ship Weight	18.7 lbs. (8.5 kg)
Package UPC Code	044642702533



Peerless Industries, Inc. 3215 W. North Avenue, Melrose Park, IL 60160 (800) 865-2112 (708) 865-8870 Fax: (708) 865-2941 www.peerlessmounts.com

©2007 Peerless Industries, Inc. All rights reserved.

Peerless is a registered trademark of Peerless Industries, Inc.

