# DVG45M5500Z

# Samsung Front-Load Gas Dryer

7.5 cu. ft. Capacity DOE



#### **Signature Features**

#### 2017 ENERGY STAR® Certified

• Meets the strict 2017 energy efficiency specifications and standards.

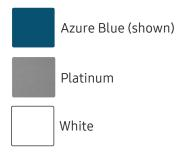
#### Multi-Steam Technology

• Steam away wrinkles, odors, bacteria and static.

#### Vent Sensor

• Detects duct blockages and reminds you to clean your vent.

## **Available Colors**





Multi-Steam Technology



Sensor Dry

## Features

- 2017 ENERGY STAR<sup>®</sup> Certified
- Multi-Steam Technology
- Vent Sensor
- Sensor Dry
- Smart Care
- 10 Preset Dry Cycles
- 12 Options
- 4 Temperature Settings
- Interior Drum Light
- 7.5 cu. ft. Capacity
- LED Display: Ice Blue
- Reversible See-Through Door
- Wrinkle Prevent Option
- 3-Way Venting
- Powder Coat Interior

## Convenience

- Child Lock
- My Cycle Option
- Filter Check Indicator

# SAMSUNG

# DVG45M5500Z

# SAMSUNG

Samsung Front-Load Gas Dryer

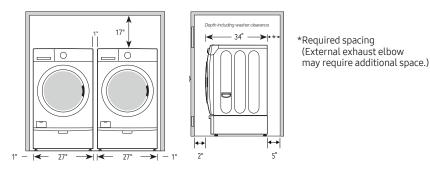
7.5 cu. ft. Capacity DOE

# Installation Specifications

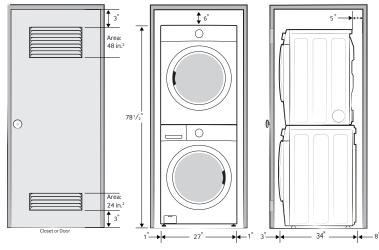
If the washer and dryer are installed together or the dryer alone, the closet front must have two unobstructed air openings for a combined minimum total area of 72-inch<sup>2</sup> (see stacked build below). Your washer alone does not require a specific air opening.

#### 1. Alcove or closet installation

Minimum Clearance for Closet and Alcove Installations:

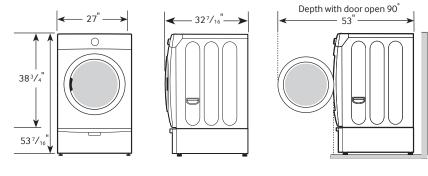


#### 2. With stacked washer and dryer



## Dimensions

Required Dimensions for Installation with Pedestal:



#### 3-Way Venting

#### 10 Preset Dry Cycles:

Refresh, Wrinkle Away, Normal, Heavy Duty, Permanent Press, Bedding, Delicates, Sanitize, Time Dry, Quick Dry

#### 12 Options:

Mixed Load Bell, Wrinkle Prevent, Anti-Static, Small Load Care, My Cycle, Adjust Time (Up), Adjust Time (Down), Eco Dry, Sound, Child Lock, Smart Care, Drum Light

#### 4 Temperature Settings:

High, Medium, Low, Extra Low

#### 4 Dry Levels:

Very Dry, More Dry, Normal Dry, Damp Dry

#### Warranty

One (1) Year Parts and Labor

#### Product Dimensions & Weight (WxHxD)

Dimensions: 27" x 38<sup>3</sup>/<sub>4</sub>" x 32<sup>7</sup>/<sub>16</sub>" Weight: 121 lbs

#### Shipping Dimensions & Weight (WxHxD)

Dimensions: 29<sup>3</sup>/<sub>8</sub>" x 42<sup>3</sup>/<sub>8</sub>" x 33<sup>1</sup>/<sub>2</sub>" Weight: 130 lbs

Gas	Model #	UPC Code
Azure Blue	DVG45M5500Z	887276202341
Platinum	DVG45M5500P	887276197166
White	DVG45M5500W	887276197173
Electric		
Azure Blue	DVE45M5500Z	887276202464
Platinum	DVE45M5500P	887276197135
White	DVE45M5500W	887276197159

#### **Matching Washer**

Azure Blue	WF45M5500AZ	887276201634
Azure Diue	WI 4JMJJUUAZ	007270201054
Platinum	WF45M5500AP	887276195353
White	WF45M5500AW	887276195360

Actual color may vary. Design, specifications, and color availability are subject to change without notice. Non-metric weights and measurements are approximate. ©2018 Samsung Electronics America, Inc. 85 Challenger Road, Ridgefield Park, NJ 07660. Tel: 800-SAMSUNG. samsung.com. Samsung is a registered trademark of Samsung Electronics Co. Ltd.