## PCG364GD **36-INCH GAS RANGETOP WITH GRIDDLE PROFESSIONAL SERIES, PORCELAIN COOKTOP SURFACE**





#### **FEATURES & BENEFITS**

- ★ Patented Pedestal Star® Burner with QuickClean Base® designed for easy surface cleaning and superior heat spread for any size pan
- ★ Precision simmering capabilities as low as 100°F (375 BTU) with 2 ExtraLow® Simmer burners
  - 18,000 BTU (NG) Star® Burners
  - Superior griddle results-6 pass, 1,630 Watt electric griddle
  - Non-stick, rust-proof cast-aluminum griddle and grill with fusion coated surface, removable for easy cleanup

#### **ACCESSORIES (OPTIONAL)**



PA12GRILLN Pro Grill



PAGRIDDLEN 12" Pro Griddle



PA12CVRJ 12" Griddle / Pro Grill Cover



PA12CHPBLK 12" Cutting Board



**PWOKRINGHC** Wok Ring



PA36GLBC 12" Low Backguard



PAKNOBLUNH Blue Knob Kit

PALPKITHN LP Conversion Kit

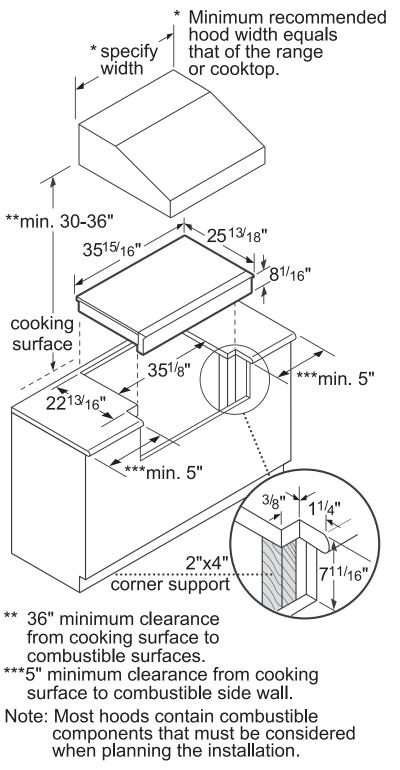
GENERAL PROPERTIES	
Controls	Metal Knobs
Sealed Burners	Yes
Grate Material	Cast Iron
BURNER PERFORMANCE	
Total Number of Cooktop Burners	4
Total BTU Load (NG / LP)	72,000
Power of Front Left Burner (NG / LP)	18,000
Power of Back Left Burner (NG / LP)	18,000
Power of Back Center Burner (NG / LP)	N/A
Power of Front Center Burner (NG / LP)	N/A
Power of Center 12" Electric Griddle (W)	1,630 W
Power of Center 12" Electric Grill (W)	N/A
Power of Back Right Burner (NG / LP)	18,000
Power of Front Right Burner (NG / LP)	18,000
TECHNICAL DETAILS	
Circuit Breaker (A)	15 A
Volts (V)	120 V
Frequency (Hz)	60 Hz
Plug Туре	120V-3 Prong
Power Cord Length (in)	72"
Energy Source	Gas
Gas Туре	Natural Gas 15 mbar (USA)
Alternative Gas Type	LP 27, 5 mbar (USA)
Convertible To LP (Kit Required)	Yes
DIMENSIONS & WEIGHT	
Overall Appliance Dimensions (H*xWxD) (in)	10
Required Cutout Size (HxWxD) (in)	7 11/ <sub>16</sub> " x 35 1/8" x 22 13/ <sub>16</sub> "
Minimum Distance From Rear Wall (in)	12" min to Combustible Surface with Flush Island Trim
Net Weight (lbs)	155 lbs
ACCESSORIES (INCLUDED)	
1 x Island Trim	

### WARRANTY

Limited Warranty, Entire Appliance, Parts and Labor	2 Year
*Height Includes Gas Connection	



### **36-INCH RANGETOP AND CUTOUT DIMENSIONS**

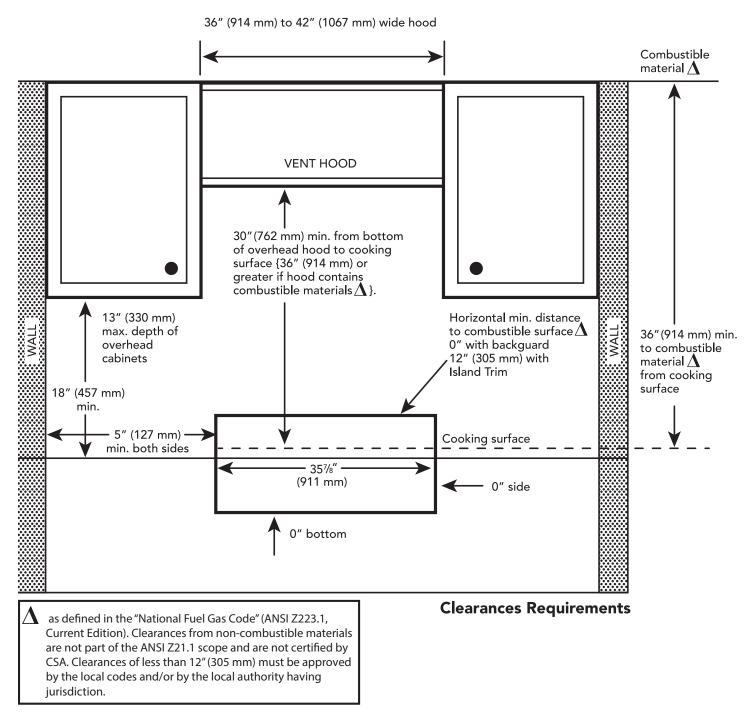


measurements in inches

## PCG364GD 36-INCH GAS RANGETOP WITH GRIDDLE PROFESSIONAL SERIES, PORCELAIN COOKTOP SURFACE



### **36-INCH RANGETOP CLEARANCE REQUIREMENTS**



**NOTE:** A 36-inch minimum clearance is required between the top of the cooking surface and the bottom of an unprotected cabinet. A 30-inch clearance can be used when the bottom of the wood or metal cabinet is protected by not less than 1/4 inch of a flame retardant material covered with not less than No. 28 MSG sheet steel, 0.015 inch (0.4 mm) thick stainless steel, 0.024 inch (0.6 mm) aluminum, or 0.020 inch (0.5 mm) thick copper.

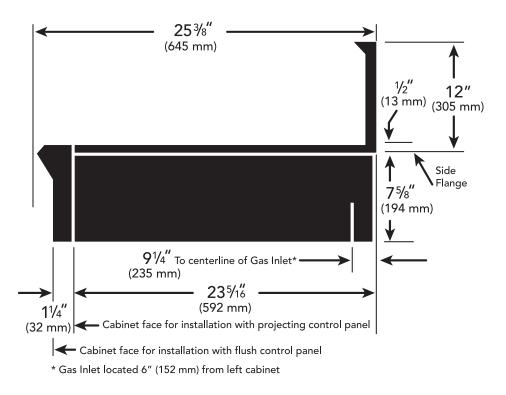
# PCG364GD 36-INCH GAS RANGETOP WITH GRIDDLE PROFESSIONAL SERIES, PORCELAIN COOKTOP SURFACE



#### **ELECTRICAL AND GAS LOCATIONS**

The gas and electrical supply must be located in an area that is accessible without requiring removal of the rangetop. The appliance electrical power cord and gas pipe connection are located on the left rear underside of the rangetop.

The junction box must be located within 3 feet (~900 mm) of the rangetop connection.



#### **NATURAL GAS REQUIREMENTS:**

Inlet Connection: 1/2" NPT (min. 3/4" dia. flex line) Supply Pressure: 6" min. to 14" max. water column (14.9 mb to 34.9 mb) Manifold Pressure: 5" water column (12.5 mb)

#### **PROPANE GAS REQUIREMENTS:**

Inlet Connection: 1/2" NPT (min. 3/4" dia. flex line) Supply Pressure: 11" min. to 14" max. water column (27.4 mb to 34.9 mb) Manifold Pressure: 10" water column (24.9 mb)

These warranties give you specific legal rights and you may have other rights that vary from state to state. Full warranty and limited warranty from date of installation. For complete warranty details, refer to your Use & Care manual, or ask your dealer.

Specifications are for planning purposes only. Refer to installation instructions and consult your countertop supplier prior to making counter opening. Consult with a heating and ventilation engineer for your specific ventilation requirements. For the most detailed information, refer to installation instructions accompanying product or write to Thermador indicating the model number. Specifications are correct at time of printing. Thermador reserves the right to change product specifications or design without notice. Some models are certified for use in Canada. Thermador is not responsible for products that are transported from the U.S. for use in Canada.

1 800 735 4328 | USA THERMADOR.COM | CANADA THERMADOR.CA | ©2015 BSH HOME APPLIANCES CORPORATION. ALL RIGHTS RESERVED.