



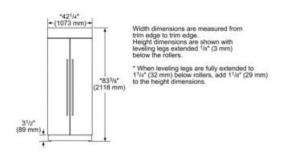
## Design

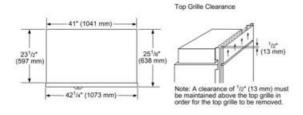
- Timeless built-in stainless steel refrigerator
- Professional Handle Design

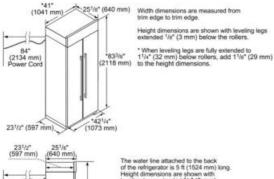
## **Performance**

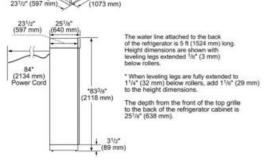
- Electronic controls for precise temperature management
- FlexTemp® Drawer optimized for fish, meat and produce
- Crisper Drawers
- Gallon door bins
- Frameless glass shelves
- Height adjustable glass shelves
- All metal freezer baskets
- Filtered ice-maker
- SuperCool Chills food quickly
- Sabbath mode
- Door open alarm
- NO FEATURE Cu. Ft.











	<b>-</b>
Frequency (Hz)	60
Approval certificates	CSA, UL
Energy consumption (kWh/yr)	561.01
Net weight (lbs)	541
Gross weight (lbs)	600
Refrigerator gross capacity (cu.ft.)	16
Freezer gross capacity (cu.ft.)	9
Number of door bins - freezer	6
Number of shelves - freezer	3
Water filter replacement indicator	Yes
Reversible door hinge	No