T24UW800LP / T24UW800RP UNDER-COUNTER WINE RESERVE WITH GLASS DOOR

Thermador.

CUSTOM PANEL-READY







Also Available:

T24UW820LS - Left Hand Door Swing with Professional Series Handle

T24UW820RS - Right Hand Door Swing with Professional Series Handle

T24UW810LS - Left Hand Door Swing with Masterpiece® Series Handle

T24UW810RS - Right Hand Door Swing with Masterpiece® Series Handle

FEATURES & BENEFITS

- Dual zone wine storage with adjustable temperature zones
- Full-extension wine racks
- UV resistant tempered glass door
- $SoftClose^{\scriptsize{\circledR}}$ door hinges for ultra-smooth closing of the door
- LED theater lighting
- Touch electronic controls for precise temperature management

GENERAL PROPERTIES	
Panel Ready	Yes
UV Resistant Glass Door	Yes
Reversible Door Swing	Left and Right Available
SoftClose® Door Hinges	Yes
Lighting	Adjustable LED Lighting
Full Width Shelves	6
Shelf Material	Wenge Hardwood w/ Aluminum Front Caps
Full Extension Wine Racks	Yes
Dual Zone Wine Storage	Yes
Door Open Alarm	Yes
Touch Electronic Controls	Yes
CAPACITY	
Number of Bottles	41
TEMPERATURE RANGES	
Upper Zone	40°F (3°C) to 52°F (10°C)
Lower Zone	52°F (11°C) to 64°F (18°C)
TECHNICAL DETAILS	
Watts (W)	150 W
Current (A)	15 Amp
Volts (V)	115 V
Frequency (Hz)	60 Hz
Power Cord Length (in.)	64"
Plug Type	120V 3-Wire
DIMENSIONS & WEIGHT	
Appliance Dimensions (H x W x D) (in.)	34 1/4 "* x 23 7/8 " x 24"
Required Cutout Size (H x W x D) (in.)	34 3/4" – 35 1/4" x 24 3/16" x 24 9/16"
Net / Gross Weight (lbs)	190 / 205 lbs
EFFICIENCY	
Annual Energy Consumption	227 kWh
WARRANTY	
Limited, Entire Appliance, Parts and Labor on Any Part of the Refrigerator that Fails Because of a Manufacturing Defect	2 Year
Limited Warranty for Sealed Refrigeration System**; Parts and Labor	3rd to 6th Year
Limited Warranty for Sealed Refrigeration System*; Parts Only	7th to 12th Year

^{*}Height adjustable + 1/2" (13 mm) with legs fully extended

Page 1 of 4 11 / 17

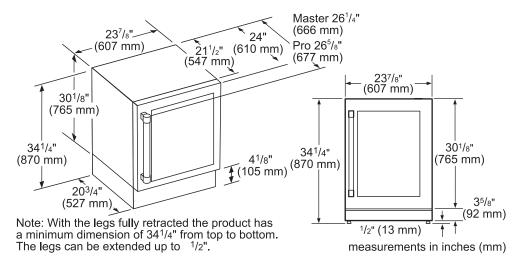
 $[\]hbox{$\star*Sealed refrigeration system includes compressor, evaporator, condenser, dryer/strainer and}\\$ connection tubing

T24UW800LP / T24UW800RP UNDER-COUNTER WINE RESERVE WITH GLASS DOOR

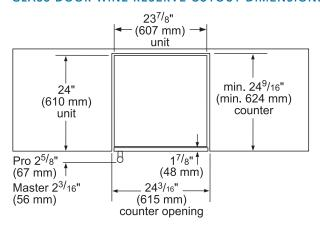


CUSTOM PANEL-READY

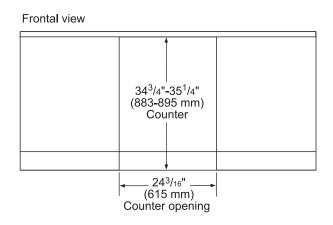
GLASS DOOR WINE RESERVE PRODUCT DIMENSIONS



GLASS DOOR WINE RESERVE CUTOUT DIMENSIONS

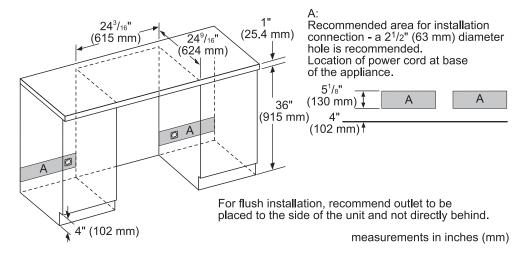


measurements in inches (mm)



measurements in inches (mm)

GLASS DOOR WINE RESERVE CUTOUT DIMENSIONS & ELECTRICAL LOCATION

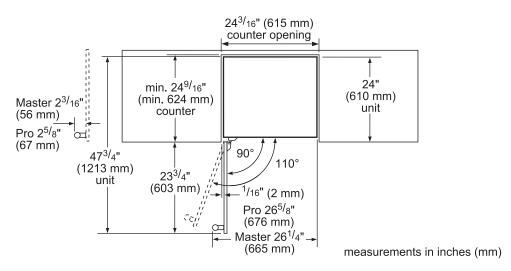


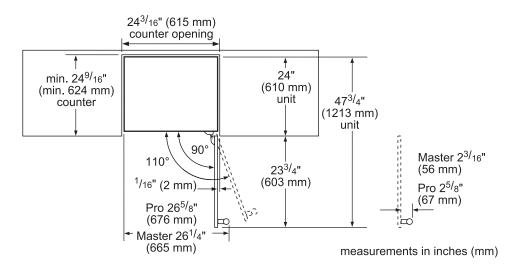
Page 2 of 4 11 / 17

T24UW800LP / T24UW800RP UNDER-COUNTER WINE RESERVE WITH GLASS DOOR CUSTOM PANEL-READY

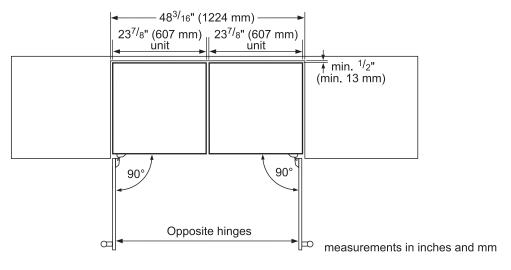


GLASS DOOR WINE RESERVE CUTOUT & DOOR SWING DIMENSIONS





GLASS DOOR WINE RESERVE SIDE-BY-SIDE INSTALLATION



Page 3 of 4 11 / 17

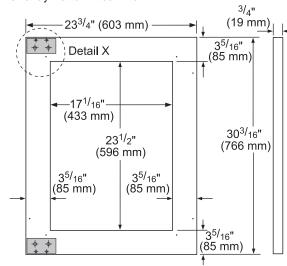
T24UW800LP / T24UW800RP UNDER-COUNTER WINE RESERVE WITH GLASS DOOR



CUSTOM PANEL-READY

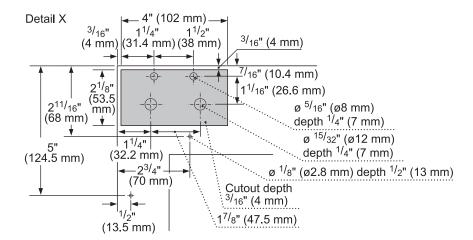
GLASS DOOR WINE RESERVE CUSTOM PANEL DIMENSIONS

Overlay Panel - Rear View



Notes:

- 1. The thickness of the overlay panel must be $^{3}/_{4}$ " (19 mm).
- 2. Overlay panel must not weigh more than 10 lbs (4.54 kg).
- 3. Overlay panels weighing more than recommended may cause damage to your appliance.
- 4. It is recommended to have the help of a second person to install the panel.
- 5. Use the recommended tools in the installation manual to facilitate the installation of the panel. Fail to use the adecuated toolingsor the help of a second person may result in damage to the panel and/or the appliance.
- 6. The following graphic shows a custom panel for a door with the hinges installed on the right-hand side. If your wine cellar has hinges installed on the left-hand side, rotate the custom panel 180° so the hinge making will be on the left.



Measurements in inches (mm)

These warranties give you specific legal rights and you may have other rights that vary from state to state. Full warranty and limited warranty from date of installation. For complete warranty details, refer to your Use & Care manual, or ask your dealer.

Specifications are for planning purposes only. Refer to installation instructions and consult your countertop supplier prior to making counter opening. Consult with a heating and ventilation engineer for your specific ventilation requirements. For the most detailed information, refer to installation instructions accompanying product or write to Thermador indicating the model number. Specifications are correct at time of printing. Thermador reserves the right to change product specifications or design without notice. Some models are certified for use in Canada. Thermador is not responsible for products that are transported from the U.S. for use in Canada.

1 800 735 4328 | USA THERMADOR.COM | CANADA THERMADOR.CA | @2017 BSH HOME APPLIANCES CORPORATION. ALL RIGHTS RESERVED.

Page 4 of 4 11 / 17