HIGH-EFFICIENCY COMMERCIAL WASHER



Featuring Factory Installed Coin Slide and Coin Box

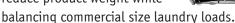


CAM2752TQ-27" 2-Speed Washer

- 3.2 Cu. Ft. Wash Basket, 18 Lbs. UL Motor: 1/2-HP with Built-In
- Push-Button Controls
- High-Efficiency, Low Water Factor
- 3 Cycles: Heavy (Hot/Cold), Permanent Press (Warm/Cold) and Colorfast (Cold/Cold)
- 3 Cycle Indicator Lamps
- Two-Speed Advantage with True Gentle Wash, High Speed Spin Only
- Deep Rinse System, Automatic Temperature Control 115°H/85°W
- Porcelain Top and Lid, Rust-Proof Stainless Steel Torx[®] Control Panel Screws and Stainless Steel Hinges
- Galvanized, Heavy Gauge Cabinet Back, Side and Front Panels, Removable Front Service Panel
- High-Speed Spin 640 RPM (approximate)

- Motor: 1/2-HP with Built-In Overload Protector: 120-Volt, 60 Hz., A.C. Agitation Speed 180 SPM/ High 120 SPM/Low
- Heavy-Duty Motor Coupler Isolator Tested to 20,000 Cycles*
- Extra-Long Power Cord and Commercial-Grade Color-Coded Water Inlet Hoses with Brass Couplings and EDPM Rubber Drain Hose
- Factory Coin Slide and Coin Box Equipped, \$1.50 Factory Preset Vend V8 Coin Slide
- 3 Years Limited Parts Only Warranty**
- * Testing completed 11/12/2001
- **Call 1-800-NO-BELTS for warranty details.

Sturdy tripod-suspension with active liquid filled balance ring reduce product weight while



SEALED HIDDEN LID SWITCH

- Larger Coin Box for Reduced Collections
- Accepts Coin Slide, Coin-Drop and Card Reader Configurations

FRONT LOCK READY

- Factory-Installed Lock Blank Provides a Visual Vandalism Deterrent
- Optional Front Panel Lock Assembly (Part #358290) For Added Security of Tying Front and Top Panels Together

Reduce Water Consumption to 23.22 Gallons per Cycle*

*Based on low water level, 3 lb. load

HIGH-EFFICIENCY COMMERCIAL WASHER

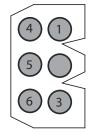


Featuring Factory Installed Coin Slide and Coin Box

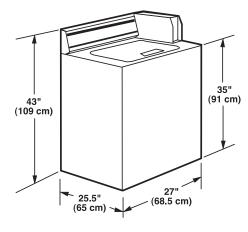
Whirlpool® High Efficiency Commercial Washer Factory Installed Coin Slide and Coin Box

MODEL	CAM2752TQ
GENERAL INFORMATION	
Factory installed coin slide and coin box. Set your wash price from \$0-\$2 per cycle (\$1.50 factory preset). Stainless steel look push button console, hidden lid switch, porcelain finish top and lid, galvanized, extra thick front panel, side and back panels, improved meter case, front panel lock blank factory installed. Commercial-Grade, color-coded, water inlet hoses with brass couplings and rubber drain hose included.	High Efficiency Deep Rinse, Electronic Temperature Control, Super Capacity 3.2 Cu. Ft. Basket, High and Low Water Level Settings
BASKET VOLUME	3.2 Cu. Ft. (18 Lbs. UL)
MOTOR	
120-Volt ½ HP Direct Drive with Built-In Overload Protector	Two-Speed Advantage with True Gentle Wash High Speed Spin Only
Motor RPM	1725 High, 1140 Low
Spin RPM	640 High
AGITATION STROKES PER MINUTE/AMPERAGE	180 SPM/High (5.0 Amps No Load) 120 SPM/Low (5.0 Amps No Load)
MAXIMUM RATED CURRENT	9.8 Amps (120-Volt)
ELECTRICAL REQUIREMENTS	120V, 60Hz., A.C. Standard 15 Amp Breaker/Fuse Branch Circuit for Each Washer
SHIPPING WEIGHT (EST.)	184 Lbs.
DIMENSIONS	
Width - in. (cm)	27 (68.5 cm)
Depth - in. (cm)	25.5 (65 cm)
Height – in. (cm) at Metercase Top	43 (109 cm)
Height – in (cm) at Lid	35 (91 cm)

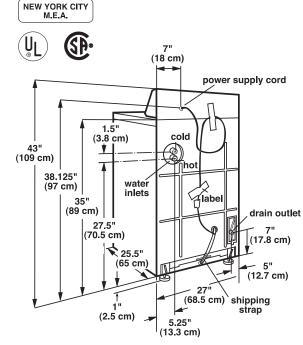
PIN	FUNCTION
5 to neutral	Remote cycle start with remote relay closures
1 to 4	Changes state every 30 seconds
3 to 6	Cycle counter



E-Z Wiring Harness Feature Connector for connection to money acceptors (located under top cover) Dimensions are for planning purposes only. For complete information, see installation instructions packed with product.



WASHER FRONT VIEW



WASHER BACK VIEW

Whirlpool COMMERCIAL LAUNDRY

3 YEARS LIMITED PARTS ONLY WARRANTY

For a period from the date of original purchase through the time listed above, the designated parts that fail in normal commercial use will be repaired or replaced free of charge for the part itself, with the owner paying all other costs, including labor, transportation and customs duty. Chemical damage is excluded from all warranty coverage. See complete warranty for details.

To Locate a Distributor Near You, Please Visit www.whirlpoolcommerciallaundry.com/distributor, or call 1-800-NO-BELTS