### KT30CAT

# 30" T-SHAPE WALLMOUNTED HOOD CARBONIO





Complete your Bertazzoni kitchen with this elegant ventilation solution

Choose among 4 extraction airflow speeds, reaching a maximum flow performance of 600 CFM (cubic feet per minute).

Easily throttle down airflow to 295 or 395 CFM with the digital airflow reducer

Enjoy the ultra-quiet performance rated at 2.5 sones (lowest setting)

Easily control all hood functions with the electronic controls or the included ADA-compliant remote control.

Enjoy powerful illumination of the cooking surface with 2 long-lasting and bright LED lights, which also don't create additional heat and are energy efficient.

The hood comes standard for venting outside the kitchen, but can be easily modified for recirculation by installing the optional charcoal filters.

Duct cover extension available for installation in kitchens with tall ceiling.

Designed and manufactured with pride in Italy.

Industry leading 2 years parts and labor warranty.

PRODUCT FEATURES	
Size	30"
Hood type	Wall mount
Hood finish	Carbonio
Motor	1
Speed	3 + Booster
Hood control	Electronic with buttons
Remote control	Included
Lights	2 LED
Filters type	Black mesh
Extraction power	600 CFM
Sound rating	2.5 - 9.5 Sones
Recirculation	Yes
Duct cover	Included
Duct size	6" diameter
TECHNICAL SPECIFICATIONS	
Electrical supply	110-120 V 60 HZ - 392 W 15 Amp
Power connection	NEMA 5-15P with 59" power cord
Certification	ADA Compliant,CEC,UL
Warranty	2 years parts & labor
Packaging dimensions and weight	W 32 13/16" H 23 12/16" D 16 5/16" 31,97 lbs
OPTIONAL ACCESSORIES	
901582	Baffle Filter Kit ( Stainless steel )
901531	Kit Carbon Filter for hoods model KT/KTI/KND
901532	Kit Long Lasting Carbon Filter for hoods model KT/KTI/KND

version: 2 bertazzoni.com

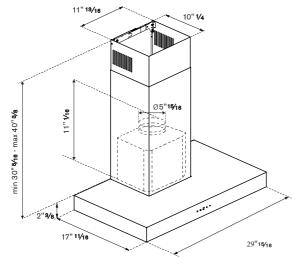
### KT30CAT

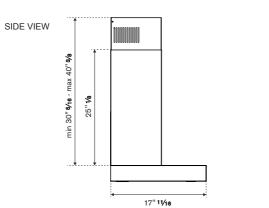
## 30" T-SHAPE WALLMOUNTED HOOD CARBONIO

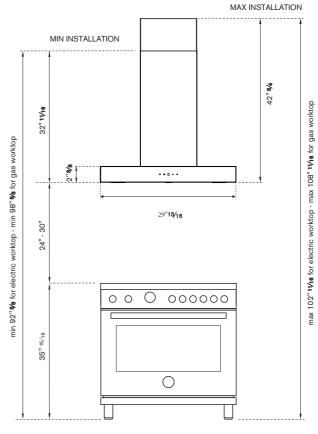


#### PRODUCT DIMENSIONS

#### PRODUCT INSTALLATION







#### Hood Clearance

Recommended height above cooking surface: min 24" for electric worktop min 30" for gas worktop

#### ELECTRICAL CONNECTION

The Power Supply Cord and plug must be connected to a separate 120 Volt AC 60 Hz, 15 Amp or more branch circuit, single grounded receptacle. The cord has a 3-pronged plug and must be installed into an outlet that is properly grounded.

The electrical receptacle must be within the minimum cord length of 59".



