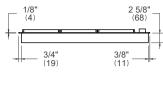
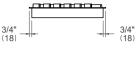
PRODUCT DIMENSIONS

TOP VIEW

FRONT VIEW

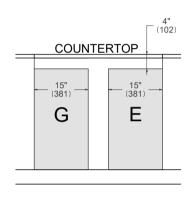




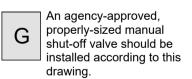
1 3/4"

SIDE VIEW

ELECTRICAL & GAS CONNECTION



A properly-grounded, horizontally-mounted electrical receptacle should be installed



according to this drawing.

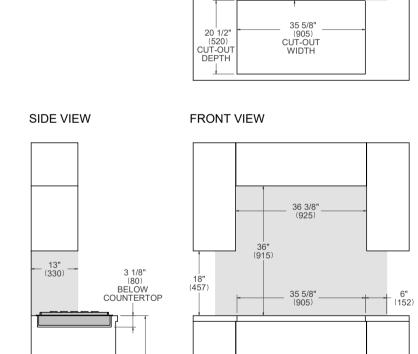
INSTALLATION REQUIREMENTS

Ε

Combustible material cannot be installed within shaded area.

For installation with an updraft or downdraft hood as well as any OTR, refer to the hood/OTR manufacturer's installation requirements.

CUTOUT DIMENSIONS



36"

(914)

TOP VIEW