

## **30 INCH SLIDE-IN ELECTRIC RANGE**

## BERU30420SS / BERU30420CSS

# **Contemporary European Design**

Winner of the prestigious iF Design award, Blomberg ranges bring sophistication, thoughtfulness, and cutting-edge technology to the kitchen, harmonizing elegance with chefworthy functionality with the effortless style your upscale home deserves. This balance is evident in every feature, from the sleek oven handle and sculpted ergonomic knobs to the beautiful LED lights under the bullnose that illuminate the controls and programmable electronic timer.



# **In Harmony with Your Life**



## **Industry-leading Oven Capacity**

Blomberg knows you can never have too much room in your oven, especially when you're entertaining. That's why we feature the largest oven capacity available in a 30-inch range, with 5.7 cu. ft. of cooking space to accommodate everything from holiday roasts to full-size commercial baking sheets. Dual interior lights and a large viewing window make it easy to monitor what's cooking.



## Programmable Self-Clean Oven

Time is the ultimate luxury, and Blomberg ranges protect yours with high-tech programmable self-cleaning oven technology that lets you set exactly the right cycle. Set it for three hours, four hours, or five hours depending on the level of cleaning required. There's no need to scrub hard-to-reach surfaces, scrape up stubborn spills, or use harsh chemicals. At the end of the cycle, simply wipe away ash with a cloth.



#### **Extra-large Cooking Zone**

Blomberg electric ranges with sleek solid-surface cooktops offer more than a beautiful appearance and the benefit of effortless cleanup. They feature the versatile advantage of allowing you to create an extra-large, 12-inch cooking zone for fast, efficient cooking in oversize pots and pans of any shape, as well as with stovetop griddles.



#### **Special Programs**

Blomberg caters to the executive chef inside every home cook by offering professional-level assistance in the kitchen. Simply select one of the special pre-set options from the display menu for proofing bread, baking amazing pizza, or roasting the perfect turkey and the oven determines the correct cooking mode, temperature, and timing for you.



## **30 INCH SLIDE-IN ELECTRIC RANGE**

## BERU30420SS / BERU30420CSS



## Cooktop

4 electric cooking zones Extra-large cooking zone Residual heat indicator

## Range

Convection cooking
Self-clean oven
Industry leading oven capacity 5.7 cu. ft.
Special programs (Bread, pizza, turkey)
Sabbath mode
Programmable electronic timer
Cool touch door
Full extension XL storage drawer
3 Wire heavy duty racks
Easy to clean enamel oven interior
Interior lighting
Adjustable feet

## **Accessories**

Side trim kit optional Island trim included

#### **Dimensions**

H x W X D: 37 1/2" x 29 13/16" x 28 5/8" Height includes 1 1/2" for back guard Depth includes knobs & handle

GENERAL	BERU30420SS / BERU30420CSS
Type	Freestanding 30"
Size Color	Stainless Steel
Side Walls	Black
Control type	LED Display
FUNCTIONS  Multi-dimensional Cooking	No
Convention Cooking	Yes
Bottom Heater	Yes
Convection	Yes
Broiler Broil	Yes Electric
Convection broiler	Yes
Convection roast	Yes
True European convection	No
SPECIAL FEATURES 12/24-hour clock format	Yes
Splash Back	Optional
Island Trim	Included
Simmering	No
Cooling Fan Cavity Enameling Color	Yes Black
Oven Lights	2 x Halogen
Adjustable Feet	Yes
Anti-tip (tilting) bracket	Yes
Bottom Compartment Fuel Type	Yes Electric
LPG Conversion Kit	-
OVEN DOOR(S)	
Oven Glass Window	"O" Shaped Metal + Glass
Door Cooling System Net Capacity cu. ft.	Cool Door -4 Pane Heat Resistant Glass(fixed) 5.7 cu. ft.
Bottom Heating Element Wattage	2400W
Upper Heating Element Wattage	3500W
Convection Element Wattage	-
Low Grill (Broil) Grill (Broil)	2000W 2000W
ACCESSORIES / OVEN CAVITY	200011
Rack Positions	Stay in self clean – 6 levels
Telescopic Pull-out Shelf System	- Voo
Pyrolytic Self Cleaning Sabbath Mode	Yes Yes
Broiler Pan	-
Wok adapter	-
Chromed racks COOKTOP	3
Zone Configuration	4 Vitroceramic
Front Left	5"/8" - 700/2050W
Rear Left	8" - 2030W
Front Right	9"/12" - 1670/2780W 6" - 1135W
Rear Right Central	0 - 1135VV -
Pan Support Type	-
Pan Support Quantity	-
Gas Safety Device for hob Gas Safety Device for oven	-
DIMENSIONS/WEIGHT	-
Required cutout dim (H x W x D) (in)	36" x 30" x 25 1/2"
Overall dim - height	37 ½"
Overall dim - width Overall dim - depth	29 13/16" 28 5/8"
Weight (lb./kg)	26 5/6 256 lbs./116 kg
POWER / RATINGS	200 mon/ 110 mg
KW/Amps rating at 240V, 60Hz	220-240V 60 Hz 40 Amp
Supply Cord & Plug	Canada
Cable INSTRUCTIONS FOR USE	Yes
Use & Care Manual	EN, SP, FR
Installation Manual	EN, SP, FR

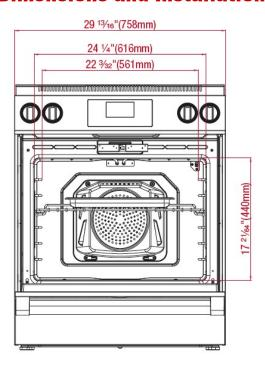
<sup>\*</sup>Canada model (BERU30420CSS) has 4 prong power supply cord

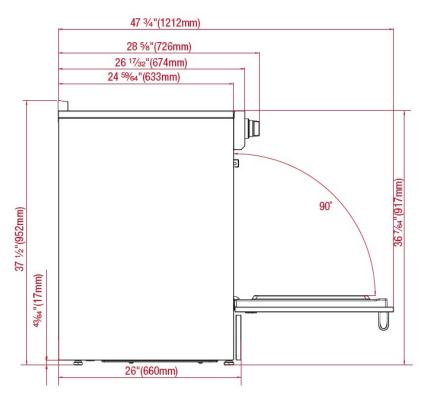


## **30 INCH SLIDE-IN ELECTRIC RANGE**

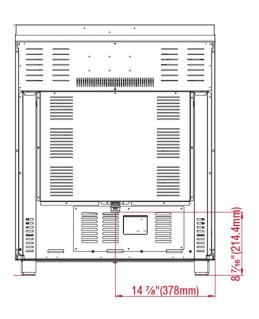
## BERU30420SS / BERU30420CSS

## **Dimensions and Installation**

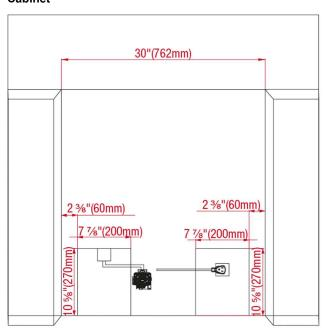




## Electrical



## Cabinet



NOTE TO THE INSTALLER: All height, width and depth dimensions are shown in inches (as well as metric). Beko US Inc. reserves the absolute and unrestricted right to change product materials and specifications, at any time, without notice. Please visit our website www.blombergappliances.us or call 888 352 2356 to verify the latest specifications with final dimensional data and other details prior to installation and making a cutout. Applicable product limited warranty information may be found in accompanying product materials or you may contact your account manager for further details. Proper installation is the responsibility of the installer. Product failure due to improper installation is not covered under the Limited Warranty.