


## **Cooktops**

## 30" Induction Cooktop 500 Series - Black NIT5068UC













# The 500 Series Induction Cooktop is Sleek in Design and Offers Quick and Even Cooking Results.

- Induction Faster than Gas and Electric Cooktops. Precise Cooking, Easy Cleaning and More Efficient
- $\bullet$  11" Cooking Zone for Larger Pots and Pans
- 17 Power Levels for Each Cooking Zone
- Each Cooking Zone has an Independent CountDown Timer
- SpeedBoost® Adds Even More Power to Speed Up the Cooking Process

### **Technical Data**

Sealed Burners :	No
Burners with booster :	All
Dimension of 1st heating element (in):	6''
Power of heating element (W):	1.4
Dimension of 3rd heating element (in):	9''
Power of 3rd heating element (W):	2.2
UPC code : 8252259	19674
Variant color:	Black
Energy source :	lectric
Current (A):	30
Volts (V): 20	08-240
Frequency (Hz):	60
Approval certificates :	CSA
Power cord length (in):	37''
Power cord length (cm):	96
Plug type:	o plug
Required cutout size (HxWxD) (mm): 105 x 731-734 x 505-508	
Minimum distance from counter front (in):	2 1/4''
Minimum distance from rear wall (in):	2"
Overall appliance dimensions (HxWxD) (in):	
1/4"+4 1/8" x 31" x 21 1/4"	
Overall appliance dimensions (HxWxD) (mm): 105 x 788 x 540	
Product packaging dimensions (HxWxD) (in):	
7 1/16" x 36 5/8" x 26 5/8"	
Net weight (lbs):	41
Net weight (kg):	18.0
Gross weight (lbs):	49
Gross weight (kg):	22.0
Total number of cooktop burners :	4

## Optional accessories

 $\begin{array}{l} {\it HEZ390210:System~pan~\varnothing~15cm} \\ {\it HEZ390230:System~pan~diameter~21cm} \end{array}$ 



# Cooktops

30" Induction Cooktop 500 Series - Black NIT5068UC

The 500 Series Induction Cooktop is Sleek in Design and Offers Quick and Even Cooking Results.

#### **Efficiency**

- PotSense™ - Automatically Adjusts Cooking Element to the Size of the Pan Bottom

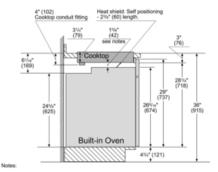
#### Convenience

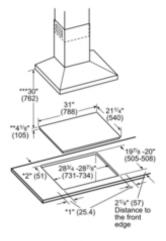
- ChildLock Prevents the Cooktop from Being Accidentially Switched on. Locks Temperature Settings if in Use.
- SafeStart Ensures that Element is Only Activated, if Suitable Cookware is in Position; no Activation When Other Metal Objects are Placed on Element



# Cooktops

# **30" Induction Cooktop** 500 Series - Black NIT5068UC





- Minimum distance from the cooktop cutout to the wall installed depth includes 11 (26 mm) air clearance Minimum distance between surface of the cooktop and lower edge of the exhaust hood.

Dimensions in inches (mm)