

800 Series

30" Single Wall Oven, **HBL8442UC, Black Stainless** Steel





Included accessories

1 x oven racks /upper 1 x temperature probe /upper

Optional accessories

HEZTR301: Telescopic Oven Rack 30"

The Bosch black stainless steel helps guard against scratches and fingerprints

Introducing a Newly Designed and Engineered Bosch Wall Oven Featuring a QuietClose™ Door

- Dampened Hinges Softly and Quietly Guide the QuietClose™ Door Shut.
- A Full-Extension Telescopic Rack Offers Safe Access to the Oven Cavity.
- Touch Control with SteelTouch™ Buttons Makes Operating the Oven Easier.
- The Wall Oven is Designed to be Installed Flush with your Cabinetry.
- Wall Ovens are Compatible with Most Competitors' Cut-Outs.

Technical Data

Cooking mode: 3rd element convection, Convection Bake, Convection Broil, Convection Roast, Conventional heat, Dough proving setting, Half width variable grill,

Pizza setting, Top heating, 1/3 bottom heat., warming Integrated Cleaning system: Self Clean Interior Lights - cavity 1:

Timer settings: Alarm, Off, On, timer

Included accessories:

1 x oven racks /upper, 1 x temperature probe /up Bake Element Wattages cavity 1 (W): 2400 Broil Element Wattages cavity 1 (W): 3800 Convection Element Wattages cavity 1 (W): 2000 825225950134 UPC code: Product color: Stainless steel Energy source: Electric Watts (W): 5000

Current (A): 30 Volts (V): 240/208 Frequency (Hz): 60 CSA Approval certificates: Power cord length (in): 50"

Power cord length (cm): 127

Plug type: fixed connection, no plug Required cutout size (HxWxD) (in):

1/2" 1/2" 28 5/8" x 28 Χ 23 Required cutout size (HxWxD) (mm): 686-727 x 724-724 x 597 Overall appliance dimensions (HxWxD) (mm): 737 x 755 x 622

Product packaging dimensions (HxWxD) (in):

31 1/4" x 34" x 31 1/2"

Product packaging dimensions (HxWxD) (mm) :

863 x 787 x 863 Net weight (lbs): 171 Net weight (kg): 77.8 Gross weight (lbs): 193 Gross weight (kg): 88.0



800 Series Ovens

30" Single Wall Oven, HBL8442UC, Black Stainless Steel

The Bosch black stainless steel helps guard against scratches and fingerprints

Introducing a Newly Designed and Engineered Bosch Wall Oven Featuring a QuietClose™ Door

Design

- Touch control with SteelTouch™ Buttons for Easier Operation of the Oven

Performance

- 12 Specialized Cooking Modes Gourmet Cooking Made Easy
- Custom Cooking Modes: Pizza, Pie, Warm and Proof
- Genuine European Convection
- Temperature Conversion for Convection Cooking
- Meat Probe Takes Guesswork out of Cooking
- Fast Preheat Reduces Preheat Time

Efficiency

- EcoClean™ 2-Hour Self-Clean Cycle

Convenience

- Two Oven Lights to Better Monitor Cooking Progress
- Timer with Cook Time and Delay Start Function
- Extra Large Door Window for Easy Monitoring of Cooking Process
- Star-K certified. 100°-450° F


Capacity

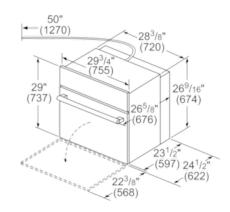
- Large Capacity at 4.6 Cu Ft.
- Recessed 8 Pass Broil Element for Increased Capacity and Safety




800 Series Ovens

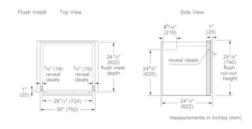
30" Single Wall Oven, HBL8442UC, Black Stainless Steel






measurements in inches (mm)

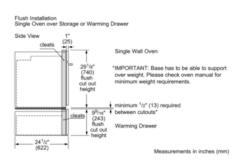






IPORTANT: The spacing between cutouts applies when installing any BOSCH 30° or " single, double, combination and 27°730° compact oven in a side-by-side installation.

Measurements in inches (mm)

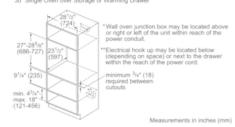




800 Series Ovens

30" Single Wall Oven, HBL8442UC, Black Stainless Steel

Standard Installation 30" Single Oven over Storage or Warming Drawer



Flush Installation
Single Oven over Storage or Warming Drawer
Side View

(25)

Cleats

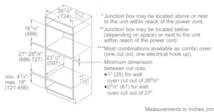
(26)

Single Wall Oven

**IMPORTANT: Base has to be able to support over weight. Please check oven manual for minimum weight requirements. height

| Plush | Pl

Standard Installation 30" Steam Convection Oven over Single Oven"**



Flush Installation
Steam Convection Oven over Single Oven**

Side View

cleats

25

Steam Convection Oven

Steam C