



Features and Benefits

Design

- . Counter depth styling for nearly-flush installation
- Transparent storage throughout for ideal visibility
- Energy efficient LED lighting
- Premium quality metal rail drawer extraction system
- Hidden Hinges
- True Flat Door
- Toe Kick Trim Cover
- The Bosch black stainless steel helps guard against scratches and fingerprints.

Performance

- Two evaporator Dual AirCool System
- Filtered automatic ice maker
- Humidity-controlled Crisper Drawers
- SuperCool
- Eco Mode program
- Ultraclarity® Water Filter

Convenience

- Retractable half shelf
- Tempered glass adjustable shelves
- · Assisted freezer drawer closing
- Full width Chiller Drawer
- · Door open alarm
- Automatic ice maker

Capacity

• 20.7 cu ft. Total Capacity

Notes: All height, width and depth dimensions are shown in inches. *Please refer to installation instructions prior to making cutout. BSH reserves the absolute and unrestricted right to change product materials and specifications, at any time, without notice. Consult the product's installation instructions for final dimensional data and other details. Applicable product warranty can be foundin a ccompanying product literature or you may contact your account manager for further details.





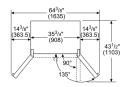
36" Counter-Depth 3-Door Refrigerator 800 Series – Black Stainless Steel B21CT80SNB B21CT80SNB



No

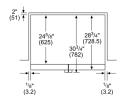
Yes

4

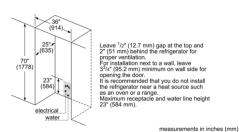


Drawers can be pulled out with door open 90° Drawers can be taken out with door completely opened.

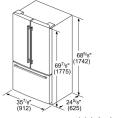
measurements in inches (mm)



measurements in inches (mm)







28³/₈" (728.5) 4 24⁵/₈" (1066) (177.5)

Multi-Flow Air Tower	No
SUPERCOOL	Yes
SUPERFREEZE	Yes
Temperature Controlled Drawer	
Humidity Control Drawer	
Number of Door Bins - Refrigerator	0
Adjustable Door Bins - Refrigerator	
Tilt-Out Door Bins - Refrigerator	
Gallon Storage	No
Gallon Storage Bins	
Motorized Shelf	No
Adjustable Shelves - Refrigerator	0
Shelf Material - Refrigerator	
Reversible Door Hinge	No
Lighting	

Technical Specification

Door Open Indicator

Ice Maker

Drawers with telscopic rails

Ice Storage Capacity (lbs)

Ice Cubes per Day (lbs)

Features

recinical opecinication	
UPC code	825225945352
Variant color	Black stainless steel
Panel ready	Not possible
Silence level (dBA)	
Watts (W)	420
Current (A)	10
Volts (V)	115
Frequency (Hz)	60
Total annual energy consumption (kWh)	
Energy Star® qualified	No
Approval certificates	CUL, UL
Power Cord Length	67"
Plug type	A8 120V-3 prong
	rectangular
Required cutout size (HxWxD) (in)	x 70" x 35 7/8"
Appliance dimensions (h x w x d) inch	69 7/8" x 35
	7/8" x 28 11/16"
Product packaging dimensions (HxWxD) (in)	74.20 x 38.77 x 30.70
Total unit gross capacity (cu. ft.) - AHAM	21
Refrigerator Gross capacity (cu. ft.)	15
Freezer Gross capacity (cu ft)	6
Net weight (lbs)	294
Gross weight (lbs)	326

Notes: All height, width and depth dimensions are shown in inches. *Please refer to installation instructions prior to making cutout. BSH reserves the absolute and unrestricted right to change product materials and specifications, at any time, without notice. Consult the product's installation instructions for final dimensional data and other details. Applicable product warranty can be foundin a ccompanying product literature or you may contact your account manager for further details.

For more information on our entire line of products, go to boschappliances.com or call 1-800-944-2904.

Copyright ©2018 BSH Home Appliances Corporation. All rights reserved. Bosch is a registered trademark of Robert Bosch Gmb

Litho Date: 01/2018



