



Features and Benefits

Key Features

- 39 dBA- Quietest in North America
- 3rd Rack for Additional Loading Capacity
- ActiveTab™ Tray Optimizes Detergent Dissolving
- Water Softener Ensures Perfect Cleaning Results
- AquaStop® Plus 4-Part Leak Protection Works 24/7
- . Load Size Sensor Automates Wash Temperature

Design

- Stainless Steel TallTub
- Red Remaining Time Display

Performance

- 39 dBA- Quietest in North America
- InfoLight® Beams on Floor to Indicate Dishwasher is Running
- 4 Wash Cycles and 2 Options
- · Sanitize Option eliminates bacteria and enhances drying results
- Variable Spray Pressure
- ActiveTab™ Tray Optimizes Detergent Dissolving
- Water Softener Ensures Perfect Cleaning Results
- . Load Size Sensor Automates Wash Temperature

Efficiency

- Saves up to 599 gallons of water each year
- EcoSense™ Reduces Energy Usage by up to 20%
- Half Load Option for Small Loads

Convenience

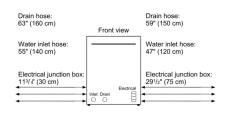
- AquaStop® Plus 4-Part Leak Protection Works 24/7
- Multi-Function LED with Remaining Time

Notes: All height, width and depth dimensions are shown in inches. *Please refer to installation instructions prior to making cutout. BSH reserves the absolute and unrestricted right to change product materials and specifications, at any time, without notice. Consult the product's installation instructions for final dimensional data and other details. Applicable product warranty can be foundin a ccompanying product literature or you may contact your account manager for further details.

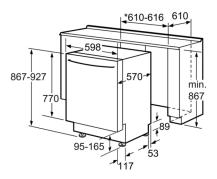


24" Bar Handle Dishwasher 800 Plus Series- Stainless steel SHX9ER55UC



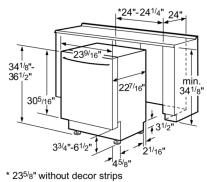


All connections are at the rear of the appliance. Extension for drain hose available as accessory. Power cord for connection to electrical outlet (3-prong plug) available as accessory.



* 600 without decor strips

Measurements in mm



measurements in inches

Watts (W) 1300 Current (A) 12 Volts (V) 120 Frequency (Hz) 60 Power Cord Length 47 1/4 Minimum Water Pressure (lb/sin) 7.0 Length inlet hose (in) 55 1/8' Length outlet hose (in) 55 1/8 ' Overall appliance dimensions (HxWxD) (in) 34 1/8 " x 23 9/16 " x 22 7/16 " Required cutout size (HxWxD) (in) x 34 1/8" x 23 9/16 Yes Adjustable feet **Technical Specification** Number of wash cycles 5 Number of options 6 Third Rack 3rd Rack 1.0 Tub material Stainless steel Concealed heating element Yes Leak protection system 24/7 Aqua Stop Plus Five-level wash Yes Water softener Yes ChildLock Nο Total annual energy consumption (kWh) 200 **Energy Efficiency Class** Energy Star® qualified No Total annual energy consumption (kWh)

Total annual water consumption (g)

Number of place settings

Features

Notes: All height, width and depth dimensions are shown in inches. *Please refer to installation instructions prior to making cutout. BSH reserves the absolute and unrestricted right to change product materials and specifications, at any time, without notice. Consult the product's installation instructions for final dimensional data and other details. Applicable product warranty can be foundin a ccompanying product literature or you may contact your account manager for further details.

For more information on our entire line of products, go to boschappliances.com or call 1-800-944-2904.

Copyright ©2017 BSH Home Appliances Corporation. All rights reserved. Bosch is a registered trademark of Robert Bosch GmbH.





14