

Microwaves

HMB57152UC Built-In Microwave Oven 500 Series - Stainless Steel





Built-In Microwave Design Matched for Use in Combination with Bosch Wall Oven

- Built For Speed and Convenience With 950 Watts of Microwave Cooking Power
- Built For Speed and Convenience With 950 Watts of Microwave Cooking Power
- Convienient Automatic Sensor Programs Simplify Cooking for Great Results Every Time
- White Colored LCD Matches Bosch Wall Ovens

Technical Data

Technical Data	
Max. Microwave power (W) :	950
Number of Power Levels :	10
Turntable :	Yes
Turntable diameter (in) :	14 1/8"
Turntable diameter (mm) :	360
Heating type :	Microwave
Cavity material :	Stainless steel
Door opening :	Handle
Clock / Timer :	Yes
Included accessories :	1 x grid high, 1 x grid flat
UPC code :	825225924173
Product color :	Stainless steel
Watts (W) :	1750
Current (A) :	15
Volts (V) :	120
Frequency (Hz) :	60
Approval certificates :	CUL, UL
Power cord length (in) :	43''
Power cord length (cm) :	109
Plug type :	Nema5-15P
Required cutout size (HxWxD) (in) :	19 1/4" x 25 1/2 x 19 1/4"
Required cutout size (HxWxD) (mm)	: 488 x 648 x 488
Overall appliance dimensions (HxWxE	D) (in) :
	19 5/8" x 26 3/4 x 19 5/8"
Overall appliance dimensions (HxWxD	0) (mm) : 498 x 680 x 498
Product packaging dimensions (HxW>	<pre> (D) (in) :</pre>
	22.63 x 26.29 x 30.39
Net weight (lbs) :	75
Net weight (kg) :	34.0
Gross weight (lbs) :	83
Gross weight (kg) :	38.0

1 x grid high 1 x grid flat



Microwaves

HMB57152UC Built-In Microwave Oven 500 Series - Stainless Steel

Built-In Microwave Design Matched for Use in Combination with Bosch Wall Oven

Design

- Built-In Microwave For Use With Bosch Wall Ovens
- Recessed Glass Turntable

Performance

- 950 Watt Microwave Power
- 10 Microwave Power Levels

Efficiency

- Large Cooking Interior Gives You Flexibility to Cook Various Dishes
- More Even Cooking From Center to Crust

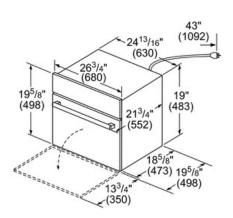
Convenience

- Keep Warm Program
- Automatic Sensor Programs Simplify Cooking for Great Results
- Popcorn Program Get Fully "Popped" Popcorn Simply by Entering the Bag Size
- Timer with Cook Time and Delay Start Function

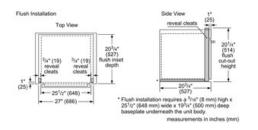


Microwaves

HMB57152UC Built-In Microwave Oven 500 Series - Stainless Steel



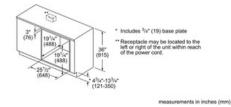
measurements in inches (mm)



* Receptacle may be located above or beneath the unit within reach of the power cord.

measurements in inches (mm)

measurements in inches (mm)



Flush Installation Speed Oven or Microwave over 27* Single Oven Standard Installation 27" Speed Oven or Mic vave over Single Oven Side View (25 ox may be located above or unit within reach of the t to the Speed Oven or Microwave 19¹/4" (488) "Flush installation requires a base plate underneath the body: 27" Products – Dimensions: H ⁵/16" (8) x W 25¹/2" (648) x D 22¹/2" (571) 20¹/8" (511) cut out 27-28⁵/8* (686-727) imum 1/2" (13) required min, 4³/4" max, 18" (121-456) eats cut out height of 28 2⁵/s* (67 mm) for w 29¹/8" (740) contra Wall Oven nt of 27 *IMPORTANT: Base has to be able to support over weight. Please check oven manual for minimum weight requirements. measurements in inches (mm) 24¹/2* (622)