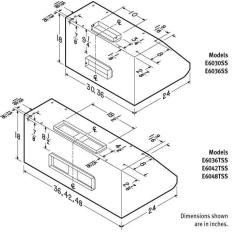


Pro Style Range Hoods





Dishwasher-safe baffle filters feature handles



Broan Elite E60000 Series

Selecting the right professional style range hood just became easier. Broan introduces the E60000 range hoods in 18" wall-mount version. These new models come with integrated internal blowers or dedicated external blower capability. Styling is fresh and modern, yet designed to easily complement popular pro-style cooking products.

- 18" wall-mount design
- · Brushed stainless steel finish
- 30", 36", 42" and 48" widths, 24" depth
- 600 CFM internal blower is standard on 30" and 36" models
- 1200 CFM internal blower is standard on 36", 42" and 48" models
- · Dedicated models in all widths for use with external blower options—choice of eight, from 280-1500 CFM
- Bright halogen lighting; Two 50-watt bulbs in 30" and 36" widths, Three 50-watt bulbs in 42" and 48" widths (purchase bulbs separately)
- Pro-style, dishwasher-safe baffle filters with removable grease drip rail
- · 4-speed rotary switch control (for internal blower only)
- Heat Sentry [™] detects excessive heat and adjusts blower speed automatically
- · Optional pro-style backsplash and decorative 12" soffit flue
- Designed to duct out of the hood shell in either horizontal or vertical direction with any blower configuration

SPECIFICATIONS

| WIDTH | INTERNAL BLOWER** 600 CFM Duct 3-1/4"x10" | INTERNAL BLOWER** 1200 CFM Duct 4-1/2" x 18" | EXTERNAL BLOWER** CAPABLE Duct 10" Rd | MAX AMPS* | SONES AT NORMAL SPEED* | OPTIONAL 12" SOFFIT FLUE COVER | OPTIONAL Back-splash |
|-------|--|---|--|--------------|------------------------------|--------------------------------------|-------------------------|
| 30" | E6030SSC | | E60E30SS | 5.5 | 1.5 max | AEE60302SS | RMP3004 |
| 36" | E6036SSC | E6036TSSC | E60E36SS | 5.5 | 1.5 max | AEE60362SS | RMP3604 |
| 42" | | E6042TSSC | E60E42SS | 9.0 | 2.0 max | AEE60422SS | RMP4204 |
| 48" | | E6048TSSC | E60E48SS | 9.0 | 2.0 max | AEE60482SS | RMP4804 |

OPTIONS

| SV08343 | Replacement charcoal filter |
|-----------|---|
| ARP310*** | Air flow reducer (limits the airflow of the hood under 300 CFM) |

- Sones at high speed for Internal 600 13.5 max; Internal 1200 14.5 max
- Duct adapter & damper is included with the Internal blowers: External blower capable models include the 332KR rough-in kit
- *** 600 CFM hoods only 120V 60Hz







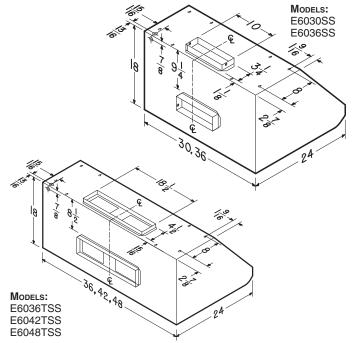
SPECIFICATION SHEET E60 SERIES

SPECIFICATIONS

| Model | E60 | E60T | |
|--------------------------|-------------------------------------|-------------------------------------|--|
| BLOWER | SINGLE | DUAL | |
| Volts | 120 VAC | 120 VAC | |
| Hz | 60 | 60 | |
| Amps | 5.5 | 9.0 | |
| CFM (HIGH SPEED) | 600* | 1200 | |
| CFM (LOW SPEED) | 150 | 350 | |
| Sones (HIGH SPEED) | 13.5 | 14.5 | |
| Sones (LOW SPEED) | 1.5 | 2.0 | |
| BLOWER | Internal | Internal | |
| DUCTING SIZE | 31/4" x 10" | 4½" x 18½" | |
| SHIELDED HALOGEN BULBS** | 120 V, 50 W MAX., WITH GU10 BASE | 120 V, 50 W MAX., WITH GU10 BASE | |
| WARRANTY | 1 YEAR | 1 YEAR | |

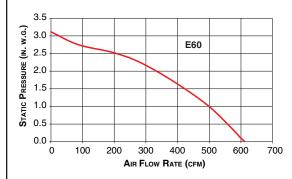
^{*}OPTIONAL ARP310 AIR FLOW REDUCER (LIMITS THE AIRFLOW OF THE HOOD UNDER 300 CFM).

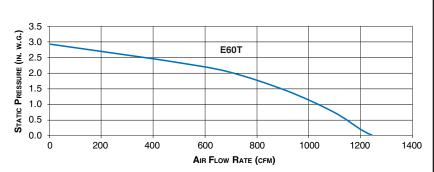
DIMENSIONS



NOTE: DIMENSIONS SHOWN ARE IN INCHES.

AIR FLOW PERFORMANCE







HVI-2100 CERTIFIED RATINGS comply with new testing technologies and procedures prescribed by the Home Ventilating Institute, for off-the-shelf products, as they are available to consumers. Product performance is rated at 0.1 in. (2.54 mm) static pressure, based on tests conducted in a state-of-the-art test laboratory. Sones are a measure of humanly-perceived loudness, based on laboratory measurements.



BROAN-NUTONE CANADA INC., MISSISSAUGA, ONTARIO WWW.BROAN.CA 1-888-882-7626

| PROJECT | REMARKS |
|--------------|---------|
| LOCATION | |
| Model No. | |
| QTY. | |
| SUBMITTED BY | |
| DATE | |

 $^{^{**}2}$ bulbs for 30° and 36° width models, 3 bulbs for 42° and 48° width models (bulbs sold separately).



SPECIFICATION SHEET **E60 SERIES**

