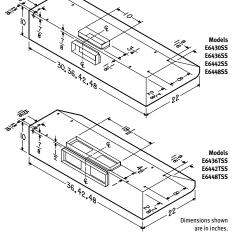


### Pro Style Range Hoods





Dishwasher-safe baffle filters feature handles for convenient removal



- Optional pro-style backsplash
- · Designed to duct out of the hood shell in either horizontal or vertical direction with internal blowers. External blowers duct vertically

### **Broan Elite E64000 Series**

Broan introduces the E64000 range hoods in 10" under-cabinet. These new models come with integrated internal blowers or dedicated external blower capability. When you want professional style and performance, trust Broan to cover every detail.

- 10" under-cabinet design
- Brushed stainless steel finish 30", 36", 42" and 48" widths, 22" depth
- 600 CFM internal blower is standard on all models
- 1100 CFM blower available in 36" and 42" models
- 1200 CFM blower also available in 48" model
- · Dedicated models in all widths for use with external blower options-choice of eight, from 280-1500 CFM
- Bright halogen lighting; Two 50-watt bulbs in 30" and 36" widths, Three 50-watt bulbs in 42" and 48" widths (purchase bulbs separately)
- Pro-style, dishwasher-safe baffle filters with removable grease drip rail
- Variable speed control remembers last setting —blue power-on indicator light
- Heat Sentry<sup>™</sup> detects excessive heat and adjusts blower speed automatically

#### **SPECIFICATIONS**

WIDTH	INTERNAL BLOWER** 600 CFM Duct 3-1/4"x10"	INTERNAL BLOWER** 1100 CFM Duct 4-1/2" x 18"	INTERNAL BLOWER** 1200 CFM Duct 4-1/2" x 18"	EXTERNAL BLOWER** CAPABLE Duct 10" Rd	MAX AMPS*	SONES AT NORMAL SPEED*	OPTIONAL Back-splash
30"	E6430SSC			E64E30SS	5.5	1.5 max	RMP3004
36"	E6436SSC	E6436TSSC		E64E36SS	5.5	1.5 max	RMP3604
42"	E6442SSC	E6442TSSC		E64E42SS	9.0	1.5 max	RMP4204
48"	E6448SSC		E6448TSSC	E64E48SS	9.0	2.0 max	RMP4804

#### **OPTIONS**

ARP310\*\*\* Air flow reducer (limits the airflow of the hood under 300 CFM)

- Sones at high speed for Internal 600 13.5 max; Internal 1200 14.5 max
- Duct adapter & damper is included with the Internal blowers: External blower capable models include the 332KR rough-in kit
- \*\*\* 600 CFM hoods only • 120V 60Hz







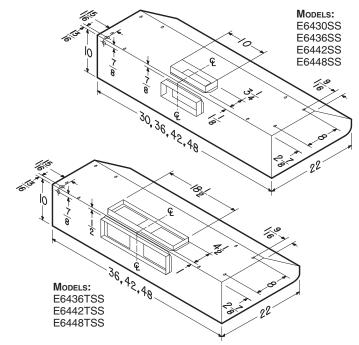
# SPECIFICATION SHEET E64 SERIES

### **SPECIFICATIONS**

Model	E64	E64T (36" AND 42")	E64T (48")
BLOWER	SINGLE	DUAL	DUAL
Volts	120 VAC	120 VAC	120 VAC
Hz	60	60	60
Amps	5.5	9.0	9.0
CFM (HIGH SPEED)	600	1100	1200
CFM (LOW SPEED)	150	300	350
Sones (HIGH SPEED)	13.0	14.5	14.5
Sones (LOW SPEED)	1.5	2.0	2.0
DUCTING SIZE	3¼" x 10"	4½" x 18½"	4½" x 18½"
SHIELDED HALOGEN BULBS	120 V, 50 W MAX., WITH GU10 BASE*	120 V, 50 W MAX., WITH GU10 BASE*	120 V, 50 W MAX., WITH GU10 BASE*
Warranty	1 YEAR	1 YEAR	1 YEAR

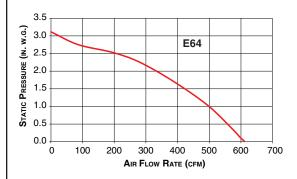
 $<sup>^{\</sup>ast}2$  bulbs for 30" and 36" width models, 3 bulbs for 42" and 48" width models (bulbs sold separately).

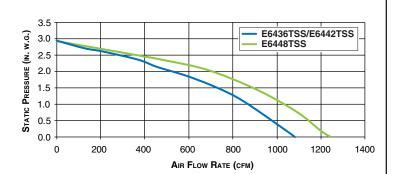
### **DIMENSIONS** -



NOTE: DIMENSIONS SHOWN ARE IN INCHES.

### AIR FLOW PERFORMANCE







HVI-2100 CERTIFIED RATINGS comply with new testing technologies and procedures prescribed by the Home Ventilating Institute, for off-the-shelf products, as they are available to consumers. Product performance is rated at 0.1 in. static pressure, based on tests conducted in AMCA's state-of-the-art test laboratory. Sones are a measure of humanly-perceived loudness, based on laboratory measurements.



BROAN-NUTONE CANADA INC., MISSISSAUGA, ONTARIO WWW.BROAN.CA 1-888-882-7626

PROJECT	REMARKS
Location	
Model No.	
<b>Q</b> ту.	
SUBMITTED BY	
Date	



# SPECIFICATION SHEET **E64 SERIES**

