

30-INCH MICROWAVE-IN-A-DRAWER

D M R 3 0 M 9 7 7 W



30" SPECIFICATIONS :	
WIDTH	30"
HEIGHT	15 7/8"
DEPTH	23 1/64"
CAPACITY	1.2 FT ³
POWER	950W
ACCESSORIES	
FLUSH INSTALLATION KIT (GRAPHITE STAINLESS)	SKU - ADMRF30M
FLUSH INSTALLATION KIT (STAINLESS STEEL)	SKU - ADMRF30S

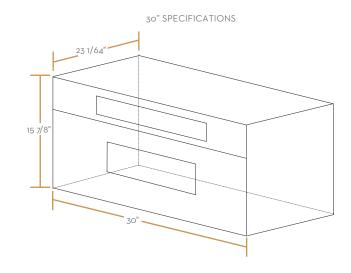
Shipping Weight: 121 lbs. (all models)

AVAILABLE MODELS

DMR30M977WS30" Stainless Steel, Contemporary Style BadgeDMR30M977WM30" Graphite Stainless, Contemporary Style Badge

FEATURES & BENEFITS

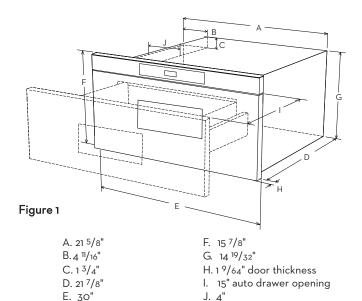
- \rightarrow Drawer Configuration
- \rightarrow Automatic Drawer Opening
- → Control Lock
- → Beverage Center
- → Sensor Cooking



Gacor 30-INCH MICROWAVE-IN-A-DRAWER

30" STANDARD INSTALLATION DIMENSIONS

30" DRAWER MEASUREMENTS



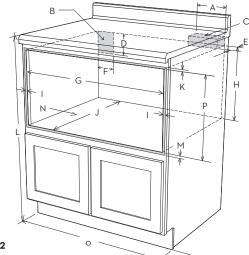
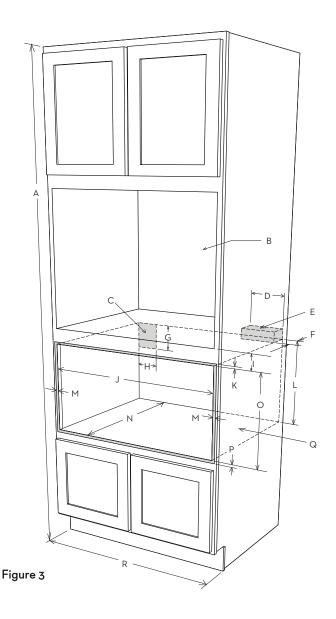


Figure 2

- A. 6"
- B. Electrical outlet location
- C. Anti-tip block
- D. 5"
- E. 3 1/2"
- F. 4"
- G. 28 7/16"
- H. 14 ¹³/16" to bottom of anti-tip block
- I. Allow 23/32" minimum overlap
- J. 23¹/2" minimum depth
- K. Allow ³/16" minimum overlap L. 36" nominal countertop height
- M. Allow 1/8" minimum overlap
- N. Floor must support 100 lbs.
- O. *30" cabinet minimum
- P. 15 9/16" opening
- NOTE: Open Top
- Cabinet illustrated

Figures 1, 2 and 3 contain the appliance and cutout measurements for reference when planning the drawer's location.



- A. 84" nominal wall cabinet
- B. Optional wall oven cutout illustrated in sketch
- C. Electrical outlet location
- D. 6"
- E. Anti-tip block
- F. 3¹/2"
- G. 5"
- H. 4"
- l. 2" minimum
- J. 22 ¹/8" minimum
- 28 ⁷/16" maximum

- K. Allow ³/16" overlap
- L. 14¹³/16" to bottom
- of anti-tip block M. Allow ²³/₃₂" minimum overlap
- N. 23 1/2" minimum depth
- O. 15 9/16" opening
- P. Allow ¹/8" minimum overlap
- Q. Floor must support 100 lbs.
- R. 30" cabinet minimum
- R. 30 cabinet minimum