

30" INTEGRATED PUSH-TO-OPEN WARMING DRAWER

DWR30M977WI



AVAILABLE MODELS

DWR30M977WIS Stainless Steel DWR30M977WIP Panel-Ready

DWR30M977WIM Graphite Stainless Steel

FEATURES & BENEFITS

- → Electronic Control Panel
- \rightarrow One-Touch Push-to-Open Drawer
- \rightarrow Wide Temperature Ranges for various dishes
- \rightarrow Recommended installation with 3/4" custom panel
- \rightarrow Preset Modes - Proof, Low, Medium and High
- \rightarrow Anti-slip Mat
- \rightarrow 500 Watt Heating Element
- \rightarrow Approved for installation under Dacor wall ovens, microwaves, cooktops and in under counter applications.

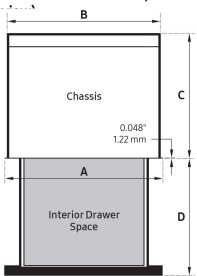
SPECIFICATION DETAILS					
EXTERIOR FINISH	PANEL-READY, GRAPHITE, SILVER STAINLESS STEEL				
OVERALL WIDTH	29 5/8"				
OVERALL DEPTH	22 5/16"				
OVERALL HEIGHT	10 1/4"				
CUT OUT WIDTH	30 1/4"				
CUT OUT DEPTH	24" (FLUSH TO DRAWER FRONT)				
DRAWER CAPACITY	1.42 CU. FT.				
UTILITY LOCATIONS	RIGHT REAR ADJACENT CABINET OR BELOW INSTALLATION AREA				
ELECTRICAL REQUIREMENTS	120 V, 60HZ				
TOTAL CONNECTED LOAD	4.0 AMP@120VAC, 60HZ				
TOTAL AMPS	15 AMPS				
SHIPPING WEIGHT	70 LBS				

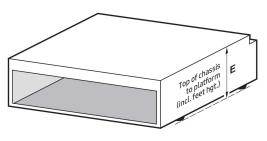


30" INTEGRATED PUSH-TO-OPEN WARMING DRAWER

WARMING DRAWER DIMENSIONS						
(A) Chassis Face Width	(B) Chassis Width	(C) Chassis Depth	(D) Drawer Depth (without panel)	(D) Drawer Depth (with panel)	(E) Chassis Height (with feet)	
29 5/8" (75.2 cm)	27 7/8" (70.8 cm)	20 15/16" (53.1 cm)	19 3/32" (48.5 cm)	19 27/32" (50.4 cm)	9 3/4" (24.8 cm)	

Overall dimensions (top





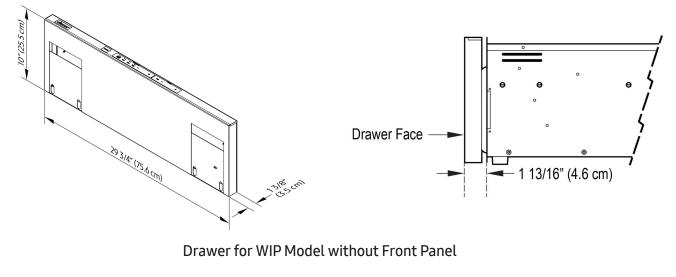


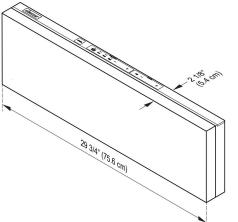
(E2)** Flush to (D1) Min. (E3) Drawer (E4) Drawer (D₂) Min. (E1)* Flush (A) (B) Min. Width (C) Cab't Frame / (F) Min. Vertical Gap Vertical Gap with Panel with (G) Min. Cutout to Drawer to Adjacent Drawer with Panel Cutout Width Inside Flush to Cab't Betw. Warming Oversized Betw. Dacor Cutout Depth Width Flush to Drawer Doors/Drawer Front Height Cleats Drawer Cutouts Wall Oven Frame Panel Front E1: 24" (61.0 cm); 30 1/4" 10 1/2" 15/64" 2 37/64" 1 37/64" 28" E2: 24 7/8" 30 1/4" 11/4" (3.2 cm) 1 1/2" (3.8 cm) 1 53/64" (4.6 cm) (4.0 cm) (76.8 cm) (26.7 cm) (2.7 cm) (76.8 cm) (6.5 cm) (71.0 cm) (63.2 cm) to 25" (63.5 cm) ┌─ 11/2" (3.8 cm) Typical countertop thickness 11/2" (3.8 cm) Dacor Single Wall Oven Cutouts 27" (68.5 cm) or 30" (76.2 cm) Rear of cutout cavity Cabinetry face counter в 3/4" min.* (1.9 cm) Modernist Wall Oven 30 1/4" (76.8 cm) Α Cleat С D2 -Warming Drawer Cutout Α 36" typ. D1 -36" typ. С Warming Drawer Cutout (91.4 cm) 120 Vac 120 Vac (91.4 cm) E1, E2, E3, E4 🔶 Warming Drawer Cutout electrical С electrical D1outlets outlet G Warming Drawer Cutout 3/4" min.* **C** (1.9 cm) 3/4" min.* (1.9 cm) T Section AA (left-side view) Toekick Toekick 11/2" (3.8 cm) counter Cooktop 3/4" min.* (1.9 cm) А Right Left С Warming Drawer Cutout Cleat С Cleat B 36" typ. Å. (91.4 cm) 120 Vac F electrical A outlet Section BB (front view) Toekick

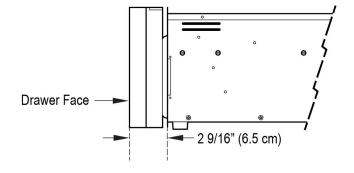
*Dimension with 11/16" in. (1.75 cm) appliance face to cabinet frame face; adjust (E1) depth for a different cabinet **Requires cabinet depth dimension "G" to be 24 3/4" (62.9 cm)



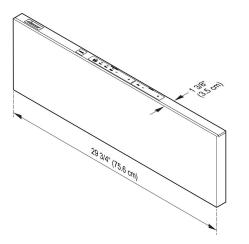
PANEL DIMENSIONS

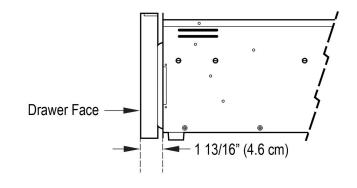






Drawer for WIP Model with Front Panel Attached





Drawer for WIM and WIS Models