48-Inch Dual-Fuel Steam Range with Embedded Griddle



\$14,999 - \$15,899 | CONTEMPORARY



DOP48C96DLS/DA – Silver Stainless, Natural Gas, Liquid Propane \$14,999 DOP48C96DLM/DA – Graphite, Natural Gas, Liquid Propane \$15,899

Features & Benefits

- Real Steam[™] oven
- · Dual Four-Part Pure Convection system
- SimmerSear[™] brass burners
- BrightVue[™] LED & halogen lighting
- · Motorized 7-inch LCD control panel with SmartThings Wi-Fi connectivity
- · Embedded electric griddle
- · Chef Mode guided cooking
- Auto Connect to compatible ventilation through Bluetooth
- · External steam generator
- · Digital temperature probe
- · Self-clean oven
- SoftShut[™] hinges

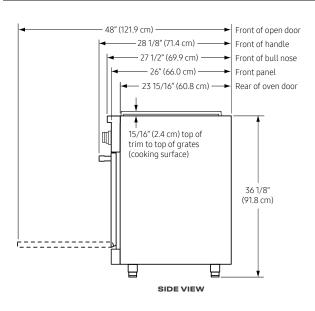
| Weights & Dimensions | |
|---|-----------------------------|
| NET WEIGHT (LBS.) | |
| SHIPPING WEIGHT (LBS.) | |
| PRODUCT DIMENSIONS (W X H X D IN INCHES) | 47 % x 36 % x 27 ½ |
| Technical Details | |
| ELECTRICAL REQUIREMENT | 208/240V, 60 Hz, 50A |
| AVAILABLE FUEL TYPES | Natural Gas, Liquid Propane |
| LP CONVERSION KIT (INCLUDED) | Yes |

| Controls | |
|---------------------------------------|---|
| CONTROL TYPE | 7" Motorized LCD Touchscreen & Knobs |
| CHEF MODE GUIDED COOKING | Yes |
| ILLUMINA™ KNOBS | White |
| WI-FI + SMARTTHINGS | Yes |
| BLUETOOTH AUTO CONNECT VENTILATION | Yes |
| CONTROL SHOWER LIGHTING | Yes |
| сьоск | Yes |
| DELAY START | Yes |
| KITCHEN TIMER | Yes |
| CHILD LOCK | Yes |
| SABBATH MODE | Yes |
| Oven | |
| OVEN CAPACITY (CU. FT.) | 4.8 (Large Oven) / 1.8 (Small Oven) |
| CONVECTION | Dual Four-Part Pure |
| STEAM | Real Steam™ |
| BAKE ELEMENT | 3,000W - 8 Pass (Large Oven), 1,000W (Small Oven) |
| BROIL ELEMENT | 4,400W - 10 Pass (Large Oven), 2,400W (Small Oven) |
| CONVECTION ELEMENT | 2 x 1,300W (Large Oven), 2,000W (Small Oven) |
| INSTANTHEAT (NO PREHEAT) | Yes |
| TEMPERATURE PROBE | Yes |
| LIGHTING | BrightVue™ - LED & Halogen |
| SELF-CLEAN | Self-Clean, GreenClean™ |
| SOFTSHUT™ | Yes |
| Cooktop | |
| NUMBER OF BURNERS | 6 Brass & Griddle |
| PERMA-FLAME™ (AUTO RE-IGNITION) | Yes |
| LEFT FRONT (BTU) | 18,000 |
| LEFT REAR (BTU) | 16,000 |
| CENTER FRONT (BTU) | 22,000 |
| CENTER REAR (BTU) | 9,000 |
| RIGHT FRONT (BTU) | 16,000 |
| RIGHT REAR (BTU) | 16,000 |
| BRASS BURNER CAPS | Yes |
| GRIDDLE | 1,400W |
| WOK RING | Yes |
| Warranty | |
| FULL COVERAGE | 2 Years |
| | 1 |

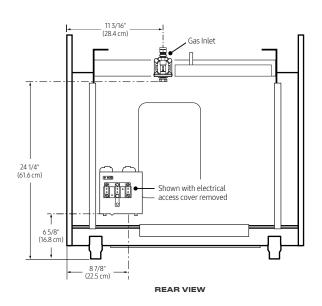
48-Inch Dual-Fuel Steam Range with Embedded Griddle



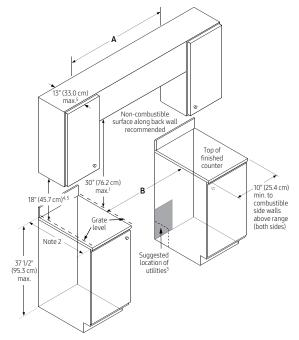
Product Dimensions



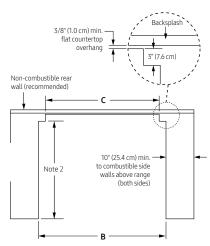
\$14,999 - \$15,899 | CONTEMPORARY



| Cutout Dimension | ns |
|------------------|------------------------------------|
| A - INCH / CM | Min 52 / 137.2, Max 48 / 121.9 |
| B - INCH / CM | Min 48 / 121.9, Max 48 1/8 / 122.2 |
| C-INCH/CM | 43 ½ / 110.5 |



STANDARD CUTOUT WITH RANGE HOOD



CUTOUT WITH OPTIONAL DOWNDRAFT VENT

TOP VIEW