
DISEGNO SERIES ORISTANO



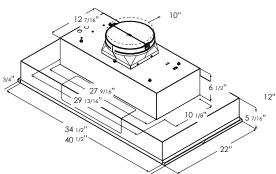


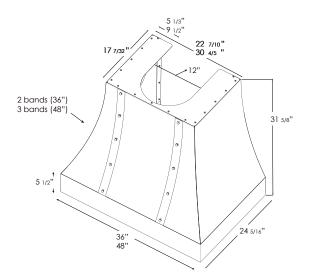
Inspired by the traditional architecture, glistening warm waters and the relaxed pace of Oristano, the capital city of Sardinia Italy, Oristano has a tapered shape, seamless flow, mirrored stainless front rim and decorative banding & rivets that deliver a statement and complement even the most exquisite kitchens.

Designed to support those with a passion for food & gourmet cooking, Oristano can be equipped with 600 or 1200 cfm blowers, soft LED lighting, plus Elica's patented HUSH sound suppression system will keep the conversation going. Available in 36" and 48" widths, and built with Italian craftsmanship and precision equipment that delivers seamless welding that is flawless, and a superior fit & finish that is Noticeable. The patented Easy Mounting system enables the hood to be installed in just 6 easy steps, and ducting out the rear wall is Now Possible.



DECORATIVE MIRROR STAINLESS STEEL FINISH 2 bands for 36" & 3 bands for 48" hood





DISEGNO SERIES ORISTANO



SHELL SPECIFICATIONS

Width:	36" Unit	48" Unit	
Model:	EORX36SS	EORX48SS	
Dimensions:	36" W x 24" D x 31"H	48" W x 24" D x 31"H	
Blower Type: (sold separately)	Requires purchase of insert hood EAR634SS (600 CFM) or EAR134S4 (1200 CFM)	Requires purchase of insert hood EAR140S4 (1200 CFM)	
Finish:	Stainless Steel + Front and lateral Rim - Mirror Stainless steel Mirror + Decorative bands & rivets - Mirror Stainless steel Mirror 2 for 36" & 3 for 48"		
Installation:	6 easy steps for mounting, compatible with Arezzo Insert		
KITS:			
Duct Cover extension:	KIT0182781 (36" width x 6" tall)	KIT0182783 (48" width x 6" tall)	
	KIT0182782 (36" width x 18" tall)	KIT0182784 (48" width x 18" tall)	



ELICA EASY MOUNTING SYSTEM - Elica's patented Easy Mounting System System enables hood installation to be done in 6 easy steps, without ladders, without the added cost of purchasing a specialized duct transition, and without the added cost of purchasing a duct cover to hide ducting connection points. REAR OUTLET INSTALLATION - The Elica Easy Mounting System makes ducting out through the rear wall behind the hood canopy possible for this style hood.

6 EASY STEPS FOR MOUNTING

1 Drill using installation template.



4 Affix ducting. Choose between REAR or ceiling outlet.



2 Fix support Brackets.

901



5 Slip connect the Shell to the upper brackets thru the eyelets.



3 Secure the insert hood to the lower support.



6 Screw the Insert hood to the Shell from inside the hood.



DISEGNO SERIES ORISTANO

AREZZO INSERT SPECIFICATIONS



Width:	34"	40" Unit			
Model:	EAR634SS (600 CFM)	EAR134S4 (1200 CFM)	EAR140S4		
Dimensions:	34 1/2"W x 22"D x 11 7/8"H	34 1/2"W x 22"D x 11 7/8"H	40 1/2"W x 22"D x 11 7/8"H		
Blower Type(internal):**	600 CFM (4-speed)	1200 CFM (4-speed)	1200 CFM(4-speed)		
Noise (sones):**	7 sones	8.5 sones	8.5 sones		
Finish: Controls:	Stainless Steel Fully Retractable Rotating Knobs with Blue Blacklight				
Illumination:	2 LED, 6.5 W, 3000 K, 540 Lumen		4 LED, 6.5 W, 3000 K, 540 Lumen		
Grease Filter:	Dishwasher-Safe, Professional Stainless Steel Baffle (2 for 34" & 3 for 46")				
Duct Transition: Installation Type:	10" Round with BackDraft Damper (top only) Ducted Installation Only				
Electrical:	120V - 60 Hz, 490 W	120V - 60 Hz, 913 W	120V - 60 Hz, 926 W		
KITS: External Blower Kit: In-line Blower Kit: In-line Blower Shell Kit: External Blower Shell Kit: Electronic CFM Reduction Bypass Kit:	KIT0185099 (for 600 CFM Blower), KIT0185100 (for 1200 CFM Blower)				
WARRANTY:***	Two (2) Years Parts & In-Home Labor. Earn an additional One (1) Year of Parts & In-Home Labor by registering on elica.com.				

FEATURES



HUSH SYSTEM - An exclusive sound deadening technology that effectively reduces sound levels by over 35%

HEAT GUARD - Senses extreme temperatures (>316° F degrees) and automatically adjusts the blower speed to HIGH

SEAMLESS CRAFTSMANSHIP - Heavy gauge stainless steel "Seamless" construction that delivers refined elegance.

Width	HVI Certified Ratings	High Speed	Working Speed	Duct Size
34"	CFM	860	320	10" (Vertical)
48"	Sones	12.5	2	10" (Vertical)
34"	CFM	500	180	10" (Vertical)
	Sones	9.5	2	10" (Vertical)



STAINLESS STEEL BAFFLE FILTERS WITH GREASE COLLECTORS -Designed for high airflow cooking, the "S" shape design traps high volumes of grease



PROFESSIONAL PERFORMANCE - Special features and high performances for models with aspiration capacity between 600 and 1200 CFM's

* The product images shown are for illustration purposes only and may not be an exact representation of the product.

** Blower performance indicates the performance of the blower by itself. Performance claims are not HVI certified but were established in accordance with HVI Standardized test procedure. For Certified Ratings, please refer to HVI Certified Product Directory. Electric Ratings are declared according to UL.

 *** For valid warranty extension, register within 3 months from purchase. For USA & Canada Users Only.