## PILATO

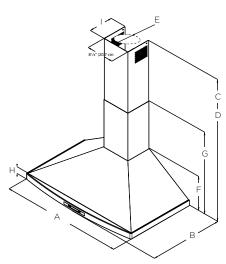




The rounded front, beautifully sloping angles and stainless steel finish of Pilato make a striking visual statement. Available in 30" or 36" widths, Pilato features include a powerful 600 CFM blower, 2 LED lights, dishwasher safe stainless steel microhole filters and multi-function electronic controls with LCD display that deliver convenience and safety.

Designed for standard ducted installation, Pilato can also be installed as a recirculating system using the Recirculating Kit, available as an accessory.





	EPL630S2	EPL636S2
А	30" (76.2 cm)	36" (91.2cm)
В	21 ½2" (54.7 cm)	
C*	Min: 28 78 (73.3cm) Max: 421/16(106.9cm)	
D**	Min: 28 <sup>3</sup> /8" (72 cm) Max: 38"(96.6 cm)	
E	6" (15.9 cm)	
F	10" (25.4cm)	
G	24 ½ " (61cm)	
Н	1½" (4cm)	
I	7½ " (18.4cm)	
J	8½8" (20.7cm)	

 $<sup>^{*}</sup>$  Ductless (Recirculating) version  $^{**}$  Ducted version

## PILATO



## **SPECIFICATIONS**



	30'' UNIT	36" UNIT	
Model:	EPL630S2	EPL636S2	
Dimensions:	30" W x 21 1/2" D x 24 1/8" H	36" W x 21 1/2" D x 24 1/8" H	
Blower Type(internal):	600 CFM (4-speed)		
Blower Performance:			
Speed 1	160 CFM		
Speed 2	280 CFM		
Speed 3	470 CFM		
Speed 4	600 CFM		
Noise (sones): Woking Speed	Min: 2.03, Max: 8		
Finish:	Stainless Steel		
Controls:	Stainless Steel with black glass		
Illumination:	Touch Control 3 Speeds + Booster		
Filter Type:	2 LED Premium Dimmable Lights, 2.5 w		
Electrical:	120V - 60 Hz   450 Watt at 3.7 Amp		
Installation Type:	Ducted or Recirculating with Recirculating Kit (sold separately)		
Duct Transition:	Top Round 6"		
KITS:			
Recirculating Kit	KIT02766 (Round Carbon Filters) / KIT0 deflector)	2721 (Round Carbon Filters & 6"	
Chimney Extension Kit:	KITO2	2762	
CONSUMABLE PARTS:			
Charcoal Filter	144701	00010	
Replacement:	MAT01	00012	
Grease Filter			
Replacement:	*Consumable parts are sold in units of one (1). Order accordingly		
INSTALL HEIGHTS:	Consumable	pairs are sola in utilis of one (1). Order accordingly	
Ranger Hood:	Ducted - Min: 7'0", Max: 9'2"   Recirculating - Min: 7'5", Max: 9'6"		
Ranger Hood with extension duct covers:	Ducted - Min: 8'8", Max: 12'4"   Recirculating - Min: 9'0", Max: 12'8"		
	I .		

## PLUS FEATURES



CFM REDUCTION - CFM Reduction System (CRS), is an exclusive feature to Elica hoods, which enables the user directly in the glass touch control the maximum blower CFM, to meet local code requirements.



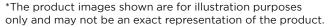
DIM LIGHT - The Dimmer allows you to adjust the brightness of the light as you wish. With Elica, lighting is customized in a discreet, personal and practical way, in order to contribute in creating the perfect kitchen atmosphere.



TOUCH CONTROLS - Enjoy effortless cooking and fully control each cooking zone with the tip of a single finger.

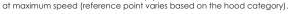


 $\mbox{HUSH}$  SYSTEM - An exclusive sound deadening technology that effectively reduces sound levels by over 35%.





TOP PERFORMANCE - Excellent performance for models equipped with this plus. High fume capturing capacity with and average aspiration range of 600 CFM's and a noise level between 60-65 db (A)





LED LIGHT - LED lighting is undoubtedly the smartest solution in terms of energy saving. Expected life time of over 20.000 hours, represents the most remarkable advantage of LED light bulbs.



CLEAN FILTER ALARM - When activated, your hood will emit a "beep" signal to let you know when is time to clean your filters. For some models, an intermittent light will remain active until cleaning filter action is completed. See instructions manual to activate feature.



REPLACE FILTER ALARM- When activated, your hood will emit a "beep" signal let you know when is time to replace the carbon filters. See instructions manual to activate feature.