# Built-In Cooktop




FRIGIDAIRE

PROFESSIONAL.

#### **Signature Features**




SpacePro™ Bridge Element 2-in-1 cooktop element offers endless meal options. Cook two separate dishes at once, or combine two elements into one for large pots or griddle use.



Keep Warm Zone Consistently keep dishes warm while the rest finish for delicous results, every day.



PrecisionPro Controls™ Prepare a range of dishes with precision, whether you're simmering, sautéing, searing or boiling.



**PowerPlus® Burner** Boil, sear, and saute with power. The PowerPlus® Burner delivers a strong performance, every time.

### 30" Electric

#### **Product Dimensions**

Width	30-3/8″
Depth	21-3/8″
Height	2-5/8″

#### More Easy-To-Use Features

#### Indicator Lights

Informs you when the surface is hot.

#### Available in:

Stainless (F)

Elements	Size	Watts
Right	9"	3,200
Left Front	7"	1,800
Left Rear	7″	1,800
Left Bridge	SpacePro™ Bridge	1,350
Centre Front	Keep Warm Zone	100
Centre Rear	6″	1,200

## **FRIGIDAIRE**

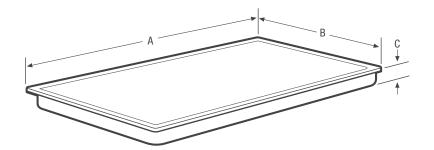
PROFESSIONAL

FPEC3077RF **30" Electric** 

Features	
Controls	PrecisionPro™
Surface Type	Black Ceramic Glass
Right Element (Watts)	9" - 3,200
Left Front Element (Watts)	7" - 1,800
Left Rear Element (Watts)	7" - 1,800
Left Bridge Element (Watts)	SpacePro™ Bridge - 1,350
Centre Front Element (Watts)	Keep Warm Zone - 100
Centre Rear Element (Watts)	6" - 1,200
Hot Surface Indicators	Yes
Control Location	Centre Front
Knob Colour	Stainless
Knob Type	Cast Metal
Optional Accessories	
Griddle	PN # 316432200
Specifications	
Power Supply Connection Location	Right Front
Voltage Rating	240V/208V/60Hz
Connected Load (kW Rating) @ 240/208 Volts <sup>1</sup>	9.4/7.1
Amps @ 240/208 Volts	39.2/34.1
Minimum Circuit Required (Amps)	40
Approved for Electric Single Wall Oven Combination Installation <sup>2</sup>	Yes
Shipping Weight (Approx.)	40 Lbs.

<sup>1</sup>Single phase 3- or 4-wire cable, 120/240 or 120/208 Volt, 60 Hertz AC only electrical supply with ground required on separate circuit fused on both sides of line.

<sup>2</sup>Cooktops are approved for installation above any of our Electric Single Wall Ovens.



NOTE: For planning purposes only. Always consult local and national electric codes. Refer to Product Installation Guide for detailed installation instructions on the web at frigidaire.ca.



Product Dimensions		Cutout Dimensions	
A - Width	30-3/8″	Width (Min.)/(Max.)	29-5/8"/29-7/8"
B-Depth	21-3/8″	Depth (Min.)/(Max.)	20-1/4"/20-1/2"
C-Height	2-5/8″	Height	5″

Granite Countertop Installation Kit available.

Accessories information available on the web at **frigidaire.ca**