FRIGIDAIRE.



Under-Cabinet Hoods



Signature Features

Recirculating Exhaust

Effectively and quietly removes smoke, vapors and smells from the kitchen.

Charcoal Filter

Replaceable charcoal filter lasts up to twelve months with normal use.

2-Speed Fan

The rocker switch control has three positions - "High," "Low" and "Off."

30" Wall Mount

Nominal Width 30" Installation Type Wall Mount Style Under-Cabinet	
Style Under-Cabinet	
Controls Rocker Switch	_
Air Discharge Recirculating	
Blower Type Fan	
Fan Speeds 2	
Cooktop Light(s) 1	
Exhaust Duct Recirculating	
Specifications	
Product Dimensions -	
Height 6"	
Width 30"	
Depth 17-1/2"	
Voltage Rating 120V/60Hz/15A	
Connected Load (kW Rating) @ 120 Volts³	
Amps @ 120 Volts 2.0	
Shipping Weight (Approx.) 14 Lbs.	
Sones Rating Not Rated	

¹For use on adequately wired 120V, dedicated circuit having 2-wire service with a separate ground wire. Appliance must be grounded for safe operation.

NOTE: Always consult local and national electric codes. Check local building codes for installation requirements, as they may vary per locale. Refer to Product Installation Guide for detailed installation instructions on the web at frigidaire.com.

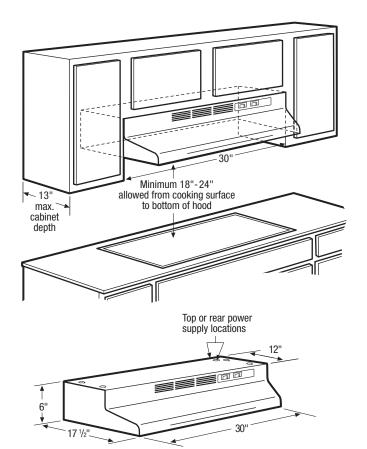
Specifications subject to change

Available in:



White



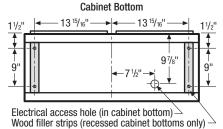


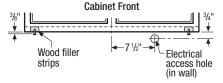
Exhaust

Vent hood exhaust is recirculated inside with no ducting required.

For detailed preparation and installation specifications, refer to installation instructions on web.

Installation





Under-Cabinet Hood Specifications

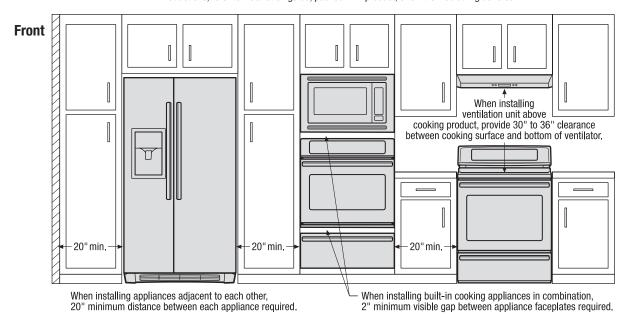
- Product Shipping Weight (Approx.) 14 Lbs.
- Wall-Mount Installation
- · Ventilation system recirculates air inside with no ducting system reauired.
- · Sones Rating Not Rated
- Voltage Rating 120V/60 Hz/15 Amps
- Connected Load (kW Rating) @ 120 Volts = (For use on adequately wired 120V, dedicated circuit having 2-wire service with a separate ground wire. Appliance must be grounded for safe operation.)
- Amps @ 120 Volts = 2.0 Amps
- · Always consult local and national electric codes. Check local building codes for installation requirements, as they may vary per locale.

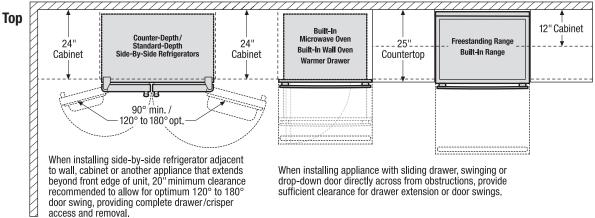
- · Connect vent hood with copper wire only.
- Minimum installation height allowed from bottom of hood to cooking surface is 18" - 24"
- Installation on recessed-bottom cabinets requires attachment of two wood filler strips at each side of recessed area under cabinet.

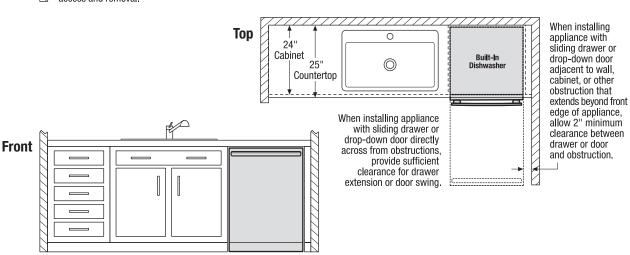
Note: For planning purposes only. Refer to Product Installation Guide on the web at frigidaire.com for detailed instructions.

> Accessories information available on the web at frigidaire.com

Use these dimensions and clearance instructions for planning purposes only. For detailed installation instructions, refer to installation guide, packed with product, or on the web at frigidaire.com.







Use these dimensions and clearance instructions for planning purposes only. For detailed installation instructions, refer to installation guide, packed with product, or on the web at frigidaire.com.

