# FRIGIDAIRE.



# Dishwashers FFBD2411N S/M/W/B



## **Signature Features**

#### **Quiet Dishwasher**

## **Energy Saver Plus Cycle**

Eco-friendly cycle uses less energy without compromising cleaning performance.

## Fits-More™ Capacity

Our large capacity, tall-tub dishwasher fits up to 14 place settings so you can wash even more at once.

## **Energy Saver Dry Option**

No heat dry option.

### 24" Built-In

#### **Product Dimensions**

Height (Adjustable) 33-1/2" - 35" Width 24" Depth (Including Door) 25"

#### More Easy-To-Use Features

#### 2-4-6 Hour Delay Start

Set your dishwasher to run on your schedule.

#### **NSF®** Certified

Sanitize cycle removes 99.9% of common household bacteria.

#### Attractive Stainless Steel Exterior<sup>1</sup>

#### SpaceWise® Silverware Basket

There's a place for all of your silverware in our multi-compartment, removable basket.

#### 5 Wash Cycle Options

#### Ready-Select® Controls

Easily select options with the touch of a button.

#### **High Temperature Wash**

#### **Control Lock Option**

ENERGY STAR® NSF® International Certification





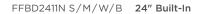
#### Available in:







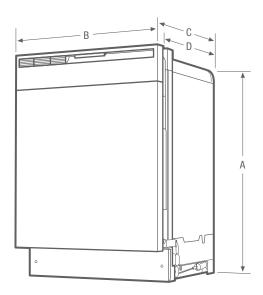
<sup>&</sup>lt;sup>1</sup>Select models only.

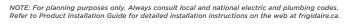


F	R	ı	G	ı		R	F
			$\overline{}$				8

Features	
Control Design	Ready-Select®
Digital Display	
Door Latch	Yes
Stay-Put Door Hinge Design	Yes
Low Rinse-Aid Indicator Light	
Interior Design	Tall Tub
Interior Colour	White
Wash System	Direct Feed
Wash Levels/Wash Speeds	5/1
Sound Package	UltraQuiet™III
Filter	Plastic
Filter Trap	Removable
Soft Food Disposer	Yes
dB Level	55
Drying System	Active Vent
Cycles	
Number of Cycles	5
Heavy	Yes
Normal	Yes
Light	Yes
Delicate	163
Favourite	
China/Crystal	
Rinse Only	Yes
Energy Saver Plus	Yes
Upper Rack Wash Only	163
Cycle Indicator Light	Yes
Control Lock	Yes
	163
Options	
Heat/No Heat Dry	Yes
Hi-Temp Wash	Yes
NSF® Certified Sanitize Rinse	Yes
Delay Start	2-4-6 Hour
Rack System	
Rack Design/Rack Coating	Better Rack System/PV0
Upper Rack -	
Stemware/Champagne Glass Holders	
Fold-Down Tines	
Cup Shelves	
Lower Rack -	
SpaceWise® Silverware Basket	Ultra I
Fold-Down Tines	
Small Items Cover	
Certifications	
	Yes
ENERGY STAR*	Yes
ENERGY STAR* NSF* International Certification	Yes Yes
ENERGY STAR*  NSF* International Certification  Specifications	Yes
ENERGY STAR*  NSF* International Certification  Specifications  Water Inlet Location	Yes  Left Bottom Front
ENERGY STAR*  NSF* International Certification  Specifications  Water Inlet Location  Water Usage (Gallons)	Yes Left Bottom Front 6.0
ENERGY STAR*  NSF* International Certification  Specifications  Water Inlet Location  Water Usage (Gallons)  Water Pressure (PSI)	Yes Left Bottom Front 6.0 20 - 120
ENERGY STAR*  NSF* International Certification  Specifications  Water Inlet Location  Water Usage (Gallons)  Water Pressure (PSI)  Integral Air Gap on Supply	Yes Left Bottom Front 6.0 20 - 120 Yes
ENERGY STAR*  NSF* International Certification  Specifications  Water Inlet Location  Water Usage (Gallons)  Water Pressure (PSI)  Integral Air Gap on Supply  Leveling Legs	Yes Left Bottom Front 6.0 20 - 120 Yes 4
ENERGY STAR*  NSF* International Certification  Specifications  Water Inlet Location  Water Usage (Gallons)  Water Pressure (PSI)  Integral Air Gap on Supply  Leveling Legs  Power Supply Connection Location	Yes  Left Bottom Front 6.0 20 - 120 Yes 4 Right Bottom Front
ENERGY STAR*  NSF* International Certification  Specifications  Water Inlet Location  Water Usage (Gallons)  Water Pressure (PSI)  Integral Air Gap on Supply  Leveling Legs  Power Supply Connection Location  Voltage Rating	Yes  Left Bottom Front 6.0 20 - 120 Yes 4 Right Bottom Front 120V/60 Hz/15A
ENERGY STAR*  NSF* International Certification  Specifications  Water Inlet Location  Water Usage (Gallons)  Water Pressure (PSI)  Integral Air Gap on Supply  Leveling Legs  Power Supply Connection Location  Voltage Rating  Connected Load (kW Rating) @ 120 Volts <sup>1</sup>	Yes  Left Bottom Front 6.0 20 - 120 Yes 4 Right Bottom Front 120V/60 Hz/15A 1.44
ENERGY STAR*  NSF* International Certification  Specifications  Water Inlet Location  Water Usage (Gallons)  Water Pressure (PSI)  Integral Air Gap on Supply  Leveling Legs  Power Supply Connection Location  Voltage Rating  Connected Load (kW Rating) @ 120 Volts¹  Amps @ 120 Volts	Yes  Left Bottom Front 6.0 20 - 120 Yes 4 Right Bottom Front 120V/60 Hz/15A 1.44 10
ENERGY STAR®  NSF® International Certification  Specifications  Water Inlet Location  Water Usage (Gallons)  Water Pressure (PSI)  Integral Air Gap on Supply  Leveling Legs  Power Supply Connection Location  Voltage Rating  Connected Load (kW Rating) @ 120 Volts!	Yes  Left Bottom Front 6.0 20 - 120 Yes 4 Right Bottom Front 120V/60 Hz/15A 1.44

<sup>1</sup>For use on adequately wired 120V, dedicated circuit having 2-wire service with a separate ground wire. Appliance must be grounded for safe operation.







Product Dimensions	
A - Height (Adjustable)	33-1/2" - 35"
B-Width	24"
C-Depth (Including Door)	25"
D-Depth (To Tub Flange)	22-1/2"
Depth with Door Open 90°	49-1/4"

Cutout Dimensions	
Height (Min.)	34-1/4"
Height (Max.)	35-1/4"
Width (Min.)	24"
Depth (Min.)	24"

Accessories information available on the web at **frigidaire.ca**