# FRIGIDAIRE GALLERY.

# Dishwashers FGBD2434P F/W/B



### **Signature Features**



**Quiet Dishwasher** A quiet performance every time so it won't interrupt your time at home.



Effortless™ Dry Get outstanding drying performance with Effortless™ Dry.



Fits-More<sup>™</sup> Capacity Our large capacity, tall-tub dishwasher fits up to 14 place settings so you can wash even more at once.



Built With American Pride Appliances that are high-performing, more accessible, and more innovative than ever — designed, built and engineered in the U.S.A.



### 24" Built-In

### Product Dimensions

Height (Adjustable)	33-1/2"-35"
Width	24"
Depth (Including Door)	25″

### More Easy-To-Use Features

Energy Saver Dry Option No heat dry option.

**2-4-6 Hour Delay Start** Set your dishwasher to run on your schedule.

**Smudge-Proof™ Stainless Steel**<sup>1</sup> Real Stainless Steel with a protective coating reduces fingerprints and smudges so it's easy to clean.

NSF® Certified Sanitize cycle removes 99.9% of common household bacteria.

Multiple-Cycle Option Features easy-to-use cleaning cycle options including Top Rack, Rinse Only and Heavy Wash.

**Express-Select**<sup>®</sup> **Controls** Easily select options with the touch of a button.

**Stay-Put Door** The door that stays put at whatever angle you open it.

Low-Rinse Aid Indicator Light

**High Temperature Wash** 

ENERGY STAR\* NSF\* International Certification



Available in:



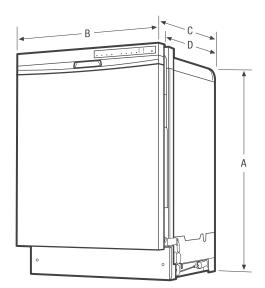


'Select model only.

### **FRIGIDAIRE** GALLERY.

Features	
Control Design	Slimline Express-Select*
Digital Display	
Door Latch/Stay-Put Door Hinge Design	Yes/Yes
Low Rinse-Aid Indicator Light	
Interior Design/Interior Color	Tall Tub/White
Wash System	Direct
Wash Levels/Wash Speeds	5/1
DishSense™ Technology	
AquaSurge™ Technology	
Sound Package	UltraQuiet™ III
Filter/Filter Trap	Plastic/Removable
Soft Food Disposer	Yes
dB Level	55
Drying System	Effortless™ Dry
Cycles	
Number of Cycles	4
Heavy	Yes
Normal	Yes
Light	
Quick	
Favorite	
China Crystal	
Rinse Only	Yes
Energy Saver Plus	163
Upper Rack Wash Only	Yes
Cycle Indicator Light/Control Lock	Yes/Yes
	163/165
Options	
Heat/No Heat Dry	Yes/Yes
Hi-Temp Wash	Yes
NSF® Certified Sanitize Rinse	Yes
Delay Start	2-4-6 Hour
Rack System	
Rack Design	Deluxe
Rack Coating	Nylon TufRacks™
Upper Rack -	
Rack Handles	Yes
Stemware / Champagne Glass Holders	Yes
Fold-Down Tines	163
Cup Shelves	2
Versa-Tray™	-
Adjustable Rack	
Lower Rack -	
SpaceWise* Silverware Basket	Ultra 1
Fold-Down Tines	
Small Items Cover	
Certifications	
ENERGY STAR*	Yes
NSF® International Certification	Yes
Specifications	
Water Inlet Location	Left Bottom Front
Water Usage (Gallons)	4.9 - 8.5
Water Pressure (PSI)	20 - 120
Integral Air Gap on Supply	Yes
Leveling Legs	4
Power Supply Connection Location	Right Bottom Front
Voltage Rating	120V/60Hz/15A
Connected Load (kW Rating)@120 Volts <sup>1</sup>	1.44
Amps @ 120 Volts	10
Shipping Weight (Approx.)	72 Lbs.

<sup>1</sup> For use on adequately wired 120V, dedicated circuit having 2-wire service with a separate ground wire. Appliance must be grounded for safe operation.



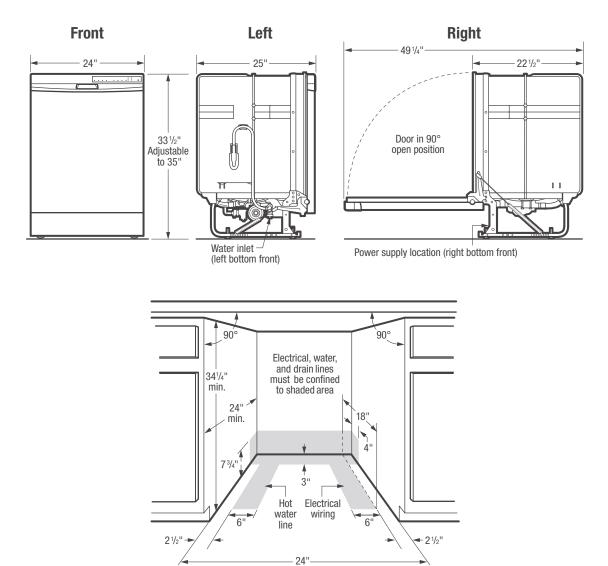
NOTE: For planning purposes only. Always consult local and national electric and plumbing codes. Refer to Product Installation Guide for detailed installation instructions on the web at frigidaire.com.

Product Dimensions		]	Cutout Dimensions	
A - Height (Adjustable)	33-1/2" - 35"		Height (Min.)	34-1/4"
B-Width	24"		Height (Max.)	35″
C-Depth (Including Door)	25″		Width (Min.)	24"
D-Depth (To Tub Flange)	22-1/2"		Depth (Min.)	24"
Depth with Door Open 90°	49-1/4″			

Accessories information available on the web at **frigidaire.com** 

### FRIGIDAIRE

USA • 10200 David Taylor Drive • Charlotte, NC 28262 • 1-800-FRIGIDAIRE • frigidaire.com CANADA • 5855 Terry Fox Way • Mississauga, ON L5V 3E4 • 1-800-265-8352 • frigidaire.ca FGBD2434P 05/14



#### **Dishwasher Specifications**

- Product Shipping Weight (approx.) 72 Lbs.
- Voltage Rating 120V/60 Hz/15 Amps (maximum 20 Amps if connected with disposer)
- Connected Load (kW Rating) @ 120 Volts = 1.44 kW (For use on adequately wired 120V, dedicated circuit having 2-wire service with a separate ground wire. Appliance must be grounded for safe operation.)
- Amps @ 120V = 10 Amps
- Always consult local and national electric & plumbing codes. Meets requirements of ASSE 1006 integral air gap on supply.
- Water Pressure Hot water line to dishwasher must provide between 20 and 120 pounds per square inch (psi) with at least 120° F hot water temperature.
- Make sure location has correct drain, water and electrical outlets to make connections.
- Electrical and water supplies should enter cabinet opening on floor, or through back or side walls, as shown in shaded areas.
- Keep back free of drain, water & electrical supply.

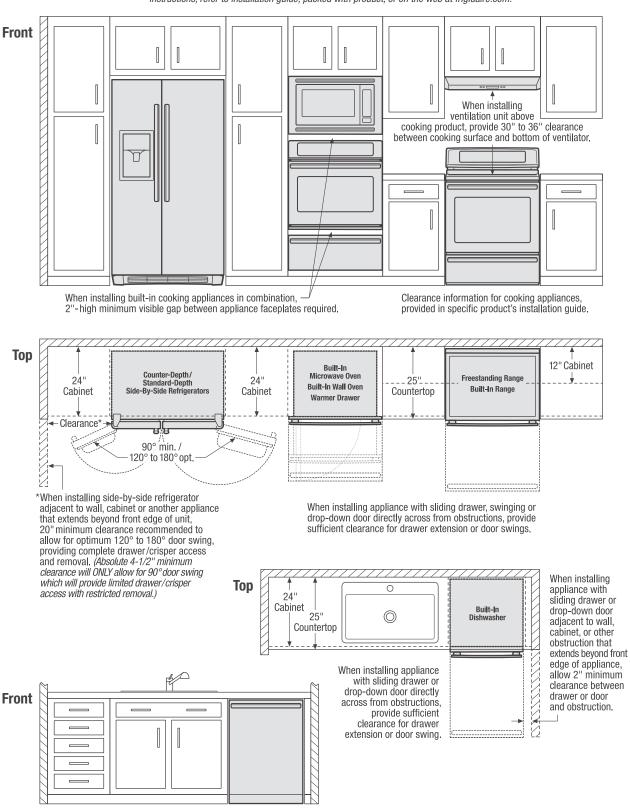
- · Connections preferably located toward left side of dishwasher. Do not cross drain, water or electrical lines in front of motor, blower or frame
- If connecting drain hose to sink trap, local code may require installation of Air Gap Kit (not included).
- · Leveling legs supplied to adjust height.
- When installing adjacent to wall, cabinet or other obstruction that extends beyond front edge of unit, allow 2" minimum clearance between opened door and obstruction
- Floor should be flat and free of obstructions.
- When installing at end of cabinet line, sides and back must be fully enclosed.
- Do not install unit under a cooktop, damage will occur.
- Recommended to seal cabinets, enclosing all sides of dishwasher, including underside of countertop, with oil-based paint or moistureproof polyurethane to prevent possible steam/moisture damage.
- Note: For planning purposes only. Refer to Product Installation Guide on the web at frigidaire.com for detailed instructions.



### FRIGIDAIRE

USA • 10200 David Taylor Drive • Charlotte, NC 28262 • 1-800-FRIGIDAIRE • frigidaire.com CANADA • 5855 Terry Fox Way • Mississauga, ON L5V 3E4 • 1-800-265-8352 • frigidaire.ca FGBD2434P 05/14

## **General Installation Guidelines**



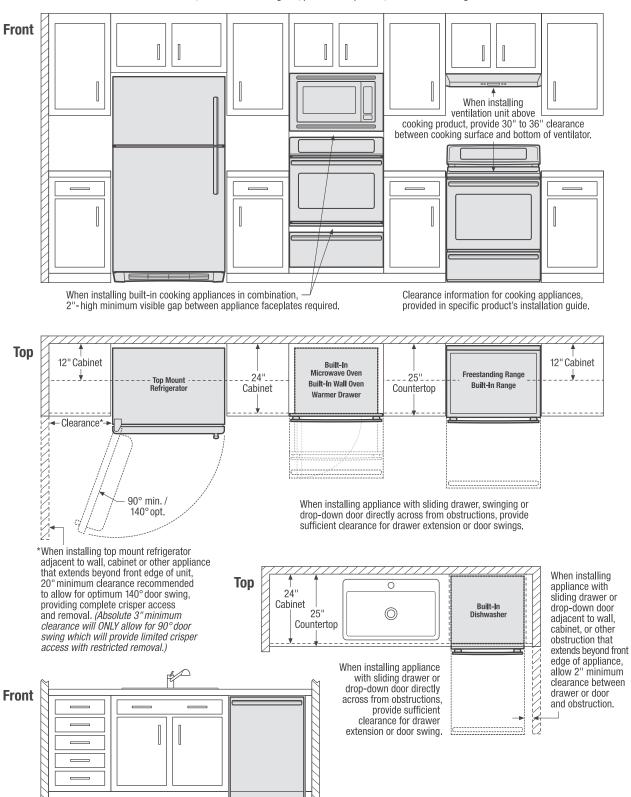
Use these dimensions and clearance instructions for planning purposes only. For detailed installation instructions, refer to installation guide, packed with product, or on the web at frigidaire.com.

#### **FRIGIDAIRE**

USA • 10200 David Taylor Drive • Charlotte, NC 28262 • 1-800-FRIGIDAIRE • frigidaire.com CANADA • 5855 Terry Fox Way • Mississauga, ON L5V 3E4 • 1-800-265-8352 • frigidaire.ca

### FRIGIDAIRE

## **General Installation Guidelines**

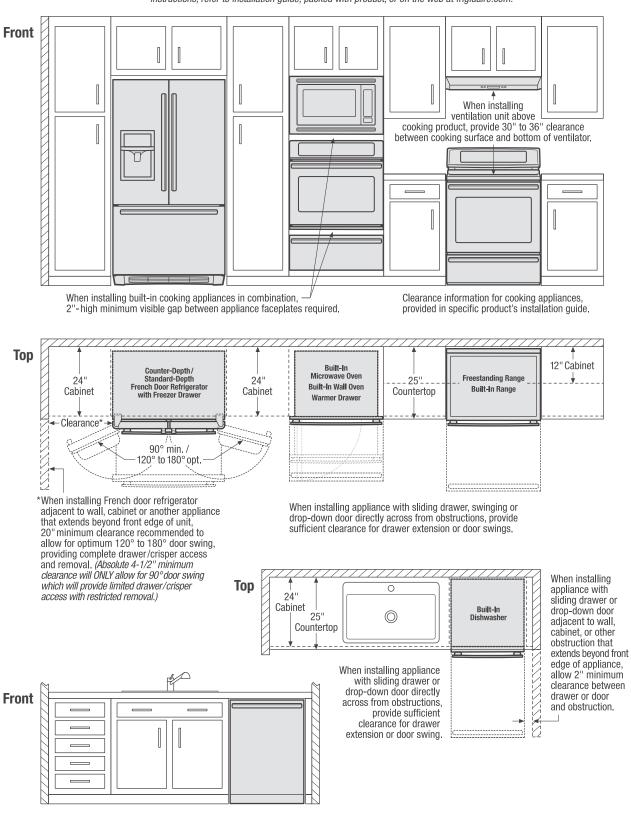


Use these dimensions and clearance instructions for planning purposes only. For detailed installation instructions, refer to installation guide, packed with product, or on the web at frigidaire.com.

#### **FRIGIDAIRE**

USA • 10200 David Taylor Drive • Charlotte, NC 28262 • 1-800-FRIGIDAIRE • frigidaire.com CANADA • 5855 Terry Fox Way • Mississauga, ON L5V 3E4 • 1-800-265-8352 • frigidaire.ca

## **General Installation Guidelines**



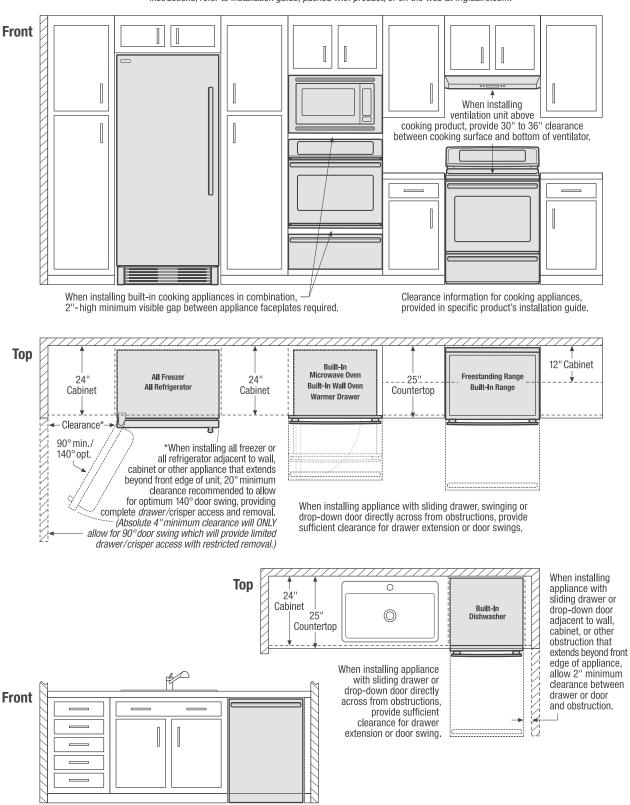
Use these dimensions and clearance instructions for planning purposes only. For detailed installation instructions, refer to installation guide, packed with product, or on the web at frigidaire.com.

#### FRIGID∆IRE

USA • 10200 David Taylor Drive • Charlotte, NC 28262 • 1-800-FRIGIDAIRE • frigidaire.com CANADA • 5855 Terry Fox Way • Mississauga, ON L5V 3E4 • 1-800-265-8352 • frigidaire.ca

## **General Installation Guidelines**

with All Refrigerator or All Freezer



Use these dimensions and clearance instructions for planning purposes only. For detailed installation instructions, refer to installation guide, packed with product, or on the web at frigidaire.com.

#### **FRIGIDAIRE**

USA • 10200 David Taylor Drive • Charlotte, NC 28262 • 1-800-FRIGIDAIRE • frigidaire.com CANADA • 5855 Terry Fox Way • Mississauga, ON L5V 3E4 • 1-800-265-8352 • frigidaire.ca

Specifications subject to change.