# FRIGIDAIRE GALLERY.

# Dishwashers FGHD2465N F/W/B



#### **Signature Features**



Excellent Cleaning Performance Exclusive OrbitClean™ Technology provides 4 times better water coverage and a clean no other dishwasher can beat.<sup>1</sup>



Quietest Dishwasher in Its Class<sup>3</sup> Quietest dishwasher, so it won't interrupt your time at home.



**Best Drying Performance**<sup>2</sup> With SaharaDry<sup>T</sup>, there's no need to towel-dry before putting dishes away.



DishSense™ Technology Sensors select the cycle for you based on your cleaning needs.



### 24" Built-In

#### Product Dimensions

Height (Adjustable)	33-1/2"-35"
Width	24"
Depth (Including Door)	25″

#### More Easy-To-Use Features

#### Built With American Pride

Appliances that are high-performing, more accessible, and more innovative than ever — designed, built and engineered in the U.S.A.

#### Fits-More<sup>™</sup> Capacity

Our large capacity, tall-tub dishwasher fits up to 14 place settings so you can wash even more at once.

Energy Saver Plus Cycle

Eco-friendly cycle uses less energy without compromising cleaning performance.

Energy Saver Dry Option No heat dry option.

#### Quick Clean

Clean dishes faster with Quick Clean.

### SpaceWise® Organization System

Our SpaceWise® Organization System features adjustable racks and the Largest Silverware Basket<sup>4</sup> so there's a place for virtually anything.

Most Adaptable Delay Start 1 to 24-hour options.

Smudge-Proof<sup>™</sup> Stainless Steel<sup>5</sup> Reduces fingerprints and smudges so it's easy to clean.

#### NSF<sup>®</sup> Certified

Sanitize cycle removes 99.9% of common household bacteria.

ENERGY STAR\* NSF\* International Certification



Available in:



<sup>1</sup>Than a traditional lower spray arm.

<sup>2</sup>Based on industry drying tests using SaharaDry™ (March 2012). <sup>3</sup>In its class based on published manufacturer specifications for similar MSRP models (March 2012).

specifications for similar MSRP models (March 2012). <sup>4</sup>Among leading brands. <sup>5</sup>Select models only.

### **FRIGIDAIRE** GALLERY.

Features	
Control Design	Fully-Integrated Express-Select*
Digital Display	Yes
Door Latch/Stay-Put Door Hinge Design	Yes/Yes
Low Rinse-Aid Indicator Light	Yes
Interior Design/Interior Color	Tall Tub/GraniteGrey™
Wash System	OrbitClean™ Technology
Wash Levels/Wash Speeds	5/5
DishSense™ Technology	Yes
AquaSurge™ Technology	Yes
Sound Package	UltraQuiet™ Plus
Filter/Filter Trap	S. Steel/Removable
Soft Food Disposer	Yes
dB Level	53
Drying System	SaharaDry™
Cycles	
Number of Cycles	7
PowerPlus® (Heavy)	Yes
Normal	Yes
Light	
Quick	Yes
Favorite	Yes
China Crystal	
Rinse Only	Yes
Energy Saver Plus	Yes
Upper Rack Wash Only	Yes
Cycle Indicator Light/Control Lock	No/Yes
Options	
Heat/No Heat Dry	Yes/Yes
Hi-Temp Wash	Yes
NSF <sup>®</sup> Certified Sanitize Rinse	Yes
Delay Start	1-24 Hour
Rack System	
Rack Design	Premium
Rack Coating	Nylon TufRacks™
Upper Rack -	
Rack Handles	Yes
Stemware/Champagne Glass Holders	Yes
Fold-Down Tines	Yes
Cup Shelves	2
	2
Versa-Tray™	
Adjustable Rack	Yes
Lower Rack -	7 0
SpaceWise* Silverware Basket	3-Piece Split
Fold-Down Tines	2 Full Rows
Small Items Cover	2
Certifications	
ENERGY STAR*	Yes
NSF® International Certification	Yes
Specifications	
Water Inlet Location	Left Bottom Front
Water Usage (Gallons)	4.9 - 8.5
Water Pressure (PSI)	20 - 120
Integral Air Gap on Supply	Yes
Leveling Legs Power Supply Connection Location	4 Diabt Dattara Frant
	Right Bottom Front
Voltage Rating	120V/60Hz/15A
Voltage Rating Connected Load (kW Rating)@120 Volts <sup>1</sup>	1.44
Voltage Rating	

D. A A

R

С

.

NOTE: For planning purposes only. Always consult local and national electric and plumbing codes. Refer to Product Installation Guide for detailed installation instructions on the web at frigidaire.com.

c UL us
Meets requirements of ASSE 1006

Product Dimensions		Cutout
A - Height (Adjustable)	33-1/2"-35"	Height (N
B-Width	24"	Height (N
C-Depth (Including Door)	25″	Width (N
D - Depth (To Tub Flange)	22-1/2"	Depth (N
Depth with Door Open 90°	49-1/4"	

	Cutout Dimensions	
5″	Height (Min.)	34-1/4"
	Height (Max.)	35-1/4"
	Width (Min.)	24"
	Depth (Min.)	24"

<sup>1</sup>For use on adequately wired 120V, dedicated circuit having 2-wire service with a separate ground wire. Appliance must be grounded for safe operation.

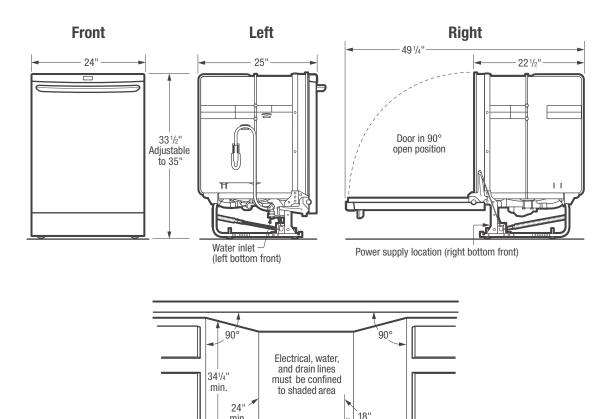
FRIGIDAIRE.

USA • 10200 David Taylor Drive • Charlotte, NC 28262 • 1-800-FRIGIDAIRE • frigidaire.com CANADA • 5855 Terry Fox Way • Mississauga, ON L5V 3E4 • 1-800-265-8352 • frigidaire.ca FGHD2465N 05/14

© 2014 Electrolux Home Products, Inc.

Accessories information available on the web at **frigidaire.com** 

Specifications subject to change.



3.

24'

Flectrical

wiring

Hot

water

line

min.

6

73

21/2"

#### **Dishwasher Specifications**

- Product Shipping Weight (approx.) 83 Lbs.
- Voltage Rating 120V/60 Hz/15 Amps (maximum 20 Amps if connected with disposer)
- Connected Load (kW Rating) @ 120 Volts = 1.44 kW (For use on adequately wired 120V, dedicated circuit having 2-wire service with a separate ground wire. Appliance must be grounded for safe operation.)
- Amps @ 120V = 10 Amps
- Always consult local and national electric & plumbing codes. Meets requirements of ASSE 1006 integral air gap on supply.
- Water Pressure Hot water line to dishwasher must provide between 20 and 120 pounds per square inch (psi) with at least 120° F hot water temperature.
- Make sure location has correct drain, water and electrical outlets to make connections.
- Electrical and water supplies should enter cabinet opening on floor, or through back or side walls, as shown in shaded areas.
- Keep back free of drain, water & electrical supply.

- · Connections preferably located toward left side of dishwasher. Do not cross drain, water or electrical lines in front of motor, blower or frame
- If connecting drain hose to sink trap, local code may require installation of Air Gap Kit (not included).
- · Leveling legs supplied to adjust height.

Δ

6

- When installing adjacent to wall, cabinet or other obstruction that extends beyond front edge of unit, allow 2" minimum clearance between opened door and obstruction.
- Floor should be flat and free of obstructions.

21/2"

- When installing at end of cabinet line, sides and back must be fully enclosed.
- Do not install unit under a cooktop, damage will occur.
- Recommended to seal cabinets, enclosing all sides of dishwasher, including underside of countertop, with oil-based paint or moistureproof polyurethane to prevent possible steam/moisture damage.
- Note: For planning purposes only. Refer to Product Installation Guide on the web at frigidaire.com for detailed instructions.

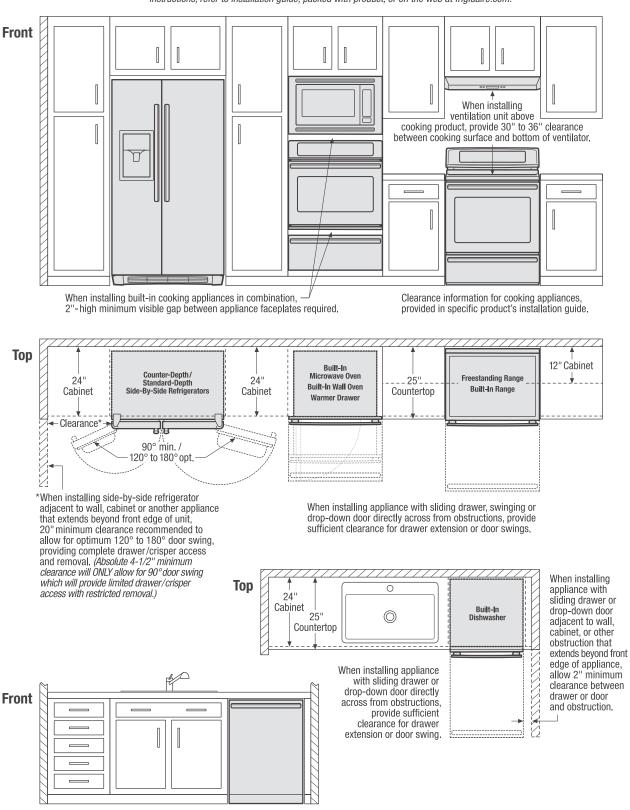


#### FRIGIDAIRE

USA • 10200 David Taylor Drive • Charlotte, NC 28262 • 1-800-FRIGIDAIRE • frigidaire.com CANADA • 5855 Terry Fox Way • Mississauga, ON L5V 3E4 • 1-800-265-8352 • frigidaire.ca FGHD2465N 05/14

ecification subject to change.

# **General Installation Guidelines**



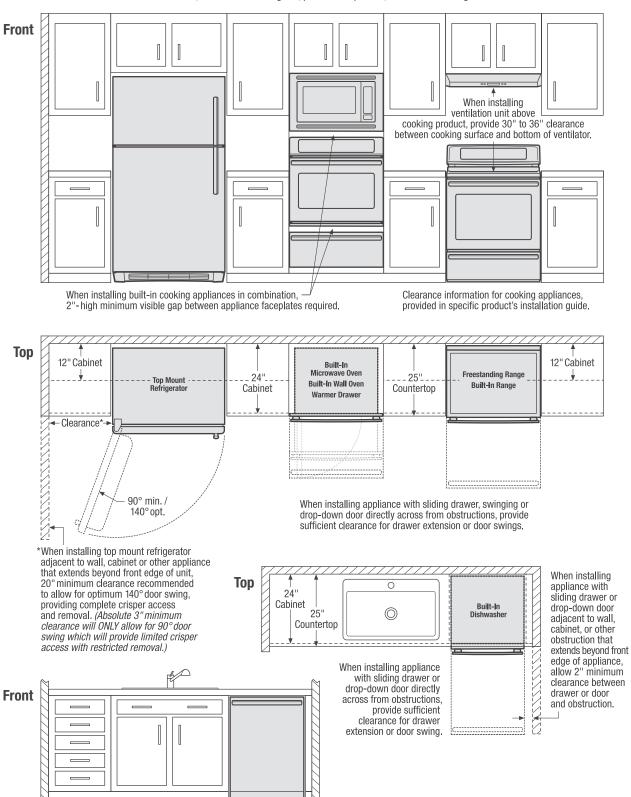
Use these dimensions and clearance instructions for planning purposes only. For detailed installation instructions, refer to installation guide, packed with product, or on the web at frigidaire.com.

#### **FRIGIDAIRE**

USA • 10200 David Taylor Drive • Charlotte, NC 28262 • 1-800-FRIGIDAIRE • frigidaire.com CANADA • 5855 Terry Fox Way • Mississauga, ON L5V 3E4 • 1-800-265-8352 • frigidaire.ca

### FRIGIDAIRE

# **General Installation Guidelines**

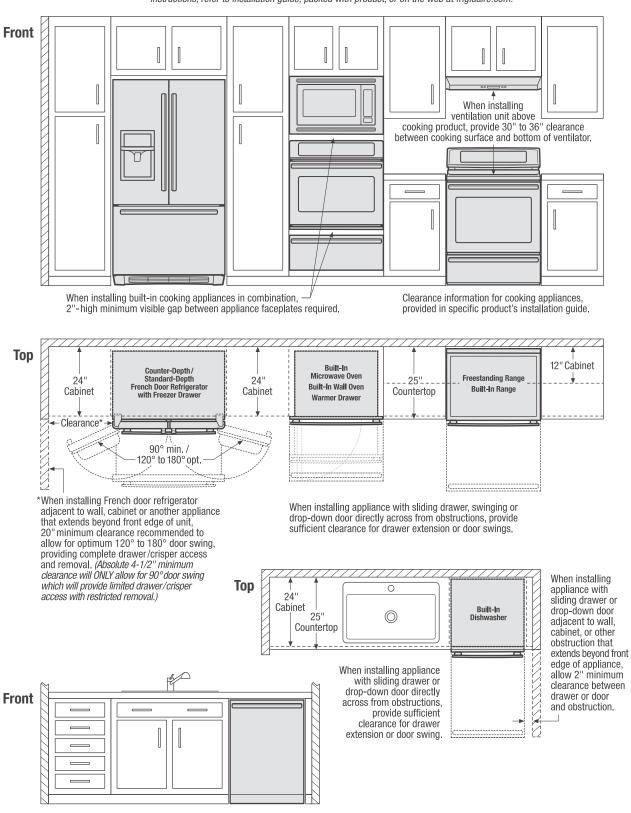


Use these dimensions and clearance instructions for planning purposes only. For detailed installation instructions, refer to installation guide, packed with product, or on the web at frigidaire.com.

#### **FRIGIDAIRE**

USA • 10200 David Taylor Drive • Charlotte, NC 28262 • 1-800-FRIGIDAIRE • frigidaire.com CANADA • 5855 Terry Fox Way • Mississauga, ON L5V 3E4 • 1-800-265-8352 • frigidaire.ca

## **General Installation Guidelines**



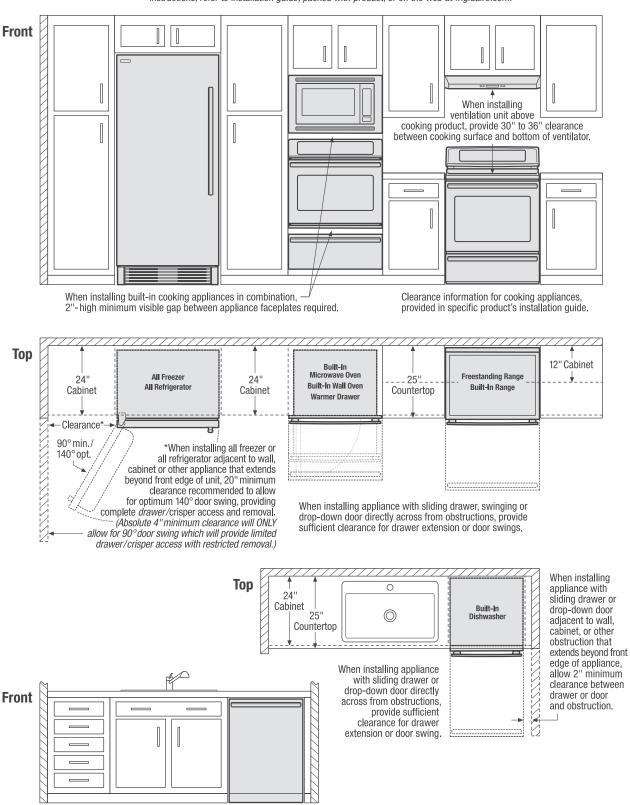
Use these dimensions and clearance instructions for planning purposes only. For detailed installation instructions, refer to installation guide, packed with product, or on the web at frigidaire.com.

#### FRIGID∆IRE

USA • 10200 David Taylor Drive • Charlotte, NC 28262 • 1-800-FRIGIDAIRE • frigidaire.com CANADA • 5855 Terry Fox Way • Mississauga, ON L5V 3E4 • 1-800-265-8352 • frigidaire.ca

# **General Installation Guidelines**

with All Refrigerator or All Freezer



Use these dimensions and clearance instructions for planning purposes only. For detailed installation instructions, refer to installation guide, packed with product, or on the web at frigidaire.com.

#### **FRIGIDAIRE**

USA • 10200 David Taylor Drive • Charlotte, NC 28262 • 1-800-FRIGIDAIRE • frigidaire.com CANADA • 5855 Terry Fox Way • Mississauga, ON L5V 3E4 • 1-800-265-8352 • frigidaire.ca

Specifications subject to change.