FRIGIDAIRE GALLERY



Dishwashers

FGHD2472P F/W/B



Signature Features



Excellent Drying PerformanceGet outstanding drying performance with Effortless™ Dry.



DishSense™ TechnologySensors select the cycle for you based on your cleaning needs.



Excellent Wash System
Our stainless steel spray arm and
dual filtration system gives you a
thoroughly clean wash every time.



Fits-More™ Capacity
Our large capacity, tall-tub dishwasher fits up to 14 place settings so you can wash even more at once.

24" Built-In

Product Dimensions

 Height (Adjustable)
 34" - 35"

 Width
 24"

 Depth (Including Door)
 25"

More Easy-To-Use Features

Stainless Steel Interior

Premium stainless steel interior for maximum durability.

Energy Saver Plus Cycle

Eco-friendly cycle uses less energy without compromising cleaning performance.

Energy Saver Dry Option

No heat dry option.

SpaceWise® Organization System

Our SpaceWise® Organization System features adjustable racks and the Largest Silverware Basket¹ so there's a place for virtually anything.

Delay Start

Set your dishwasher to run on your schedule.

Smudge-Proof Stainless Steel²

Reduces fingerprints and smudges so it's easy to clean.

NSF® Certified

Sanitize cycle removes 99.9% of common household bacteria.

Largest Silverware Basket¹

There's room for over 180 items in our multi-compartment silverware basket.

SpaceWise® Adjustable Upper Dish Rack

Flexible racking system lets you adjust the top rack to fit taller items.

ENERGY STAR*

NSF* International Certification





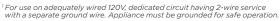
Available in:

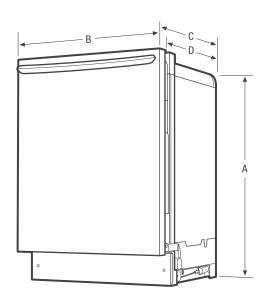


¹ Among leading brands. ² Select models only.



Features		
Control Design	Fully-Integrated Express-Select®	
Digital Display	Yes	
Door Latch/Stay-Put Door Hinge Design	Yes/Yes	
Low Rinse-Aid Indicator Light	Yes	
Interior Design/Interior Color	Tall Tub/Stainless Stee	
Wash System	Direct	
Wash Levels/Wash Speeds	5/1	
DishSense™ Technology	Yes	
AquaSurge™ Technology		
Sound Package	SilentDesign™	
Filter/Filter Trap	S. Steel/Removable	
Soft Food Disposer	Yes	
dB Level	51	
Drying System (Fan Assisted)	Effortless™ Dry	
Cycles		
Number of Cycles	6	
Heavy	Yes	
Normal	Yes	
Light	Yes	
Quick		
Favorite		
China Crystal	Yes	
Rinse Only	Yes	
Energy Saver Plus	Yes	
Upper Rack Wash Only		
Cycle Indicator Light/Control Lock	No/Yes	
Options		
Heat/No Heat Dry	Yes	
Hi-Temp Wash	Yes	
NSF® Certified Sanitize Rinse	Yes	
Delay Start	1-24 Hour	
Rack System		
Rack Design	Maximum	
Rack Coating	Nylon TufRacks™	
Upper Rack -	Nyion fundeks	
Rack Handles	Yes	
Stemware/Champagne Glass Holders	Yes	
Fold-Down Tines	Yes	
Cup Shelves	2	
Utensil Tray	2	
Adjustable Rack Height	Yes	
Lower Rack -	.00	
SpaceWise* Silverware Basket	3-Piece Split	
Fold-Down Tines	2 Full Rows	
Small Items Cover	3	
Certifications		
ENERGY STAR*	Vos	
NSF® International Certification	Yes	
Specifications	-	
·	Laft Dathara Frank	
Water Inlet Location	Left Bottom Front	
Water Usage (Gallons)	4.9 - 8.5	
Water Pressure (PSI)	20 - 120	
Integral Air Gap on Supply	Yes	
Leveling Legs	4	
Power Supply Connection Location	Right Bottom Front	
Voltage Rating	120V/60Hz/15A	
Connected Load (kW Rating) @ 120 Volts ¹	1.44	
Amps @ 120 Volts	10	
Shipping Weight (Approx.)	83 Lbs.	







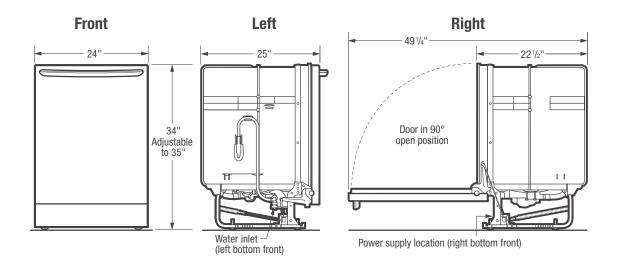
NOTE: For planning purposes only. Always consult local and national electric and plumbing codes. Refer to Product Installation Guide for detailed installation instructions on the web at frigidaire.com.

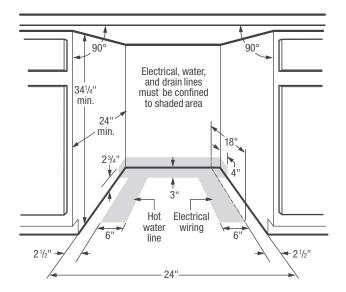
34"-35"
24"
25"
22-1/2"
49-1/4"

Cutout Dimensions	
Height (Min.)	34-1/4"
Height (Max.)	35-1/4"
Width (Min.)	24"
Depth (Min.)	24"

Accessories information available on the web at **frigidaire.com**







Dishwasher Specifications

- Product Shipping Weight (approx.) 83 Lbs.
- Voltage Rating 120V/60 Hz/15 Amps (maximum 20 Amps if connected with disposer)
- Connected Load (kW Rating) @ 120 Volts = 1.44 kW (For use on adequately wired 120V, dedicated circuit having 2-wire service with a separate ground wire. Appliance must be grounded for safe operation.)
- Amps @ 120V = 10 Amps
- Always consult local and national electric & plumbing codes. Meets requirements of ASSE 1006—integral air gap on supply.
- Water Pressure Hot water line to dishwasher must provide between 20 and 120 pounds per square inch (psi) with at least 120°F hot water temperature.
- Make sure location has correct drain, water and electrical outlets to make connections.
- Electrical and water supplies should enter cabinet opening on floor, or through back or side walls, as shown in shaded areas.
- Keep back free of drain, water & electrical supply.

- Connections preferably located toward left side of dishwasher.
 Do not cross drain, water or electrical lines in front of motor, blower or frame
- If connecting drain hose to sink trap, local code may require installation of Air Gap Kit (not included).
- Leveling legs supplied to adjust height.
- When installing adjacent to wall, cabinet or other obstruction that extends beyond front edge of unit, allow 2" minimum clearance between opened door and obstruction.
- Floor should be flat and free of obstructions.
- When installing at end of cabinet line, sides and back must be fully enclosed.
- Do not install unit under a cooktop, damage will occur.
- Recommended to seal cabinets, enclosing all sides of dishwasher, including underside of countertop, with oil-based paint or moistureproof polyurethane to prevent possible steam/moisture damage.

Note: For planning purposes only. Refer to Product Installation Guide on the web at frigidaire.com for detailed instructions.

