FRIGIDAIRE

affinity.

Front Load Washer

FAFW3921N W



Optional SpaceWise® Pedestal Drawer Shown

Most Efficient 2013 ENERGYSTAR WWW.energystar.gov

Signature Features



Fastest Full Load Wash¹ Wash a full load the fastest. With Quick Wash, a full load is finished in just 25 minutes.



Energy Saver OptionOption further reduces energy use up



ENERGY STAR® Most Efficient² Recognized as the Most Efficient of ENERGY STAR® in 2013.



TimeWise® Technology

TimeWise® technology ensures wash time equals dry time — so you don't wait for clothes to dry.



7 Wash Cycles 3.7 Cu. Ft. D.O.E.

Product Dimensions

 Height
 36"

 Width
 27"

 Depth
 30-5/16"

More Easy To Use Features

NSF® Certified Allergen Cycle Removes up to 95% of allergens.

Vibration Control System

Advanced vibration control keeps even oversized loads balanced for smooth, quiet operation. Ideal for second floor installation.

Express-Select® Controls

Easily select options and cycles with the touch of a button.

Fresh Water Rinse Option

An additional rinse cycle uses advanced rinse technology to effectively reduce detergents and additives.

SilentDesign™

Designed for quiet operation.

Stay-Fresh™ Door Seal

Optional Pedestal Drawer

Most Installation Options in its Class

ENERGY STAR* Most Efficient² NSF* International Certification



Available in:



¹Based on AHAM standard for 8 lb. load for various load compositions/Quick Cycle selected. ²Recognized as the Most Efficient of ENERGY STAR* in 2013.

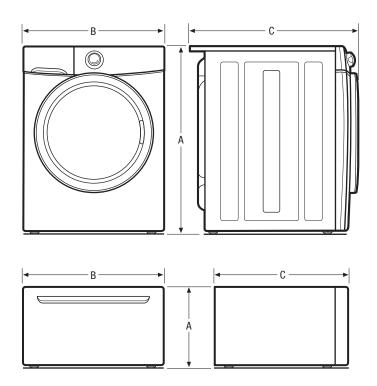
³Based on a 15.8 lb. load as tested per D.O.E. Protocol 10CFR430, subpart B, App. J, cl.3.1.

FAFW3921N W **3.7 Cu. Ft. D.O.E.**

affinity.

Features	
Total Capacity D.O.E. (Cu.Ft.)	3.7
Controls	Express-Select*
Washer Drum Interior	Stainless Steel
Lifetime Warranty Tub	Yes
Interior Light / Door Trim	No/Color-Coordinated
Vibration Control System	Yes
Advanced Rinse Technology	Yes
TimeWise* Technology	Yes
Ready Clean™/Ready Steam™	
Fresh Water Rinse Option	Yes
Stay-Fresh™ Door Seal	Yes
Automatic Temperature Control	Yes
Automatic Water Level Adjustments	100
Auto Prewash Detergent Dispenser	
Auto Bleach Dispenser	Yes
Auto Detergent Dispenser	Yes
Auto Betergent Dispenser Auto Fabric Softener Dispenser	Yes
Time Remaining Indicator	
<u> </u>	Yes
Cycle Status Lights Cycle Signal 'On/Off'	Yes Chime/Yes
	Crimie/ res
Cycle Signal Volume Control	V
Door Lock Indicator Light	Yes
Control Lock/Stay Put Door	Yes/Yes
Start/Pause/Cancel Buttons	Yes
Energy Saver Option	Yes
Delay Start	Up to 14 Hours
Integral Water Heater	Yes, 1000 Watts
Tumble Speed (RPM)	Variable
Spin Speed (Maximum RPM)	1200
Sound Package	SilentDesign™
Adjustable Leveling Legs	Yes
Cycles	
Wash Cycles/Specialty Cycles	7/0
Options	
Water Temperature Selections	5
· · · · · · · · · · · · · · · · · · ·	
Mater Levels	
Water Levels	Automatic/Max Fill
Spin Speed/Soil Level Selections	5/3
	<u> </u>
Spin Speed/Soil Level Selections	<u> </u>
Spin Speed/Soil Level Selections Allergen	<u> </u>
Spin Speed/Soil Level Selections Allergen Optional Accessories	5/3
Spin Speed/Soil Level Selections Allergen Optional Accessories Dryer Stacking Kit	5/3
Spin Speed/Soil Level Selections Allergen Optional Accessories Dryer Stacking Kit 15" Frigidaire Affinity* Pedestal Drawers	5/3
Spin Speed/Soil Level Selections Allergen Optional Accessories Dryer Stacking Kit 15" Frigidaire Affinity* Pedestal Drawers Classic Red (R)	5/3
Spin Speed/Soil Level Selections Allergen Optional Accessories Dryer Stacking Kit 15" Frigidaire Affinity* Pedestal Drawers Classic Red (R) Classic Silver (A)	5/3 PN# STACKIT4X
Spin Speed/Soil Level Selections Allergen Optional Accessories Dryer Stacking Kit 15" Frigidaire Affinity* Pedestal Drawers Classic Red (R) Classic Silver (A) Classic White (W)	5/3 PN# STACKIT4X (W) PN# CFPWD15W
Spin Speed/Soil Level Selections Allergen Optional Accessories Dryer Stacking Kit 15" Frigidaire Affinity* Pedestal Drawers Classic Red (R) Classic Silver (A) Classic White (W) Mobile Home Installation Kit Drain Hose Extension Kit	5/3 PN# STACKIT4X (W) PN# CFPWD15W PN# 137067200
Spin Speed/Soil Level Selections Allergen Optional Accessories Dryer Stacking Kit 15" Frigidaire Affinity* Pedestal Drawers Classic Red (R) Classic Silver (A) Classic White (W) Mobile Home Installation Kit Drain Hose Extension Kit Certifications	5/3 PN# STACKIT4X (W) PN# CFPWD15W PN# 137067200 PN# 137098000
Spin Speed/Soil Level Selections Allergen Optional Accessories Dryer Stacking Kit 15" Frigidaire Affinity* Pedestal Drawers Classic Red (R) Classic Silver (A) Classic White (W) Mobile Home Installation Kit Drain Hose Extension Kit Certifications ENERGY STAR* Most Efficient¹	5/3 PN# STACKIT4X (W) PN# CFPWD15W PN# 137067200 PN# 137098000
Spin Speed/Soil Level Selections Allergen Optional Accessories Dryer Stacking Kit 15" Frigidaire Affinity* Pedestal Drawers Classic Red (R) Classic Silver (A) Classic White (W) Mobile Home Installation Kit Drain Hose Extension Kit Certifications ENERGY STAR* Most Efficient¹ NSF* Certified Sanitize/Allergen	5/3 PN# STACKIT4X (W) PN# CFPWD15W PN# 137067200 PN# 137098000
Spin Speed/Soil Level Selections Allergen Optional Accessories Dryer Stacking Kit 15" Frigidaire Affinity* Pedestal Drawers Classic Red (R) Classic Silver (A) Classic White (W) Mobile Home Installation Kit Drain Hose Extension Kit Certifications ENERGY STAR* Most Efficient¹	5/3 PN# STACKIT4X (W) PN# CFPWD15W PN# 137067200 PN# 137098000
Spin Speed/Soil Level Selections Allergen Optional Accessories Dryer Stacking Kit 15" Frigidaire Affinity* Pedestal Drawers Classic Red (R) Classic Silver (A) Classic White (W) Mobile Home Installation Kit Drain Hose Extension Kit Certifications ENERGY STAR* Most Efficient¹ NSF* Certified Sanitize/Allergen	5/3 PN# STACKIT4X (W) PN# CFPWD15W PN# 137067200 PN# 137098000
Spin Speed/Soil Level Selections Allergen Optional Accessories Dryer Stacking Kit 15" Frigidaire Affinity* Pedestal Drawers Classic Red (R) Classic Silver (A) Classic White (W) Mobile Home Installation Kit Drain Hose Extension Kit Certifications ENERGY STAR* Most Efficient¹ NSF* Certified Sanitize/Allergen Specifications	5/3 PN# STACKIT4X (W) PN# CFPWD15W PN# 137067200 PN# 137098000 Yes Yes/Yes
Spin Speed/Soil Level Selections Allergen Optional Accessories Dryer Stacking Kit 15" Frigidaire Affinity* Pedestal Drawers Classic Red (R) Classic Silver (A) Classic White (W) Mobile Home Installation Kit Drain Hose Extension Kit Certifications ENERGY STAR* Most Efficient¹ NSF* Certified Sanitize/Allergen Specifications Power Supply Connection Location	5/3 PN# STACKIT4X (W) PN# CFPWD15W PN# 137067200 PN# 137098000 Yes Yes/Yes Right Top Rear
Spin Speed/Soil Level Selections Allergen Optional Accessories Dryer Stacking Kit 15" Frigidaire Affinity* Pedestal Drawers Classic Red (R) Classic Silver (A) Classic White (W) Mobile Home Installation Kit Drain Hose Extension Kit Certifications ENERGY STAR* Most Efficient¹ NSF* Certified Sanitize/Allergen Specifications Power Supply Connection Location Water Inlet Connection Location	5/3 PN# STACKIT4X (W) PN# CFPWD15W PN# 137067200 PN# 137098000 Yes Yes/Yes Right Top Rear Left Top Rear
Spin Speed/Soil Level Selections Allergen Optional Accessories Dryer Stacking Kit 15" Frigidaire Affinity* Pedestal Drawers Classic Red (R) Classic Silver (A) Classic White (W) Mobile Home Installation Kit Drain Hose Extension Kit Certifications ENERGY STAR* Most Efficient¹ NSF* Certified Sanitize/Allergen Specifications Power Supply Connection Location Water Inlet Connection Location Voltage Rating	5/3 PN# STACKIT4X (W) PN# CFPWD15W PN# 137067200 PN# 137098000 Yes Yes/Yes Right Top Rear Left Top Rear 120V/60Hz/15A
Spin Speed/Soil Level Selections Allergen Optional Accessories Dryer Stacking Kit 15" Frigidaire Affinity* Pedestal Drawers Classic Red (R) Classic Silver (A) Classic White (W) Mobile Home Installation Kit Drain Hose Extension Kit Certifications ENERGY STAR* Most Efficient¹ NSF* Certified Sanitize/Allergen Specifications Power Supply Connection Location Water Inlet Connection Location Voltage Rating Connected Load (kW Rating) @ 120 Volts²	5/3 PN# STACKIT4X (W) PN# CFPWD15W PN# 137067200 PN# 137098000 Yes Yes/Yes Right Top Rear Left Top Rear 120V/60Hz/15A 1.1

 $^{1}\!Recognized$ as the Most Efficient of ENERGY STAR* in 2013.



NOTE: For planning purposes only. Always consult local and national electric and plumbing codes. Refer to Product Installation Guide for detailed installation instructions on the web at frigidaire.com.



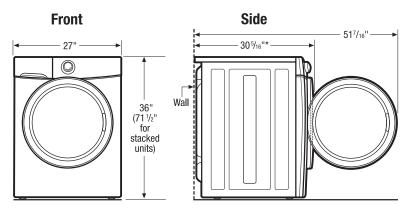
Product Dimensions	
A-Height (Single)	36"
Height (Stacked)	71-1/2"
B-Width	27"
C-Depth	30-5/16"
Depth with Door Open 90°	51-7/16"
Pedestal Dimensions	
A-Height	15-1/4"
B-Width	27"
C-Depth	26-1/2"
Depth with Drawer Fully Extended	42-1/2"

Accessories information available on the web at **frigidaire.com**

²For use on adequately wired 120V, dedicated circuit having 2-wire service with a separate ground wire. Appliance must be grounded for safe operation.

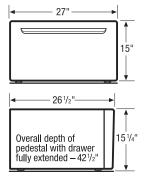
FAFW3921N W **3.7 Cu. Ft. D.O.E.**

affinity.



120V H/C Power Water Drain cord inlets hose

Rear



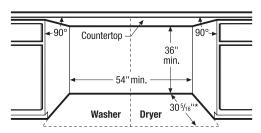
15" Drawer Pedestal Installation

Elevates washer height to 511/4". For detailed pedestal installation, refer to instructions included with pedestal or on web.

Note: Pedestal Installation requires modified utility hookup locations. For details, refer to Product Installation Guide on web.

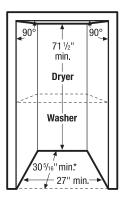
Built-In Installations

For built-in installations, NO minimum clearance required around sides or backs of units. For closet installation, allow additional 1" clearance between fronts of units and door, Location of plumbing, exhaust and utility hookups MUST be considered in built-in installations. For additional installation details, refer to Product Installation Guides on web.



Side-by-Side Units in Under-Counter Installation Can be installed with standard countertop and/or cabinetry,

* To achieve minimal installation depth dimensions, dryer MUST be vented straight back. For installation with quick-turn 90° elbow, refer to Product Installation Guide on web for approximate clearances incurred with multi-directional exhausting options in freestanding, pedestal-mounted, or stacked installation.



Stacked Units in Recessed or Closet Installation

For detailed stacked installation, refer to instructions included with Stacking Kit or on web. **Note:** Stacked installation requires modified utility hookup locations for dryer. For details, refer to Product Installation Guide on web.

Front Load Washer Specifications

- Product Shipping Weight (approx.) 222 Lbs.
- An electrical supply with grounded three-prong receptacle is required. The power supply circuit must be installed in accordance with current edition of National Electrical Code (ANSI/NFPA 70) and local codes & ordinances. (Do not use same circuit as dryer.)
- · Voltage Rating 120V/60 Hz/15 Amps
- Amps @ 120 Volts = 10 Amps
- Equipped with 120V 3-wire power supply cord, approx. 60" long.
- Always consult local and national electric & plumbing codes.
- To maximize detergent effectiveness, ambient temperature should never be below 60° F.
- Can be installed alone, with or without optional 15" Drawer Pedestal, or stacked below matching Frigidaire® Affinity Dryer, which requires installation of optional Dryer Stacking Kit. (For installation details, refer to instructions included with optional pedestal or stacking kit or on web.)
- Can be built in with matching Frigidaire® Affinity Dryer in undercounter, recessed or closet installation. (Refer to Built-In Installations on this page for cutout dimensions. For additional installation details, refer to Product Installation Guide on web.)
- Closet installation requires vented door with 2 unobstructed louvered openings, minimum 60 sq. in. each, located 3" from top and bottom of door. Full-length 120 sq. in. opening also acceptable. Allow additional 1" clearance between fronts of units and closed door.
- Do NOT install in area exposed to dripping water or outdoor weather conditions, or where gasoline or other flammables, including automobiles, are kept or stored.

- Floor MUST be solid with 1" maximum slope. To minimize vibration or movement, reinforcement of floor may be necessary. Do NOT install on carpeted surface.
- Leveling legs supplied to level washer properly and reduce excessive noise and vibration.
- H/C water faucets MUST be installed within 42" of washer's water inlet and MUST be 3/4" to connect to 43" inlet hoses.
- Water pressure MUST be between 30 and 120 psi with NOT more than 10 psi pressure difference between hot and cold.
- Drain required with standpipe diameter of 1-1/4" min. and height of 24" min./96" max. above floor, capable of eliminating 17 gallons per minute. Attached 52" drain hose can reach 74"-high standpipe. For higher standpipe, optional Drain Hose Extension Kit available.

Note: For planning purposes only. Refer to Product Installation Guide on the web at frigidaire.com for detailed instructions.

Optional Accessories

- Dryer Stacking Kit (PN# STACKIT4X).
- 15" Classic White Drawer Pedestal (PN# CFPWD15W).
- Mobile Home Installation Kit (PN# 137067200).
- Drain Hose Extension Kit (PN# 137098000).

