

GALLERY<sub>®</sub>



# French Door Refrigerators

FGHB2844L F/P/E



### Signature Features



## SpaceWise® **Organization System**

Makes it easy to keep food organized and easy to find when you need it with a Store-More™ full-width drawer, gallon-size door bins, and Effortless™ Glide freezer drawers.



#### Store-More™ Full-Width Drawer A large capacity Cool Zone™ drawer provides enough space to easily store anything from sheet cakes and large

platters to snacks and juice boxes.



PureSource Ultra® Water Filtration

offers best-in-class water filtration

so you get cleaner, fresher ice and

Best-in-Class Ice &

Water Filtration<sup>1</sup>

water for your family.

## Effortless™ Glide Crisper Drawers Keep your fruits and vegetables fresh in

our crisper drawers which easily glide out, and are designed to effortlessly

## 28 Cu. Ft. Standard-Depth

#### **Product Dimensions**

Height (Including Hinges & Rollers) 69-7/8" Width (Doors) 36" Depth (Including Door) 33-3/8"

## More Easy-To-Use Features

## **Effortless™ Glide Freezer Drawers**

Drawers glide out smoothly and fully extend, giving you easy access to what's inside

#### Store-More™ Bins

Our gallon-size bins are designed to store more, so you can fit a gallon of milk.

## SpillSafe® Glass Shelves

SpillSafe® glass shelves slide out for easy access and are designed to keep spills contained, making cleanup a breeze.

## **Energy Saver Plus Technology**

## **Express-Select® Controls On Ice** and Water Dispenser

Easily select options with the touch of a button.

#### **Designer Lighting**

Beautiful, ramp-up lighting keeps contents clearly visible.

## **Quiet Design**

Sound reduction package.

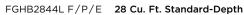
**ENERGY STAR®** Sabbath Mode (Star-K\* Certified)



#### Available in:



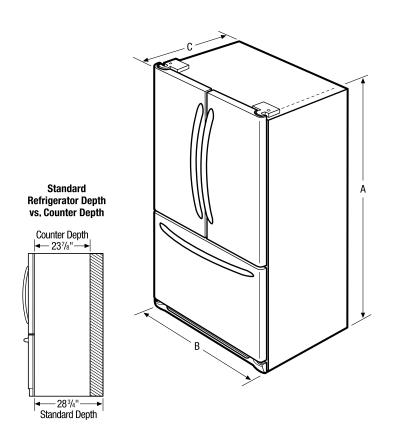
<sup>1</sup>As compared to other consumer refrigeration water filtration systems.

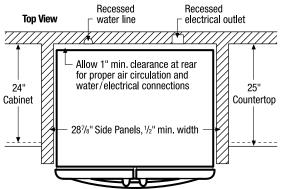


## FRIGID▲IRE

GALLERY.

Features	
oor Design	Soft-Arc Doors
oor Handle Design	Stainless Steel (F), Color-Coordinated (P/E)
Cabinet Finish	Grey (F), Color-Coordinated (P/E)
Door Stops/Door Closers	Yes/Yes
Door Hinge Covers	Hidden
ollers - Front/Rear	Adjustable / Yes
nergy Saver Plus Technology	Yes
Vater Filter Location	Top-Right Fresh Food Section
Sound Package	Quiet Pack
Dispenser	
ontrols	Express-Select*
Dispenser Design	Tall, Single-Paddle
Number of Dispenser Buttons	8
rushed Ice/Cube Ice/Chilled Water	Yes/Yes/Yes
ce Option/Freeze Option	
Display On/Off Option	Yes
ock/Light	Yes/Yes
emp/Door Ajar/Power Failure Alerts	
Vater Filter Change Indicator Light	Yes
ir Filter Change Indicator Light	
efrigerator Features	
	Designer
ighting Vater Filter Type	PureSource Ultra®
ir Filter Type	T di cocarco o il a
ixed Shelves	
Quarter-Width Sliding Shelves	1 SpillSafe*
Half-Width Sliding Shelves	3 SpillSafe®
Cantilever Shelves	Yes
Store-More™ Full-Width Drawer	1 Cool Zone™
Hanging Wine Rack	
langing Can Dispenser	
Crisper Drawer	2 Clear
Humidity Controls	2
Dairy Compartment	1 Clear
Store-More™ Fixed Door Bins	2 White (1 per door)
Fixed Door Bins	1 Half-Gallon/2-Liter Clear
Adjustable Door Bins/Dispenser Bin	2 Two-Gallon Clear/1
Non-Slip Bin Liner/Bottle Retainers	No/1
reezer Features	
Self-Closing Pull-Out Drawer	Yes
Sliding Full-Width Freezer Baskets	2 Effortless™ Glide
Basket Dividers	1 (Bottom Basket)
ighting	Yes
Certifications	
Sabbath Mode (Star-K* Certified)	Yes
NERGY STAR*	Yes
specifications	
	27.0
otal Capacity (Cu. Ft.)	27.8
fotal Capacity (Cu. Ft.) Refrigerator Capacity (Cu. Ft.)	19.02
fotal Capacity (Cu. Ft.) Refrigerator Capacity (Cu. Ft.) Freezer Capacity (Cu. Ft.)	19.02 8.74
Power Supply Connection Location	19.02 8.74 Right Bottom Rear
Fotal Capacity (Cu. Ft.) Refrigerator Capacity (Cu. Ft.) Freezer Capacity (Cu. Ft.) Power Supply Connection Location Water Inlet Connection Location	19.02 8.74 Right Bottom Rear Left Bottom Rear
Fotal Capacity (Cu. Ft.) Refrigerator Capacity (Cu. Ft.) Freezer Capacity (Cu. Ft.) Power Supply Connection Location Water Inlet Connection Location Voltage Rating	19.02 8.74 Right Bottom Rear Left Bottom Rear 120V/60Hz/15 or 20A
cotal Capacity (Cu. Ft.) refrigerator Capacity (Cu. Ft.) reezer Capacity (Cu. Ft.) ower Supply Connection Location Vater Inlet Connection Location foltage Rating connected Load (kW rating)	19.02 8.74 Right Bottom Rear Left Bottom Rear 120V/60Hz/15 or 20A 1.02
Forcifications  Fotal Capacity (Cu. Ft.)  Refrigerator Capacity (Cu. Ft.)  Freezer Capacity (Cu. Ft.)  Power Supply Connection Location  Water Inlet Connection Location  Voltage Rating  Connected Load (kW rating)  a 120 Volts  Amps @ 120 Volts	19.02 8.74 Right Bottom Rear Left Bottom Rear 120V/60Hz/15 or 20A 1.02 8.5
total Capacity (Cu. Ft.) refrigerator Capacity (Cu. Ft.) reezer Capacity (Cu. Ft.) rewer Supply Connection Location Vater Inlet Connection Location roltage Rating ronnected Load (kW rating)	19.02 8.74 Right Bottom Rear Left Bottom Rear 120V/60Hz/15 or 20A





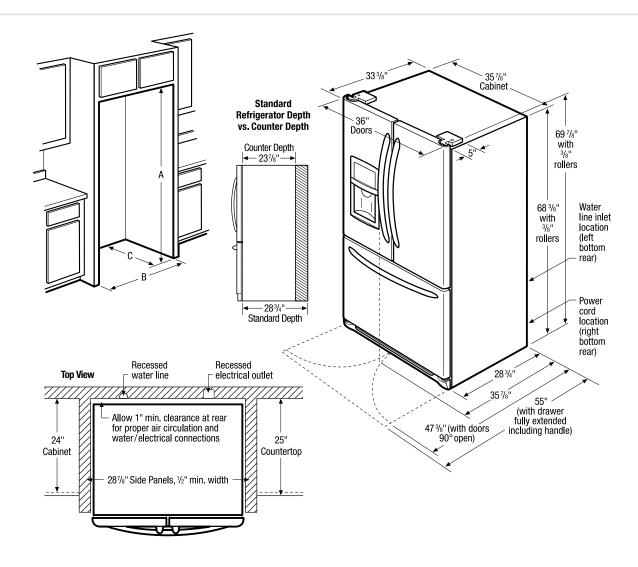
NOTE: For planning purposes only. Always consult local and national electric and plumbing codes. Refer to Product Installation Guide for detailed installation instructions on the web at frigidaire.com.



Product Dimensions	
A-Height (Incl. Hinges & Rollers)	69-7/8"
B-Cabinet Width/Door Width	35-7/8"/36"
C-Depth (Incl. Door)	33-3/8"
Depth with Door Open 90°	47-3/8"
Depth with Drawer Fully Extended (Incl. Handle)	55"

Accessories information available on the web at **frigidaire.com** 

## FRIGIDAIRE.



#### French Door Refrigerator Specifications

- Product Shipping Weight (approx.) 365 Lbs.
- An electrical supply with grounded three-prong receptacle is required. The power supply circuit must be installed in accordance with current edition of National Electrical Code (NFPA 70) and local codes & ordinances.
- Voltage Rating 120V/60 Hz/15 or 20 Amps
- Connected Load (kW Rating)@120 Volts = 1.02 kW
- Amps @ 120 Volts = 8.5 Amps
- · Always consult local and national electric & plumbing codes.
- Floor should be level surface of hard material, capable of supporting fully loaded refrigerator.
- When installing refrigerator adjacent to wall, cabinet or other appliance that extends beyond front edge of unit, 20" minimum clearance recommended to allow for optimum 120° to 180° door swing, providing complete drawer / crisper access and removal. (Absolute 4-1/2" minimum clearance will ONLY allow for 90° door swing which will provide drawer / crisper access with restricted removal.)
- To ensure optimum performance, avoid installing in direct sunlight or close proximity to range, dishwasher or other heat source.
- For proper ventilation, front grille MUST remain unobstructed.

- Recess electrical outlet when possible.
- Water recess on rear wall recommended to prevent water line damage.
- Water Pressure Cold water line must provide between 30 and 100 pounds per square inch (psi).
- Copper tubing with 1/4" O.D. recommended for water supply line with length equal to distance from rear of unit to household water supply line plus 7 additional feet. Optional Water Supply Installation With available
- Adjustable front rollers to assist with door alignment.

## "Built-In Look" Specifications

- $^{\circ}$  Minimum opening of 70-1/4" H x 36" W x 28-7/8" D required to allow for ease of installation, proper air circulation, and plumbing/electrical connections.
- Remove all wall/floor molding prior to installation.

Note: For planning purposes only. Refer to Product Installation Guide on the web at frigidaire.com for detailed instructions.



Use these dimensions and clearance instructions for planning purposes only. For detailed installation instructions, refer to installation guide, packed with product, or on the web at frigidaire.com.

