

GALLERY<sub>®</sub>



# Top Mount Refrigerators

FGHT2146K F/R<sup>1</sup>/P/E



#### Signature Features



# SpaceWise®

Organization System
Our SpaceWise® Organization system
makes it easy to keep food organized and easy to find when you need it.



#### SpillSafe® Shelves

Designed to keep spills contained, making cleanup a breeze.



### Smudge-Proof Stainless Steel<sup>2</sup>

Protective coating reduces fingerprints and smudges so it's easy to clean.



#### **Bright Lighting**

Our bright lighting makes it easy to see what's inside.

### 21 Cu. Ft. Top Mount

#### **Product Dimensions**

Height (Including Hinges & Rollers) 69-3/8" Width 30" Depth (Including Door) 32"

#### More Easy-To-Use Features

#### **Humidity-Controlled Crisper Drawers**

Keep your fruits and vegetables fresh in our humidity-controlled crisper drawers.

Cool Zone™ Drawer

Clear Dairy Door

Attractive Stainless Steel Exterior<sup>2</sup>

Available in Stainless Steel Left-Swing Door<sup>2</sup>

**ENERGY STAR®** 



#### Available in:



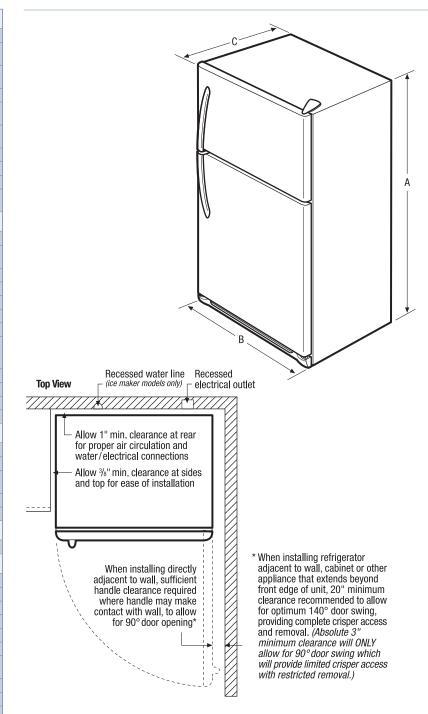
<sup>1</sup>Left-Swing Door. <sup>2</sup>Select models only

# **FRIGID**AIRE

#### GALLERY.

Features		
Door Design	UltraSoft™	
Door Handle Design	Stainless Steel (F/R), Color-Coordinated (P/E)	
Cabinet Finish (Textured)	Black (F/R), Color-Coordinated (P/E)	
Door Stops	Yes	
Door Hinge Covers	Black (F/R), Color-Coordinated (P/E)	
Door Reverse Option	No (F/R), Yes (P/E)	
Left-Swing Door	Yes (R Model Only)	
Rollers - Front/Rear	Adjustable/Yes	
Sound Package	Quiet Pack	
Toe Grille	Black (F/R), Color-Coordinated (P/E)	
Refrigerator Features		
Interior Lighting	Bright	
Refrigerator Shelves	1 Sliding and 3 Fixed SpillSafe® Adjustable Glass	
Cool Zone™ Drawer	Clear	
Wine/Can Rack		
Store-More™ Crisper Drawers	2 Clear	
Humidity Controls	2	
Dairy Compartment	Clear Dairy Door	
Door Bins	4 Adj. Half-Width Clear 1 Fixed Full-Width White	
Door Racks		
Non-Slip Bin Liner		
Tall Bottle Retainers		
Gallon Door Storage	4	
Freezer Features		
Door Bins	1 Full-Width Clear	
Door Racks	1 Tilt-Out Full-Width Wire	
Freezer Shelves	1 Full-Width Wire	
Factory Ice Maker w/ Large Ice Bin	Optional (PN# IM115)	
Lighting	Yes	
Certifications		
ENERGY STAR*	Yes	
Specifications		
Total Capacity (Cu. Ft.)	20.6	
Refrigerator Capacity (Cu. Ft.)	15.35	
Freezer Capacity (Cu. Ft.)	5.25	
Power Supply Connection Location	Right Bottom Rear	
Water Inlet Connection Location	Bottom Right	
Voltage Rating	120V/60Hz/15or20A	
Connected Load (kW rating) @ 120 Volts¹	.54	
Amps @ 120 Volts	4.5	
Minimum Circuit Required (Amps)	15	
Shipping Weight (Approx.)	220 Lbs.	

For use on adequately wired 120V, dedicated circuit having 2-wire service with a separate ground wire. Appliance must be grounded for safe operation.

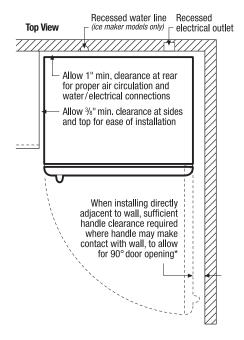


NOTE: For planning purposes only. Always consult local and national electric and plumbing codes. Refer to Product Installation Guide for detailed installation instructions on the web at frigidaire.com.

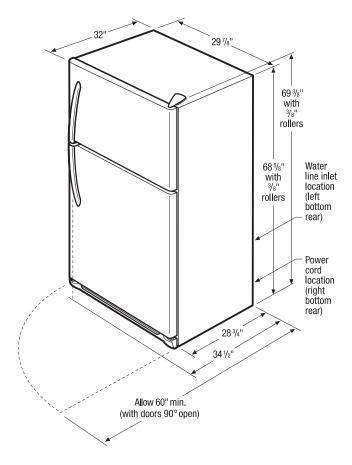


Product Dimensions	
A-Height (Incl. Hinges & Rollers)	69-3/8"
B-Width	30"
C-Depth (Incl. Door)	32"
Depth with Door Open 90°	60"

Accessories information available on the web at **frigidaire.com** 



\* When installing refrigerator adjacent to wall, cabinet or other appliance that extends beyond front edge of unit, 20" minimum clearance recommended to allow for optimum 140° door swing, providing complete crisper access and removal. (Absolute 3" minimum clearance will ONLY allow for 90° door swing which will provide limited crisper access with restricted removal.)



#### **Top Mount Refrigerator Specifications**

- Product Shipping Weight (approx.) 220 Lbs.
- An electrical supply with grounded three-prong receptacle is required. The power supply circuit must be installed in accordance with current edition of National Electrical Code (NFPA 70) and local codes & ordinances.
- Voltage Rating 120V/60 Hz/15 or 20 Amps
- · Connected Load (kW Rating) @ 120 Volts = .54kW
- Amps @ 120 Volts = 4.5 Amps
- · Always consult local and national electric & plumbing codes.
- Floor should be level surface of hard material, capable of supporting fully loaded refrigerator.
- Minimum 3/8" clearance required for sides and top of refrigerator with 1" clearance at rear to allow for ease of installation, proper air circulation, and plumbing/electrical connections.
- When installing refrigerator adjacent to wall, cabinet or other appliance that extends beyond front edge of unit, 20" minimum clearance recommended to allow for optimum 140° door swing, providing complete crisper access and removal. (Absolute 3" minimum clearance will ONLY allow for 90° door swing which will provide limited crisper access with restricted removal.)

- To ensure optimum performance, do not install in areas where temperature drops below 55°F or rises above 110°F and avoid installing in direct sunlight or close proximity to range, dishwasher or other heat source.
- For proper ventilation, front grille MUST remain unobstructed.
- Recess electrical outlet when possible.
- Optional Ice Maker Kit (PN# IM115) available for installation in ice maker-ready models only.
- Water recess on rear wall recommended to prevent water line damage.
- Water Pressure Cold water line must provide between 30 and 100 pounds per square inch (psi).
- $^{\circ}$  Copper tubing with 1/4" O.D. recommended for water supply line with length equal to distance from rear of unit to household water supply line plus 7 additional feet. Optional Water Supply Installation Kits available.
- · Adjustable front rollers to assist with door alignment.

Note: For planning purposes only. Refer to Product Installation Guide on the web at frigidaire.com for detailed instructions.

#### **Optional Accessories**

• Ice Maker Kit - (PN# IM115)



Use these dimensions and clearance instructions for planning purposes only. For detailed installation instructions, refer to installation guide, packed with product, or on the web at frigidaire.com.

