FRIGIDAIRE

affinity.

Front Load Dryers

FAQG7072L R/N/A/W



Optional SpaceWise® Pedestal Drawer Shown

Signature Features



Ultra-Capacity DryerThe largest in its class¹, so you do more laundry with less effort.



DrySense™ TechnologyDries your clothes more precisely, reducing wrinkles.



Quick DryDry a full load in just 25 minutes.²



TimeWise® TechnologyTimeWise® technology ensures wash time equals dry time — so you don't wait for clothes to dry.



10 Dry Cycles 7.0 Cu. Ft. Gas

Product Dimensions

 Height
 36"

 Width
 27"

 Depth
 30-5/16"

More Easy To Use Features

One-Touch™ Wrinkle Release

This option features Wrinkle Release Technology that finishes by tumbling without heat, preventing wrinkles, so your clothes look great every time.

No-Wash Sanitize Cycle

A convenient option to quickly sanitize or refresh items without washing. Perfect for delicate items or children's plush toys.

Energy Saver Option

Reduces energy use up to 35%.3

Express-Select® Controls

Easily select options with the touch of a button.

SilentDesign™

Designed for quiet operation.

Optional Pedestal Drawer

NSF* International Certification



Available in:

Classic	Classic	Classic	Classic
Red	Blue	Silver	White
(R)	(N)	(A)	(W)

¹Based on 7.0 cu. ft. capacity on 36" installation platform.

Based on AHAM standard for 8 lb. load for various load compositions/Quick Cycle selected.

³Based on a 3 lb. delicate AHAM load as compared to not using energy saver option for the same model.

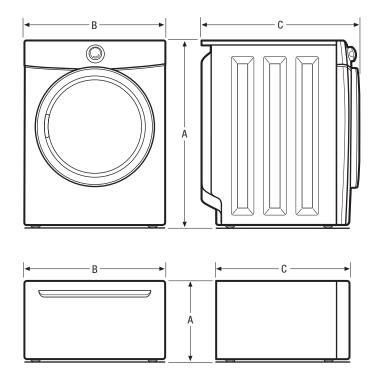
Front Load Dryers

FAQG7072L R/N/A/W 7.0 Cu. Ft. Gas

affinity.

Features	
	7.0
Total Capacity (Cu.Ft.) Controls	
	Express-Select® Stainless Steel
Dryer Drum Interior	
Interior Light	Yes
Door Trim	Chrome
Ready Steam™	Vee
DrySense™ Technology	Yes
Wrinkle Release Technology	Yes
TimeWise® Technology Moisture Sensor	Yes
Time Remaining Indicator	Yes
Cycle Status Lights Cycle Signal	Chime
Cycle Signal "On/Off"	Yes
Cycle Signal Volume Control	Yes
Control Lock	Yes
Start/Pause/Cancel Buttons	Yes
Energy Saver Option	Yes
Delay Start	1 to 12 Hours
Tumble Speed (RPM)	50
Reversible Door	Yes
Lint Screen	Yes
Sound Package	SilentDesign™
Adjustable Leveling Legs	Yes
Cycles	165
	10
Dry Cycles	10
Specialty Cycles	0
Options	
Temperature Selections	5
Dryness Level Selections	5
Timed Dry	15, 30, 45, 90
Optional Accessories	
Dryer Stacking Kit	PN# STACKIT4X
15" Frigidaire Affinity® Pedestal Drawers	
Classic Red (R)	(R) PN# CFPWD15R
Classic Blue (N)	(N) PN# CFPWD15N
Classic Silver (A)	(A) PN# CFPWD15A
Classic Black (B)	
Classic White (W)	(W) PN# CFPWD15W
Mobile Home Installation Kit	PN# 137067200
LP Gas Conversion Kit	PN# PCK4200
Drying Rack	PN# 137067300
Certifications	
NSF* Certified Sanitize	Yes
Specifications	
Specifications Gas Connection	Left Bottom Rear
Gas Connection	Left Bottom Rear
Gas Connection Power Cord Location	Right Bottom Rear
Gas Connection Power Cord Location Voltage Rating	Right Bottom Rear 120V/60Hz/15A
Gas Connection Power Cord Location Voltage Rating Connected Load (kW Rating) @ 120 Volts¹	Right Bottom Rear 120V/60Hz/15A 0.5
Gas Connection Power Cord Location Voltage Rating Connected Load (kW Rating) @ 120 Volts¹ Amps @ 120 Volts	Right Bottom Rear 120V/60Hz/15A 0.5 7
Gas Connection Power Cord Location Voltage Rating Connected Load (kW Rating) @ 120 Volts¹	Right Bottom Rear 120V/60Hz/15A 0.5

¹For use on adequately wired 120V, dedicated circuit having 2-wire service with a separate ground wire. Appliance must be grounded for safe operation.



NOTE: For planning purposes only. Always consult local and national electric, gas and plumbing codes. Refer to Product Installation Guide on the web at frigidaire.com for detailed instructions.

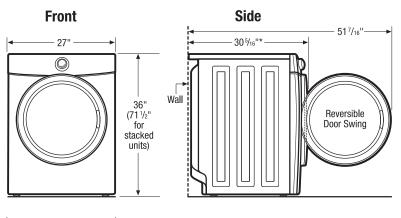


Product Dimensions	
A-Height (Single)	36"
Height (Stacked)	71-1/2"
B-Width	27"
C-Depth	30-5/16"
Depth with Door Open 90°	51-7/16"
Pedestal Dimensions	
A-Height	15-1/4"
B-Width	27"
C-Depth	26-1/4"

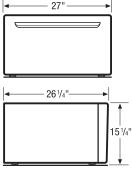
Accessories information available on the web at **frigidaire.com**

FAQG7072L R/N/A/W 7.0 Cu. Ft. Gas

affinity.



Rear 27" Power cord 3¾4" 13½" Gas supply pipe



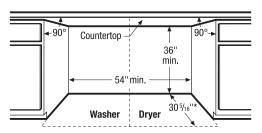
15" Drawer Pedestal Installation

Elevates dryer height to 51 1/4". For detailed pedestal installation, refer to instructions included with pedestal or on web.

Note: Pedestal Installation requires modified utility hookup locations. For details, refer to Product Installation Guide on web.

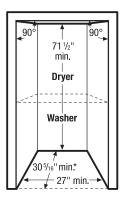
Built-In Installations

For built-in installations, NO minimum clearance required around sides or backs of units. For closet installation, allow additional 1" clearance between fronts of units and door, Location of plumbing, exhaust and utility hookups MUST be considered in built-in installations. For additional installation details, refer to Product Installation Guides on web.



Side-by-Side Units in Under-Counter Installation
Can be installed with standard countertop and/or cabinetry,

* To achieve minimal installation depth dimensions, dryer MUST be vented straight back. For installation with quick-turn 90° elbow, refer to Product Installation Guide on web for approximate clearances incurred with multi-directional exhausting options in freestanding, pedestal-mounted, or stacked installation.



Stacked Units in Recessed or Closet Installation

For detailed stacked installation, refer to instructions included with Stacking Kit or on web. **Note:** Stacked installation requires modified utility hookup locations for dryer. For details, refer to Product Installation Guide on web.

Front Load Dryer Specifications

- Product Shipping Weight (approx.) 140 Lbs.
- An electrical supply with grounded three-prong receptacle is required. The power supply circuit must be installed in accordance with current edition of National Electrical Code (ANSI/NFPA 70) and local codes & ordinances. (Do not use same circuit as washer.)
- · Voltage Rating 120V/60 Hz/15 Amps
- · Amps @ 120 Volts = 7 Amps
- Connected Load (kW Rating) @ 120 Volts = 0.5 kW
- Equipped with 120V 3-wire power supply cord, approx. 60" long.
- Always consult local and national electric & gas codes.
- Can be installed alone, with or without optional 15" Drawer Pedestal, or stacked above matching Frigidaire® Affinity Washer, which requires installation of optional Dryer Stacking Kit. (For installation details, refer to instructions included with optional pedestal or stacking kit or on web.)
- Can be built in with matching Frigidaire® Affinity Washer in undercounter, recessed or closet installation. (Refer to Built-In Installations on this page for cutout dimensions. For additional installation details, refer to Product Installation Guide on web.)
- Closet installation requires vented door with 2 unobstructed louvered openings, minimum 60 sq. in. each, located 3" from top and bottom of door. Full-length 120 sq. in. opening also acceptable. Allow additional 1" clearance between fronts of units and closed door.
- Do NOT install in area exposed to dripping water or outdoor weather conditions; where gasoline or other flammables are kept or stored; or where dryer comes in contact with curtains, drapes or anything that will obstruct flow of combustion and ventilation air.

- For garage installation, dryer MUST be located minimum 18" above floor.
- Floor MUST be solid with 1" maximum slope. Do NOT install on carpeted surface.
- Dryer MUST exhaust to outside of building, NOT into any concealed space.
- Exhaust installation requires minimum 4"-diameter rigid or flexible metal duct with approved vent hood having swing-out damper(s). Do NOT use flexible plastic or metal foil duct and use shortest run possible.
- Gas supply line should be 1/2" pipe and MUST have individual shutoff valve.
- Leveling legs supplied to level dryer properly and reduce excessive noise and vibration.

Note: For planning purposes only. Refer to Product Installation Guide on the web at frigidaire.com for detailed instructions.

Optional Accessories

- Dryer Stacking Kit (PN# STACKIT4X).
- 15" Classic Red Drawer Pedestal (PN# CFPWD15R).
- 15" Classic Blue Drawer Pedestal (PN# CFPWD15N).
- 15" Classic Silver Drawer Pedestal (PN# CFPWD15A).
- 15" Classic White Drawer Pedestal (PN# CFPWD15W).
- Mobile Home Installation Kit (PN# 137067200).
- LP Gas Conversion Kit (PN# PCK4200).
- Drying Rack (PN# 137067300).

