24" FRIDGE COLUMN

BUILT-IN FRIDGE COLUMN



 CODE ID

 F7IRC2401-R (RIGHT HINGE)

 F7IRC2401-L (LEFT HINGE)

 RIGHT HINGE

 LEFT HINGE

 LEFT HINGE

 LED lighting

 Integrated Installation

 Ice Maker

 LED light Mode

 Sabbath Mode

Features

Our overlay column refrigerators are as beautiful as they are functional. Custom panels can be installed to provide a completely integrated look with adjacent cabinets and feature a brilliant white aluminum interior with brushed aluminum and stainless accents. Food preservation is the name of the game, by combining elegant design and commercial quality to ensure the highest performance preserving the organoleptic qualities of your precious ingredients. A dedicated compressor and evaporator provide consistent and precise temperatures throughout.

SPECIFICATIONS

Panel Ready Exterior Microbeaded stainless steel crisper drawers with soft closing Height adjustable glass shelves Luminous white interior Multilevel LED lighting

OPTIONAL ACCESSORIES

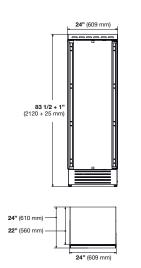
REFHANDPROCOL Sofia Professional Handle Kit

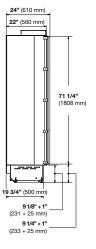
REFHANDISCOL Distinto Handle Kit

REFRIGERATION

BUILT-IN FRIDGE COLUMN



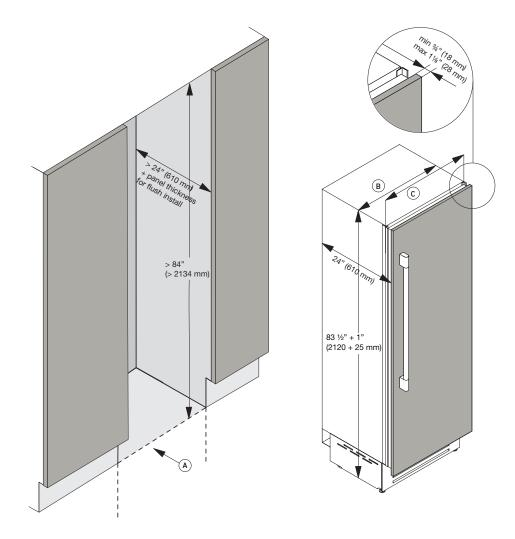




CODE ID	24" OVERLAY BUILT-IN FRIDGE F7IRC2401-L (LEFT HINGE) F7IRC2401-R (RIGHT HINGE)	
Finish	Panel Ready Exterior	
PERFORMANCES/CAPACITY		
Annual Energy Usage	296 kWh/yr	
Interior capacity (cbft)	13.03	
FEATURES		
Shelves	3	
Adjustable Door Bins	3	
Crisper Drawers	3	
LED lighting	•	
No Frost	•	
DIMENSIONS/WEIGHT		
Width in	24" 809 mm	
Height in	83 - 1/2" 2120 mm	
Depth without handle in	24" 610 mm	
Minimum niche height in	84 - 1/2" 2145 mm	
Door clearance in	46 - 3/4" 1187 mm	
Door opening angle	100°	
Net Weight	311 lbs 141 kg	
POWER / RATINGS (115 V, 60 HZ)		
Watts / Amps	163W - 1.5A	
Power Cable	Nema 5-15P	
INSTRUCTIONS FOR USE		
Use & Care Manual / Installation Manual	English / French / Spanish	

BUILT-IN FREEZER 24"

NICHE SPECIFICATIONS AND DIMENSIONS



TECHNICAL DATA		
(A) Niche Width	24" (610 mm)	
(B) Unit Width	23" 1/8 (587 mm)	
(C) Unit Width with lateral frames	24" (609 mm)	

ELECTRICAL AND WATER CONNECTIONS

