

# 30" COMBI STEAM OVEN









CODE ID

700 SERIES OVEN

**F7DSCO30S1**



-  Steam Cooking
-  Steam Limescale Filter
-  True Convection
-  Automatic Cooking
-  Meat Probe
-  Cool Touch Door
-  Multi-level cooking

## SPECIFICATIONS

### FEATURES

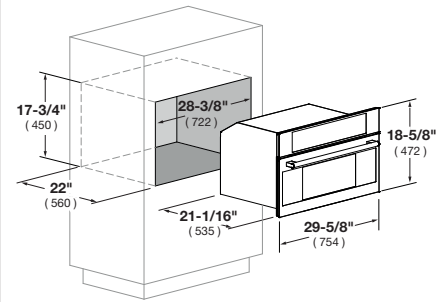
3 in 1 Oven:  
Steam, Convection, and Combi-steam  
Stainless Interior with broiler  
Quick Access Menu  
Automatic Programs  
Meat Probe  
240 Volt Connection  
Steam Generator

### PERFORMANCE

12 Functions  
Automatic Cooking  
Pre-selected and customizable recipes  
(weight, temperature, cooking time)  
Steam System  
Combined Cooking Functions  
Steam Recovery Cycle  
CLEAN, assisted cleaning cycle for  
oven interior and steam circuit

# DISTINTO

## 30" COMBI STEAM OVEN



CODE ID	30" COMBI STEAM OVEN F7DSCO30S1	
Series	700	
Finish	Stainless Steel	
<b>CONTROL PANEL</b>		
Programming	MODULAR - Electronic	
Control Type	Dual Full Touch Keyboard	
Automatic Cooking	•	
Auto power off	•	
<b>OVEN</b>		
Type	Steam Oven	
Interiors	Stainless Steel	
Pull-down Door	•	
<b>MAIN FEATURES</b>		
Gross Capacity (cu.ft)	1.2	
Usable Capacity (cu.ft)	1.0	
Tangential cooling ventilation	•	
Total no. of modes	12	
<b>PERFORMANCE</b>		
Maximum cooking temperature	230°C / 446°F	
Automatic Cooking	•	
Steam 210°F / 270°F	•	
Steam Injection 210°F	•	
Steam + Fan Assisted	•	
Assisted Cleaning (CLEAN)	•	
Power Output Grill (W)	1500	
Oven Lights	1x20W Halogen	
Broil Upper Heating Element	1500W (240V)	
Steamer	1500W (240V)	
Lower Element Wattage	300W (240V)	
Convection Element Wattage	2300W (240V)	
<b>SAFETY</b>		
Safety Door/ no. Panes of Glass	•/3	
Control Lock	•	
<b>ACCESSORIES</b>		
No. of Lights (20 W halogen)	1	
Removable tank (liters / fl oz)	1.4 / 45	
No./Type of Gastronorm Trays	2 / Stainless Steel	
Grey Metal Flat/no. of Supports	1 / 1	
<b>DIMENSIONS / WEIGHT</b>		
Width in/mm	29 - 7/8"	758 mm
Height in/mm	18 - 5/8"	473 mm
Depth in/mm	21"	533 mm
Recess (LxHxP) in/mm	(25 - 3/4" x 18" x 22")	(654 x 458 x 560 mm)
<b>POWER / RATINGS</b>		
KW/Amps rating at 240V, 60Hz	3.3kW - 13.7A	
KW/Amps rating at 208V, 60Hz	2.48kW - 11.9A	
Power Cord	Cable + Conduit	
<b>INSTRUCTIONS FOR USE</b>		
Use & Care Manual / Installation Manual	English / French / Spanish	