

# Advantium® and microwave oven products

New product introductions — July 2005



### Contents



- 3 Advantium® ovens
- **37** Specifications & installation



- **19** Over-the-range convection microwave ovens
- **39** Specifications & installation



New product introductions 2005





### Advantium® 120-volt wall oven quick pitch

The maximum in cooking performance and flexibility



### Powerful Performance

Award-winning **Speedcook technology** delivers food up to four times faster than a conventional oven. No preheating required.



### Remarkable Versatility

Multiple cooking options create four ovens in one — Speedcook oven, true European convection oven, sensor microwave oven and warming oven.



### **Unmatched Convenience**

Control panel features **smooth glass touch controls** that are both easy to clean and simple to operate.



### What's new: Advantium® 120-volt wall oven

### Creating new performance advantages



### True European convection—warm/proof

- Convection mode produces quality baked and roasted foods in much less time
- Prepared foods stay warm and fresh
- Proofing mode allows dough to rise for home-baked bread



### Spacious interior

- Rounded rear wall allows complete turntable rotation of 9" X 13" casserole dish for even cooking
- Increases interior oven capacity
- Features 16" turntable



Not all features available on all models.

### Wall oven configuration

- Fits 27" or 30" wall oven cabinet with included trim kit
- Built-in design enhances kitchen decor
- No special electrical wiring needed, 120 volt



### Glass touch controls

- Sophisticated glass panel design
- Easy to clean and operate
- Matches GE Profile™ wall oven controls



### Multi-level cooking

- Multiple dishes cook simultaneously during convection bake or microwave cook
- Removable rack



### Non-stick cooking tray

- Easy to clean
- Dishwasher safe

### Feature gallery: Advantium® 120-volt wall oven



### Glass touch controls

Features a smooth glass design that is easy to operate and easy to clean



### Large window

Allows easy monitoring of the cooking process, coordinates beautifully with other GE Profile™ appliances



### Installation flexibility

Fits either a 27-inch or 30-inch wall oven cabinet (installation kit included)



### Help pad

Easily guides the cook through all available cooking options



### Scrolling display

Provides easy-to-read cooking tips and ovenuse instructions



GE Profile™ model SCB1001KSS



### Speedcook technology

Delivers oven-quality food up to four times faster than a conventional oven



### Easy set control dial

Allows quick, accurate adjustment of time and temperature settings



### Pre-programmed recipes 8

Provides quick and easy programming of over 175 pre-programmed speedcook food selections



### Custom recipe

Allows programming of up to 30 custom speedcook recipes, or customization of existing pre-set recipes



### Profile design

Enhances the appearance of every kitchen with its drop-down door configuration and stylish stainless-steel sculptured handle.



### The inside story: Advantium® 120-volt wall oven



Stainless steel interior Reflects heat and surface cleans quickly and easily



Proof feature

Specialized mode allows dough to rise quickly and efficiently



Rounded rear wall

Allows complete turntable rotation of 9" X 13" casserole dish for even cooking



Multi-level cooking

Removable rack allows cooking of multiple dishes at once



16-inch turntable

Removable glass and metal turntable trays easily handle large casserole dishes



### Four ovens in one feature



Speedcook oven

Delivers oven-quality food up to four times faster than a conventional oven. No preheating required



True European convection oven

1500-watt convection oven mode bakes and roasts at temperatures ranging from 80° to 450°



### Halogen interior lighting

Allows for easy monitoring of the cooking process



### Convection heating element

Produces golden brown exteriors and moist interiors (1500 watts)



### Dual heating elements

Upper elements (700 watt ceramic heater and 500 watt halogen bulb) and lower element (375 watt halogen bulb) combine for excellent heat distribution



### Non-stick cooking tray

cleans up easily







### Sensor microwave oven

975-watt sensor microwave oven mode automatically delivers perfect cooking results



### Warming oven

Warming oven mode keeps prepared foods warm and fresh, and retains perfect moistness and crispness

### Installation versatility

### 30" installation



Side trim shown is included with every oven.



Over wall oven: Model SCB1001KSS built-in Advantium 120 shown with JT915SKSS 30" wall oven



Tower installation: Model SCB1001KSS built-in Advantium 120 shown with JT930SKSS 30" wall oven and JTD915SKSS 30" warming drawer

### 27" installation





### Show and tell





### "Demo mode"

Ovens set in the "demo mode" will not produce heat or microwave energy, but all control functions, 16-inch turntable and oven light are fully operational. To put the SCB1000/1001 into "demo mode":

- Oven must be unplugged for at least 3 minutes
- Plug oven in, wait until display shows "set clock"
- Touch and hold for at least 3 seconds the POWER/TEMP and the START pad together
- Display will show "DEMO"
- Set Clock

When in demo mode customers can be invited to use the controls. To exit DEMO mode repeat steps 1, 2 and 3 above.



### 16-inch turntable demonstration

The oven has a huge 16-inch turntable and the rear wall of the oven is curved. This allows even large 9" x 13" casserole dishes to rotate on the turntable.

- Set oven in the "DEMO MODE" (see above)
- Place a 9" x 13" casserole on the turntable
- Invite customer to set the control and show them that large casseroles are no problem
- Have the customer:
  - —Touch the BAKE/BROIL pad: Tap in the round dial; turn dial to 375°
  - —Touch the START pad

The turntable will start rotating, have customer watch the casserole turn, point to the display showing the oven is preheating and tell them it is going to CONVECTION BAKE the casserole at 375°



### Cooking demos

### Demo 1

Crescent rolls

Pillsbury Original

8 quick dinner rolls

- Place 4 or all 8 on a dark non-stick tray.
- Select:
  - -Speed Cook
  - -Bread

- -Crescent rolls
- -Regular
- -Choose 4 or all 8
- Touch start

### Demo 2

Chocolate chip cookies Pillsbury Ready-to-bake Chocolate chip with Hershey's chocolate chips (The 20 cookie package)

- Use a dark non-stick pan
- Select:
  - -Speedcook
  - -Deserts
  - -Cookies

- -Refrigerated Dough
- -Tablespoon drops
- Touch start.



### 30" oven display

Designed to display the following product:

• Single oven and Built-in GE Profile Advantium® oven 82"H × 30-1/8"W × 25-1/2"D Pub. No. 3-D091

### 30" oven display—cooking tower

Designed to display the following product configurations:

- Advantium 240 wall oven with Trivection single wall oven and warming drawer
- Advantium 120 wall oven with trim kit and Trivection single wall oven and warming drawer
- Advantium 240 wall oven with Trivection single wall oven
- Advantium 120 wall oven with trim kit and Trivection single wall oven

Pub. No. 3-D165



### 27" wall oven modular display

Designed to display one of the following product configurations:

- Double oven
- Single oven
- Microwave double oven
- Single oven with warming drawer
- Single oven and built-in GE Profile Advantium oven

82"H x 27-1/4"W x 25-1/2"D Pub. No. 3-D121-1



### Advantium® ovens



# GE Profile™ Advantium 240-volt wall oven SCB2001

- Speedcook technology—up to 8 times faster than a conventional oven
- Speedcook oven
- Sensor microwave oven
- 100 pre-programmed recipes
- Auto and Time Defrost
- Halogen interior lighting
- 30" wall oven installation
- Grill tray
- Available in stainless, white, bisque and black



# GE Profile™ Advantium 120-volt wall oven SCB1001

- Speedcook technology—up to 4 times faster than a conventional oven
- Speedcook oven
- True European convection oven
- Sensor microwave oven
- Warming/proofing oven
- 16" turntable
- Glass touch controls
- Installation flexibility\*
- 175 pre-programmed recipes
- 30 custom recipes
- Available in stainless, white, bisque and black

<sup>\*</sup>Requires 27" or 30" opening Not all features available on all models.





- Speedcook technology—up to 8 times faster than a conventional oven
- Speedcook oven
- Sensor microwave oven
- 100 pre-programmed recipes
- Sensor cooking controls
- Auto and Time Defrost
- Halogen interior and cooktop lighting
- Grill tray
- Available in stainless, white, bisque and black



# GE Profile™ Advantium 120-volt above-the-cooktop oven SCA1001

- Speedcook technology—up to 4 times faster than a conventional oven
- Speedcook oven
- Traditional oven
- Sensor microwave oven
- Warming oven
- 100 pre-programmed recipes
- Available in stainless, white, bisque and black



### **Powerful Performance**

**Speedcook technology** delivers great-tasting food up to four times faster than a conventional oven. No preheating required.



### Remarkable Versatility

Multiple cooking options create four ovens in one — Speedcook oven, true European convection oven, sensor microwave oven, and warming oven.



### **Unmatched Convenience**

Control panel features **smooth glass touch controls** that are both easy to clean and simple to operate.



# over-the-range convection microwave ovens

New product introductions 2005





### Over-the-range convection microwave oven quick pitch

The maximum in cooking performance and flexibility



### Advanced performance

Convection cooking combines with microwave power to produce beautifully baked and roasted foods fast.



### Remarkable versatility

Provides three ovens in one – convection, sensor microwave and warming. Its 1.7 cubic foot capacity is one of the largest usable capacities in the industry.



### Convenient operation

Advanced electronic controls simplify meal preparation. Auto Recipe™ feature converts standard recipe temperatures to proper convection settings automatically.



### What's new: Over-the-range convection microwave oven

The maximum in cooking performance and flexibility



### Capacity

- 1.7 cu. ft. capacity
- One of the largest usable capacities in the industry
- Ample space for cooking large meals



### Multi-level cooking

- Two fixed, full-width oven racks
- Racks allow multi-dish cooking
- Increases usable capacity



Not all features available on all models.

### Warming oven

- Keeps prepared foods warm and fresh
- Maintains moistness or crispness



### Auto Recipe<sup>™</sup> conversion

- Automatically converts standard recipe temperatures to proper convection settings
- Eliminates guesswork



### New Profile appearance

- Sculptured handle and arced window frame
- Coordinates perfectly with other GE Profile appliances

### Feature gallery: Over-the-range convection microwave oven



# Bilingual scrolling display

Provides helpful cooking tips and oven use instructions in easy-to-read English or Spanish



### Auto Recipe<sup>™</sup> Conversion

Automatically converts standard recipe temperatures to proper convection settings, eliminating the guesswork



### Easy set control dial

Allows quick, easy adjustment of time and temperature settings



# Halogen cooktop lighting

Brilliant, natural-looking lighting illuminates every inch of the cooking surface



Three-speed, 300-CFM venting

Allows you to adjust ventilation levels according to your needs



GE Profile model JVM1790



### Demo mode

Provides easy guidance through all available cooking options



### Auto night light

Conveniently illuminates the surface beneath the microwave. includes programmable timer



### New appearance

Design features such as the large, arced window and sculptured handle complement other GE Profile appliances



### Large capacity

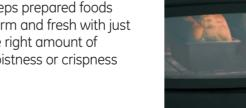
Two fixed full-width racks and 1.7 cu. ft. capacity provide one of the largest usable capacities in the industry



### Warming oven

Keeps prepared foods warm and fresh with just the right amount of moistness or crispness





### The inside story: Over-the-range convection microwave oven



Capacity and wattage 1.7 cu ft. oven; 1000 microwave watts; 1550 convection watts



Fast Bake
Delivers oven-quality
results up to 25% faster
than conventional cooking



Multi-level cooking
Two fixed, full-width oven
racks permit simultaneous
cooking of multiple dishes



### Three ovens in one feature



Convection oven
Produces flavorful, beautifully browned results



Halogen interior lighting

Helps you monitor food as it cooks



### Stainless steel interior

Reflects heat and surface cleans quickly and easily



### Turntable on/off

Ideal for oversized, oblong-shaped dishes





### Sensor microwave oven

Uses built-in sensors to automatically set power and time based on food moisture levels



### Warming oven

Keeps prepared foods perfectly warm and fresh

### Dare to compare

### Feature to be compared



### GE Profile™ convection microwave

The bright glossy stainless steel interior

- Reflects heat
- Easily wipes clean
- Self communicates a quality message



Whirlpool dull gray green interior

- Requires explanation
- Does not reflect heat
- Does not self communicate quality





JVM1790 microwave cook

- Two full width oven racks combined with convection fan and 1550 watt convection element allows 2 rack convection roasting
- 3 level microwave cooking/reheating is possible



• Whirlpool G2 has only 1 rack

Whirlpool G2 microwave oven

- No convection fan
- No convection element around the fan
- When microwave cooking, Whirlpool has only 2 level cooking

### Claim P.O.P.



Model JVM2070 Pub. No. 4-D005




Model JVM2050 Pub. No. 4-D005



Model JE1860 Pub. No. 4-D005



Model JE1460 Pub. No. 4-D005



Top-rated Microwave Ovens Merchandiser Pub. No. 4-D005

### Show and tell



### Demo mode

- Unplug oven for at least 3 minutes
- Plug oven in
- When oven displays "SET Clock" touch and hold both the POWER LEVEL and START/PAUSE pads for at least 3 seconds, until display shows "DEMO MODE"
- To exit DEMO MODE, unplug oven for at least 30 seconds, when oven displays "SET Clock" touch and hold both the POWER LEVEL and START/PAUSE pads for at least 3 seconds, display will show DEMO MODE OFF.
   When the oven is in DEMO MODE the controls will function but the oven will not heat nor will it generate microwave energy.



### JVM1790

### Demo 1

Crescent rolls

Pillsbury Original 8 quick dinner rolls

- Place 4 or all 8 on a dark non-stick tray.
- Select: Convection bake
- Preheat oven per package instructions
- Bake for the time shown on the package.
- Bake on a cookie sheet on either of the two full-width oven racks

### Demo 2

Chocolate chip cookies
Pillsbury Ready-to-bake Chocolate chip
with Hershey's chocolate chips
(the 20 cookie package)

- Use a dark non-stick pan
- Select: Convection Bake
- Preheat oven per package instructions
- Bake for the time shown o the package.
- Bake on a cookie sheet on either of the two full-width oven racks.



# Tubular free-standing display

Designed to display a free-standing range and an Advantium® or Spacemaker® microwave oven. 72-1/2"H x 32-1/4"W x 25"D Pub. No. 4-D001



# Free-standing or slide-in/drop-in display

Designed to display a free-standing, slide-in or drop-in range and an Advantium or Spacemaker microwave oven. 82"H x 44"W x 26-3/4"D Pub. No. 3-D131



# Tubular slide-in or drop-in display

Designed to display a Spacemaker® microwave or Advantium® oven and a slide-in or drop-in range\* 72-1/2"H x 44"W x 25"D Pub. No. 4-D371



# 30" wall oven display

Designed to display a Spacemaker® microwave or Advantium oven, 30" single wall oven and a 30" cooktop 82"H x 44"W x 26-3/4"D Pub. No. 3-D081

### Over-the-range second oven options



# GE Profile™ over-the-range convection microwave oven JVM1790

- 1.7 cu. ft. capacity, 1000 watts\*
- Convection oven
- Fast Bake (combination convection/microwave cooking)
- Sensor microwave oven
- Warming oven
- Two fixed, full-width oven racks
- Auto Recipe<sup>™</sup> conversion
- Available in stainless, white, bisque and black



# GE Profile™ Advantium 120 above-the-cooktop oven SCA1001

- Speedcook technology—up to 4 times faster than a conventional oven
- Speedcook oven
- Traditional oven
- Sensor microwave oven
- Warming oven
- 100 pre-programmed recipes
- Available in stainless, white, bisque and black



# GE Profile™ Advantium 240 above-the-cooktop oven SCA2000

- Speedcook technology—up to 8 times faster than a conventional oven
- Speedcook oven
- Sensor microwave oven
- 100 pre-programmed recipes
- Auto and Time Defrost
- Halogen interior and cooktop lighting
- Grill tray
- Available in stainless, white, bisque and black





**Advanced Performance** 

Convection cooking combines with microwave power to produce beautifully baked and roasted foods fast.



### Remarkable Versatility

Provides three ovens in one – convection, sensor microwave and warming. Its 1.7 cubic foot capacity is the largest usable capacity in the industry



### **Convenient Operation**

Advanced electronic controls simplify meal preparation. Auto Recipe™ feature converts standard recipe temperatures to proper convection settings automatically.


### Introducing the GE Profile<sup>™</sup> one-day renovation.

The maximum in cooking performance and flexibility

### Out with the old, in with the new!

Now consumers can quickly and easily transform their kitchens by replacing their old free-standing range and hood with a GE Profile slide-in range and Advantium™ 120 oven.

- Offers an **updated built-in look** without the inconvenience and expense of a major renovation.
- Provides tremendous cooking convenience with a variety of high-performance features.
- Saves space, eliminating the need for a countertop microwave oven.





The GE Profile one-day renovation offers a simple, convenient way to enhance a kitchen's look and capabilities.

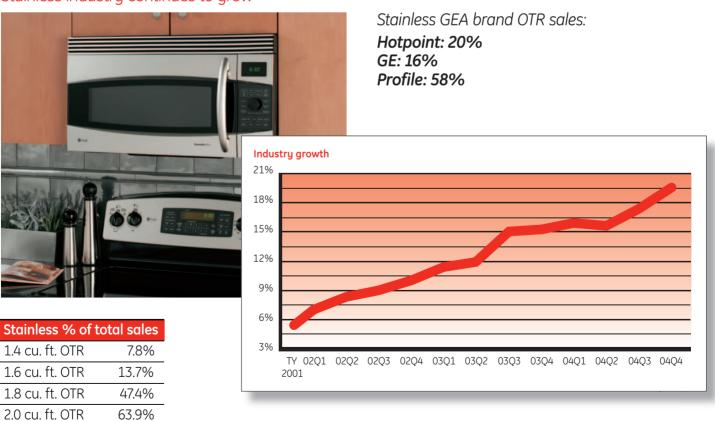
### Industry trends

### Second oven



### Stainless industry continues to grow

62.9% 64.1%



Convection

Advantium

### GE Profile Advantium® wall ovens

	GE Profile™	GE Profile™		
	SCB2001KSS SCB2000FWW SCB2000FCC SCB2000FBB	SCB1001KSS SCB1000KWW SCB1000KCC SCB1000KBB		
Features				
Family-size oven	•	•		
Stainless steel oven interior	•	•		
Cooking modes				
Speedcook	up to 8 times	up to 4 times		
Convection oven	•	•		
Microwave oven Warming	•	•		
Proof		•		
Multilevel		Convection, microwave, warm/proof		
Oven controls				
Controls	Dial & membrane	Dial & glass touch		
Electronic scrolling display	•	•		
Preprogrammed menu items	over 100	over 175		
Help pad	•	•		
Demo mode	•	•		
Interior oven light	•	•		
Beeper sound level control	4 levels	4 levels		
Variable scroll speed	5 speeds	5 speeds		
Custom recipe saver		30		
Cooking complete reminder	•	•		
Child lockout	•	•		
Frameless glass oven door with window		•		
Microwave oven features	•	•		
Sensor	•	•		
Defrost - Auto/Time	•	•		
Microwave power output watts	950	975		
Appearance				
	Stainless steel	Stainless steel		
Color appearance	<u>White</u> <u>Bisque</u> Black	White Bisque Black		
New Profile sculptured handle	DIUCK	BidCK		
Weights & Dimensions				
Overall oven interior dimensions				
(in inches)				
Height	8-13/32	8-1/2		
Width	18-29/32	20-1/16		
Depth	13-19/32	17		
Overall dimensions (in inches)				
Exterior width (W)	29-25/32	26-3/4		
Exterior height (H)	21-7/8	19-1/32		
Exterior depth, not including handle (D)	15-27/32	21-1/2		
Oven cabinet width required (in inches)	30	25-1/4		
Cutout height	21	17-1/2		
Cutout width	28-1/2	25-1/4		
Cutout depth	19	23-1/2		
Approx. shipping weight (lbs.)	101	101		
Power/Ratings	010110001155	4001/501		
Input volt/hertz	240V/208V 60Hz	120V/60Hz		
Input amps/watts (max)	30A/6.3KW-total	15A/1.8KW		
Accessories	_	_		
Cookbook	•	•		
Cooking guide	•	•		
Grill tray	•	_		
Cooking tray	•	•		
Microwave tray Rack	•	•		
Rack Broil/Toast tray	-	•		
Broll/ loast tray Trim kit	<del> </del>	•		
Warranty				
Full one-year in-home warranty*	•	•		
Full ten-year lamp warranty*	•	_		
Full three-year lamp warranty*	<u> </u>	•		
cc gcar ramp warranty	1	ļ		
Limited nine-year magnetron warranty*				

(10 years total)

\*See written warranty for details.

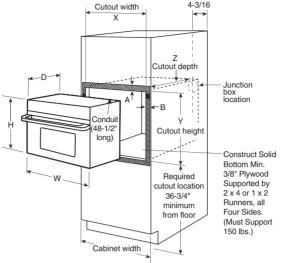
240-Volt electric wall ovens are not approved for installation with a plug and receptacle. They must be hard wired in accordance with installation instructions.

 $\label{lem:mortant:} \textbf{Important:} \ \ \text{Before installing, consult installation instructions packed with product for current dimensional data.}$ 

Note: Cabinets installed adjacent to wall ovens must have an adhesion spec of at least a 194°F temperature rating.



### Advantium wall oven dimensions and cabinet installation (in inches)



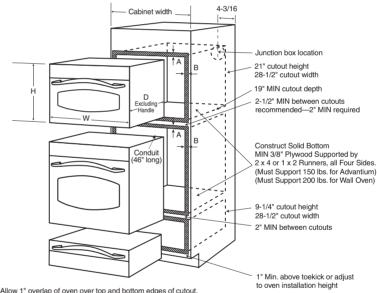
adjacent to wall ovens must have an adhesion spec of at least 194°F temperature rating. **Note:** 2" minimum between

Note: Cabinets installed

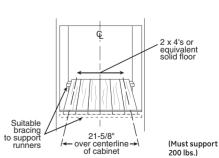
Note: 2" minimum between cutouts when installed above warming drawer or single wall oven.

A=Allow 1" overlap of oven over top and bottom edges of cutout. B=Allow 11/16"-3/4" for overlap of oven over side edges of cutout.

### GE Profile cooking tower dimensions and cabinet installation (in inches)



A=Allow 1" overlap of oven over top and bottom edges of cutout. B=Allow 11/16"-3/4" for overlap of oven over side edges of cutout.

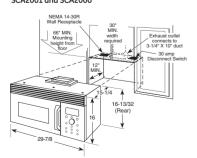


	Cabinet Width	W Width	H Height	D Depth (excluding handle)	X Cutout Width	Y Cutout Height	Z Cutout Depth
SCB2000/1	30	29-25/32	21-7/8	15-7/32	28-1/2	21	19
SCB1000/1: 27" Installation without trim kit	27	26-3/4	19-1/32	21-1/2	25-1/4	17-1/2	23-1/2
SCB1000/1: 30" Installation with trim kit	30	29-3/4	19-1/32	21-1/2	25-1/4	17-1/2	23-1/2

### GE Profile Advantium above-the-cooktop ovens

	GE Profile		
	SCA2001KSS SCA1001KSS		
	SCA2000FWW	SCA1000HWW	
	SCA2000FCC	SCA1000HCC	
	SCA2000FBB	SCA1000HCC SCA1000HBB	
Features			
Family-size oven	•	•	
Stainless steel oven interior	•	•	
Cooking modes			
Speedcook	up to 8 times	up to 4 times	
Traditional oven	ap to o times	•	
Microwave oven	•	•	
Warming		•	
Oven controls			
Controls	Dial & membrane	Dial & buttons	
Electronic scrolling display	• Didi & membrane	• Diar & Dattoris	
Preprogrammed menu items	over 100	over 100	
Help pad	Over 100	Over 100	
Demo mode		•	
	•	•	
Interior oven light	4 levels	4 levels	
Beeper sound level control			
Variable scroll speed	5 speeds	5 speeds	
Cooking complete reminder	•	•	
Child lockout	•	•	
High capacity cooktop vent fan	2 speed	2 speed	
Full-view cooktop lighting	•	•	
Programmable night light	•	•	
Frameless glass oven door with window	•	•	
Microwave oven features			
Sensor	•	•	
Defrost	•	•	
Microwave power output watts	950	900	
Appearance			
	Stainless steel	Stainless steel	
	<u>White</u>	White	
	<u>Bisque</u>	<u>Bisque</u>	
Color appearance	Black	Black	
New Profile sculptured handle	•	•	
Weights & Dimensions			
Overall oven interior dimensions (in inches)			
Height	8-13/32	8-7/32	
Width	18-29/32	21-3/32	
Depth	13-19/32	14-3/32	
Overall dimensions (in inches)			
Exterior height (front)	16	16	
Exterior height (rear)	16-13/32	16-13/32	
Exterior width	29-7/8	29-7/8	
Exterior watth  Exterior depth (not including handle)	15-1/4	15-3/8	
Approx. shipping weight (lbs.)	101	95	
Power/Ratings	101	33	
	240V/60Hz	120V/60Hz	
Input volt/hertz			
input amps/watts (max)	30A/6.3KW-total	15A/1.7KW-total	
Accessories	_		
Cookbook	•	•	
Cooking guide	•	•	
Grill tray	•		
Cooking tray	•	•	
Microwave tray	•	•	
Warranty			
Full one-year in-home warranty*	•	•	
Full ten-year lamp warranty*	•		
Full three-year lamp warranty*	· · · · · · · · · · · · · · · · · · ·	•	
Limited nine-year magnetron warranty*			
(10 years total)	•	•	
		-	

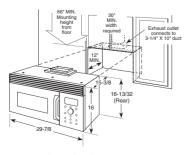
## Advantium 240 above-the-cooktop oven dimensions (in inches) Models SCA2001 and SCA2000



### Advantium 240 volt plug requirement

HIPORTAIN: PLEASE READ CAREFULLY FOR PERSONAL SAFETY. THIS APPLIANCE MUST BE PROPERLY GROUNDED TO AVOID SEVERE OR FATAL SHOCK. OR THE PROPERLY GROUNDED TO AVOID SEVERE OR FATAL SHOCK OR SHOWN OF THE PROMES FROM THE POWER OR REMOVE ANY OF THE PROMES FROM THE POWER CORD. DO NOT USE WITH AN EXTENSION CORD. NEMA 14-30R Wall Receptocle Ensure proper ground exists before use.

Advantium 120 above-the-cooktop oven dimensions (in inches) Models SCA1001 and SCA1000



# For 240 and 120 Advantium above-the-cooktop models Filler panel kits JX40WH-White JX41-Black

**Note:** Outside venting is optional. Vent (duct) can be horizontal or vertical.

### GE Profile Spacemaker® convection/microwave ovens

	l
	GE Profile™
	<u>JVM1790SK</u> JVM1790WK
	JVM1790VK JVM1790CK
	JVM1790BK
Capacity	
Oven cavity (cu. ft.)	1.7
Features	
Watts—microwave (IEC-705 test procedure)	1000
Heater wattage	1550
Controls  Emart Central system w/interactive display	Membrane/dial
SmartControl system w/interactive display  Electronic scrolling digital display w/clock and AM/PM	2-line
Variable scroll speed	5 speed
Help pad	•
Concurrent programming	•
Display On/Off	•
Bilingual display (English/Spanish)	•
Cavity lighting	Halogen
Cooktop lighting	Halogen
Turntable	On/Off
Sensor controls Cook	Chicken, Fish, Potato
Beverage	CHICKEH, FISH, POLULO
Popcorn	•
Reheat	•
Vegetables (canned/fresh/frozen)	•
Convection controls	•
Convection Bake	•
Fast Bake	•
Warm Auto Recipe™ conversion	•
Express Cook (1-6 minutes)	
Instant On controls	•
Time cook	1&11
Add 30 Seconds	•
Temp cook	•
Auto/Time defrost	•/•
Fast defrost	•
Power levels	10
Programmable night light	•
Timer On/Off Variable beeper volume control	4 levels
Cooking complete reminder	4 levels
Child lockout	•
Venting	3 speed
Appearance	·
	<u>Stainless steel</u>
	<u>White</u>
Color appearance	<u>Bisque</u> Black
Color appearance	Black
	White
	<u>Bisque</u>
Case color	Black
Designer-style handle	•
Weights & Dimensions	21 5/0 1/. 1/ 0 5/16
WxHxD (in inches) Cavity	21-5/8 x 14-1/4 x 9-5/16 29-15/16 x 15-3/8 x 16-7/16
Exterior Approx. shipping weight (lbs.)	29-15/16 x 15-3/8 x 16-//16 98
Power/Ratings	30
Input Volt/Hertz	120V/60Hz
Input Amps/Watts (max)	15A/1.5KW
Accessories	
Convection rack	2 (2 positions)
Cooking guide	•
Cookbook	•
Recirculating charcoal filter kit (opt.)	JX81A
	<u>JX41</u> JX40
	<u>Jx40</u> N/A
Filler panel kit (opt.)	JX41
Warranty	
Full one-year in home warranty*	•
Limited nine-year magnetron warranty* (10 years total)	•

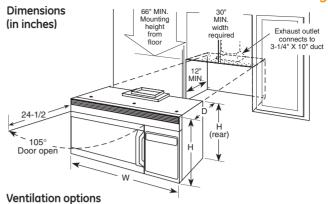
<sup>\*</sup>See written warranty for details

Model	Recirculating charcoal filter kit	Filler panel kit
JVM1790SK	JX81D	JX41
JVM1790WK	JX81D	JX40
JVM1790CK	JX81D	_
JVM1790BK	JX81D	JX41
SCA1001KSS	JX81A	JX41
SCA1000HWW	JX81A	JX40

Model	Recirculating charcoal filter kit	Filler panel kit
SCA1000HCC	JX81A	_
SCA1000HBB	JX81A	JX41
SCA2001KSS	JX81A	JX41
SCA2000FWW	JX81A	JX40
SCA2000FCC	JX81A	_
SCA2000FBB	JX81A	JX41



This information is not intended to be used for installing unit described. Before installing, consult installation instructions packed with product/kit for current dimensional data.



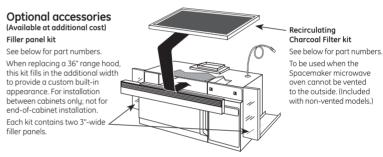
The Spacemaker convection/microwave and Spacemaker microwave ovens are designed for adaptation to the following three types of ventilation:

Outside exhaust (Vertical—as shown above)

Outside exhaust (Horizontal)

Recirculating (Non-vented ductless—see Filter Kit Drawing, order JX81A, JX81B, JX81D, JX81H or JX81J) Requires 120V grounded outlet. Electrical receptacle must be located in cabinet above Spacemaker microwave/convection and Spacemaker microwave ovens. No additional wiring, venting or cabinet rebuilding necessary in many cases. Complete detailed, easy-to-follow installation instructions and convenient full-size templates are packed with product.

**Important:** When installing these ovens over a range, allow minimum of 2" from bottom of microwave oven to top of range backguard to allow for removal of light covers.





This information is not intended to be used for installing unit described. Before installing, consult installation instructions packed with product/kit for current dimensional data.



### A Century of Quality and Innovation

For more than a century, GE has been committed to producing innovative products that change the way people live. The result of thorough research and rigorous testing, GE appliances are designed for years of dependable performance.

Today, the GE tradition of quality and innovation continues.

General Electric Company Louisville, KY 40225 ge.com