GSHF6PHX

GE® 25.4 Cu. Ft. Side-By-Side Refrigerator with Dispenser

Dimensions and Installation Information (in inches)

Overall Dimensions	Height to top of hinge (in.) A	69-1/2
	Height to top of case (in.) B	68-3/4
	Case depth without door (in.) C [†]	28
	Case depth less door handle (in.) D [†]	32-1/2
	Case depth with door handle (in.) E [†]	35
	Depth with fresh food door open 90° (in.) \mathbf{F}^{\dagger}	50-1/8
	Width (in.) G	35-3/4
	Width with door open 90° inc. door handle (in.) H	43-5/8
Air Clearances	Each side (in.)	1/8
	Top (in.)	1
	Back (in.)	1

†Water hook-up fits in back air clearance when calculating installation depth.

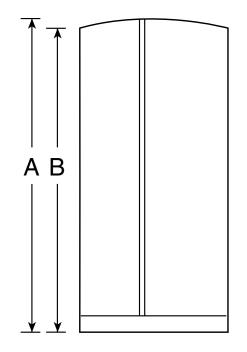
If installed against a wall, allow clearance of 14-3/16" on freezer side to remove bin.

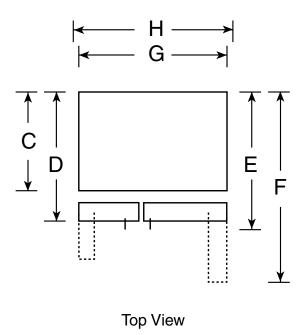
Clearance required to remove fresh food full-size pan without disassembling is 18-15/16".

Allow additional space for any necessary leveling adjustments.

For answers to your Monogram,® GE Profile™ or GE® appliance questions, visit our website at ge.com or call GE Answer Center® service, 800.626.2000.

imagination at work













GSHF6PHX

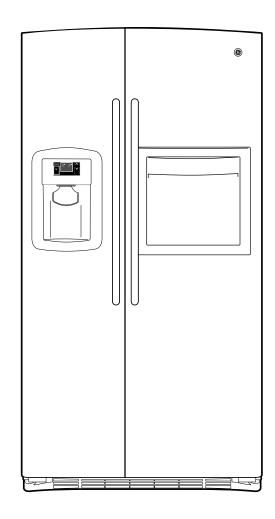
GE® 25.4 Cu. Ft. Side-By-Side Refrigerator with Dispenser

Features and Benefits

- High-gloss crown doors with hidden hinges Step up to a smooth finish with rounded doors and the clean look of concealed hinges
- ClimateKeeper™ system Electronic controls, multiple electronic sensors and a multi-flow air system help provide even cooling
- Refreshment center Satisfy your cravings with quick, easy access to common items
- External controls with actual-temperature display and UltraFlow100 See the exact temperature and dispense 100 ounces of filtered water per minute
- Quick Ice™ setting Speed up your icemaker to keep up with your life
- Freshness Center™ (3-Stack Drawer System) Maintain fresh tastes with three specialized drawers that control humidity and temperature
- Integrated Ice™ system Designed to give you more room to store your favorite frozen foods
- In-the-door beverage rack Beverages are easy to grab when you're on the go
- Adjustable, slide-out spillproof glass shelves Adjustable shelves are designed to make clean up quick and easy
- QuickSpace[™] shelf Tall containers area snap with a quick slide of the retractable shelf
- GE water filtration one year filter Removing impurities means fresh-tasting water for your family
- FrostGuard™ technology Controlled defrosting keeps frozen foods from feeling the burn
- AutoEnergy saver Senses door openings and adjusts refrigeration operation cycles accordingly
- Model GSHF6PHXWW White on white
- Model GSHF6PHXBB Black on black









partner, GE has determined that this product meets the ENERGY STAR guidelines for energy efficiency.