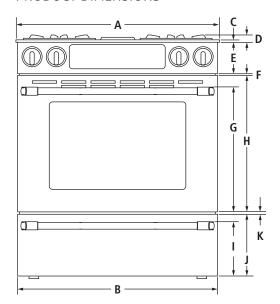
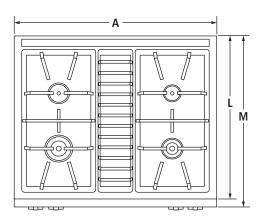
# 30" SLIDE-IN PRO-STYLE® DUAL-FUEL AND GAS RANGES JDS8860BDP, JGS8860BDP – 30¾" x 37¼" x 291/8"

# PRODUCT DIMENSIONS



**FRONT VIEW** 



**TOP VIEW** 

MC	DDEL#	JDS8860BDP JGS8860BDP						
		in	cm					
Α	Overall width	30¾	78.1					
В	Width of door/drawer	293/4	75.6					
C	Height of cooking surface 3/8							
D	Height with grates	1 1/2	3.7					
U	Height with vent*	13/4	4.4					
Ε	Height of control panel	41/8	10.6					
F	Space between door and control panel 5/8 1.							
G	Height to top of oven handle 19 48.2							
Н	Height of door	201/4	51.5					
1	Height to top of warming drawer handle	7	17.7					
J	Height of warming drawer	85/8	22.0					
K	Space between door and warming drawer	7/8	2.3					
L	Depth of cooking surface 233/8 59.5							
M	Depth to edge of control panel	251/2	64.7					

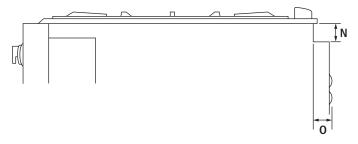
<sup>\*</sup>Model JGS8860BDP.

# 30" SLIDE-IN PRO-STYLE® DUAL-FUEL AND GAS RANGES JDS8860BDP, JGS8860BDP – 30¾" x 37¼" x 291%"

# DIMENSIONS AS INSTALLED Wall A\*B\* C\* D\* Fioor Fioor

MOE	DEL #	JDS8860BDP JGS8860BDP			
		in	cm		
<b>A</b> *	Height to top of grates (min.)	371/4	94.5		
В*	Height to top of cooking surface (min.)	361//8	91.9		
<b>C</b> *	Height to top of door (min.)	30%	78.4		
D*	Height to top of oven handle (min.)	291/2	74.8		
E*	Height to top of warming drawer (min.)	95/8	24.5		
F*	Height to top of warming drawer handle	85/8	21.7		
G*	Height to top of countertop (min.)	35¾	90.8		
Н*	Height to top of vent (min.)**	371/2	95.2		
I	Depth with door fully open	451/4	114.8		
J	Depth with handles	291/8	74.0		
K	Depth with control panel	27	68.5		
L	Depth without door	243/8	61.8		
M	Depth with door	263/8	67.0		
N	Height of countertop channel	15/8	4.0		
0	Depth to countertop channel	15/8	4.0		
OPTI	ONAL ACCESSORIES				
Р*	Height to top of 12" stainless steel backsplash (min.)	473/4	121.3		
Q*	Height to top of 30" stainless steel backsplash (min.)	65¾	167.0		

<sup>\*</sup>Add up to 13/4" (4.4 cm) to height with leg levelers fully extended.



SIDE VIEW - COUNTERTOP CHANNEL DETAIL

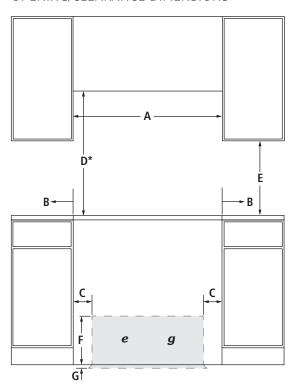
**SIDE VIEW** 



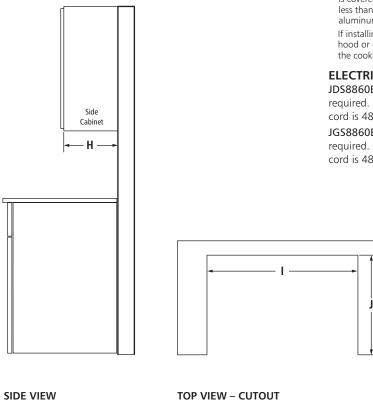
<sup>\*\*</sup>Model JGS8860BDP.

### 30" SLIDE-IN PRO-STYLE® DUAL-FUEL AND GAS RANGES JDS8860BDP, JGS8860BDP - 303/4" x 371/4" x 291/8"

### OPENING/CLEARANCE DIMENSIONS



**FRONT VIEW** 



MOD	DEL#	JDS8860BDP JGS8860BDP					
		in	cm				
Α	Width of combustible area above cooking surface (min.)	30	76.2				
В	Width from cooktop to fixed wall or other combustible material (min.)	3	7.6				
С	Width from electrical installation area to cabinet (min.) 5½ 14.						
D*	Height to bottom of uncovered wood or metal cabinet above cooking surface (min.)	30	76.2				
Е	Height to bottom of uncovered wood or metal cabinet (min.)	18	45.7				
F	Height of electrical installation area (max.)	10	25.4				
G	Depth of electrical installation area (max.)	21/4	5.7				
Н	Depth of upper cabinet (recommended)	13	33.0				
ı	Width of cutout	30	76.2				
J	Depth of cutout	24	61.0				
K	Width to power cord	91/4	23.5				
L	Width to gas inlet	41/2	11.5				
М	Height to gas inlet	31//8	8.0				
е	Recommended junction box location						
g	Recommended gas access location						

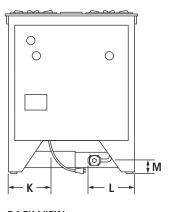
<sup>\*</sup>Dimension can be reduced by 6" (15.2 cm) when bottom of wood or metal cabinet is covered by not less than 1/4" (0.6 cm) flame retardant millboard covered with not less than No. 28 MSG sheet metal, 0.015" (0.4 mm) stainless steel, 0.024" (0.6 mm) aluminum or 0.020" (0.5 mm) copper.

If installing a hood or microwave hood combination above the range, follow the hood or microwave hood combination instructions for dimensional clearances above the cooking surface.

### **ELECTRICAL REQUIREMENTS**

JDS8860BDP: 240 volt, 60 Hz, AC only, 40-amp fused, grounded circuit is required. A dedicated circuit is recommended. Minimum length of power cord is 48" (121.9 cm).

JGS8860BDP: 120 volt, 60 Hz, AC only, 15-amp fused, grounded circuit is required. A dedicated circuit is recommended. Minimum length of power cord is 48" (121.9 cm).



**BACK VIEW** 

# VENTILATION SELECTION CHART - RANGETOPS AND RANGES

	PRO-STYLE™ HOODS		ODS	EURO-STYLE ISLAND-MOUNT HOODS		EURO-STYLE WALL-MOUNT HOODS		GLASS COLLECTION ISLAND-MOUNT HOOD			PERIMETRIC HOOD		BRONZE JNT HOODS	EURO-STYLE TELESCOPING DOWNDRAFT SYSTEMS	CUSTOM HOOD LINERS		OVER-THE- RANGE MICROWAVE OVENS
															UXL60		
MODEL #	JXW9048WP		JXW9030WP JXU9130WP	JXI8042WS	JXI8036WS	JXW8036WS		JXI5036WS	JXW5036WS	JXW5030WS	JXP5032WS	JXW6036WR	JXW6030WR	JXD7036YS JXD7030YS	1200 or 600 CFM <sup>A</sup>	600 CFM <sup>B</sup>	JMV9186W JMV8208W
PRO-STYLE® RANGETOPS	1					111111111111111111111111111111111111111	,			,		,					
48-INCH (more than 60,000 BTU total)																	
JGCP548WP – 6 Burners & Griddle	*	_		_	_	_	_	_	_	_		_	_	_	*	_	
36-INCH (less than 60,000 BTU total)								1									
JGCP536WP – 4 Burners & Griddle	*	*	_				_	-	•	_	•		_	_	*	*	
36-INCH (more than 60,000 BTU total)																	
JGCP436WP – 6 Burners	*	*	_	_	_	_	_	_	_	_			_	_	*	_	
30-INCH (less than 60,000 BTU total)						1			I			1	1				1
JGCP430WP – 4 Burners		*	*											_	*	*	
48-INCH (less than 60,000 BTU total)						1											
JGD8348CDP – 4 Burners & Grill Assembly		_			_	T _		_			T _				*		
PRO-STYLE® DUAL-FUEL AND GAS RANGE	:S																
48-INCH (more than 60,000 BTU total)																	
JDRP548WP – 6 Burners & Griddle	*	_		_	_			_		_				_	*	_	
JGRP548WP – 6 Burners & Griddle	*	_	_	_	_	_	_	_	_	_	_	_	_	_	*	_	_
36-INCH (less than 60,000 BTU total)												,					
JDRP536WP – 4 Burners & Griddle	*	*	_				_	-		_	•		_	_	*	*	-
JGRP536WP – 4 Burners & Griddle	*	*	_	•	•		_	-	•	_	•	•	_	_	*	*	_
36-INCH (more than 60,000 BTU total)																	
JDRP436WP – 6 Burners	*	*	_	_	_	_	_	_	_	_	_	_	_	_	*	_	_
JGRP436WP – 6 Burners	*	*	_	_	_	_	_	_	_	_	_	_	_	_	*	_	
30-INCH (less than 60,000 BTU total)																	
JDRP430WP – 4 Burners	_	*	*		•	•	•	-	•	•	•	•	•	_	*	*	
JGRP430WP – 4 Burners		*	*			<u> </u>		-	•		•				*	*	<u> </u>
SLIDE-IN RANGES																	
Dual-Fuel and Gas Conventional (less the	an 60,000 BT	(U total)				1	1		ı	1					I		
JDS8860BDP – 4 Burners	•	*	*	•	*	*	*	*	*	*	*	•	•	_	*	*	•
JDS8850CD – 4 Burners	•	•	-	•	*	*	*	*	*	*	*	•	•	_	*	*	•
JGS8860BDP – 4 Burners	•	*	*	•	*	*	*	*	*	*	*	•	•	_	*	*	•
JGS8850CD – 4 Burners	•	•	•	•	*	*	*	*	*	*	*	*	*		*	*	•
ELECTRIC CONVENTIONAL																	
JES8850CA – 5 Elements	•	•	12000/5 11/00/	•	*	*	*	*	*	*	*	•	•	_	*	*	•

 $A. \ Custom \ hood \ liners \ can \ be \ used \ with \ any \ of \ the \ following \ blower \ motors: \ UXB1200DYS, \ UXB0600DYS, \ UXI1200DYS \ or \ UXI0600DYS.$ 

B. Blower motor UXB0600DYS is rated for up to 65,000 BTUs and can be used with the rangetops and ranges indicated.

KEY						
*	Style and Performance Pair					
-	Performance Pair					
_	Not Recommended					

