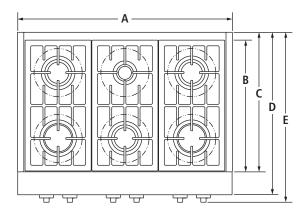
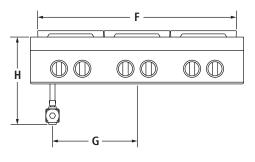
36" PRO-STYLE® RANGETOP JGCP436WP – 35<sup>3</sup>/<sub>4</sub>" x 14<sup>5</sup>/<sub>8</sub>" x 28<sup>3</sup>/<sub>8</sub>"

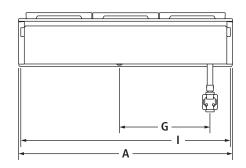
# PRODUCT DIMENSIONS



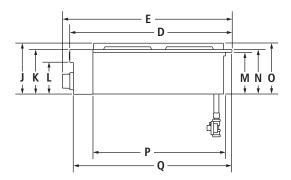
**TOP VIEW** 



FRONT VIEW



**BACK VIEW** 



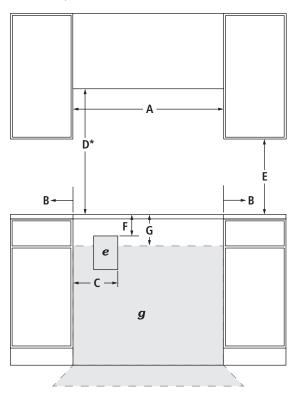
SIDE VIEW

MOD	PEL #	JGCP436WP				
		in	cm			
Α	Overall width	35¾	90.7			
В	Depth of grates	213/4	55.2			
С	Depth without control panel	231/4	59.0			
D	Depth with control panel overhang	271/8	68.9			
E	Depth with knobs	283/8	72.0			
F	Width of grates	33	83.8			
G	Center of rangetop to center of gas inlet	141/8	35.9			
Н	Height from gas inlet to cooking surface	145/8	37.1			
1	Width of recessed rangetop	35	89.0			
J	Height including grates	81/2	21.7			
K	Height of control panel	71/2	19.0			
L	Height to bullnose	53/8	13.5			
М	Height of recessed rangetop	7	17.7			
N	Height to cooking surface	73/8	18.8			
0	Height of recessed rangetop with grates	81/2	21.6			
Р	Depth of recessed rangetop	221/8	56.3			
Q	Depth with control panel	261/2	67.3			

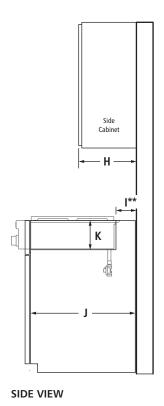


36" PRO-STYLE® RANGETOP JGCP436WP – 35¾" x 145%" x 28¾"

#### OPENING/CLEARANCE DIMENSIONS



**FRONT VIEW** 



MODE	JGCP436WP								
		in	cm						
Α	Width of combustible area above cooking surface (min.)  36 9								
В	Width from rangetop to fixed wall or other combustible material (min.)	6	15.2						
С	Width to inner edge of outlet (max.)	16	40.6						
D*	Height to bottom of uncovered wood or metal cabinet above cooking surface (min.)	42	106.7						
E	Height to bottom of uncovered wood or metal cabinet (min.)	18	45.7						
F	Height to top edge of outlet (min.)	10	25.4						
G	Height to gas supply line area	14	35.6						
Н	Depth of upper cabinet (recommended)	13	33.0						
l**	Depth from cutout to wall	13/4	4.4						
J	Depth of cabinet	24	61.0						
K	Height from cabinet to countertop	71/4	18.4						
L	Width of cutout (countertop and cabinet) 351/4 89								
M	Width of gas opening	121/2	31.7						
N	Width from cutout to gas opening	2	5.1						
0	Width of notch	3/8	1.0						
	Zero clearance	<sup>5</sup> /16	8.0						
Р	Width of cutout (countertop only)	36	91.4						
	Zero clearance	35%	91.1						
Q	Depth of gas opening	67/8	17.5						
R	Depth from cutout to gas opening	3/4	1.9						
S	Depth of cutout (countertop and cabinet)	221/4	56.5						
e	Recommended electrical outlet location								
g	g Recommended gas supply line location								
de the state of			4.4						

<sup>\*</sup>Dimension can be reduced by 6" (15.2 cm) when bottom of wood or metal cabinet is covered by not less than  $\frac{1}{4}$ " (0.6 cm) flame retardant millboard covered with not less than No. 28 MSG sheet metal, 0.015" (0.4 mm) stainless steel, 0.024" (0.6 mm) aluminum or 0.020" (0.5 mm) copper.

## **GAS REQUIREMENTS**

### **Natural Gas**

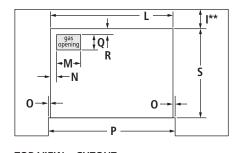
This rangetop is factory-set for use with natural gas.

### LP Gas Conversion

Conversion must be done by a qualified service technician. To convert to LP gas, use the LP gas conversion kit provided with the rangetop.

#### **ELECTRICAL REQUIREMENTS**

120 volt, 60 Hz, AC only, 15-amp fused, electrical circuit is required. A time-delay fuse or dedicated circuit is recommended.



**TOP VIEW – CUTOUT** (solid platform not shown)



If installing a hood above the rangetop, follow the hood instructions for dimensional clearances above the cooking surface.

<sup>\*\*</sup>If back wall is constructed of a combustible material and a backsplash is not installed, a 4% "(12.1 cm) minimum clearance is required.

# VENTILATION SELECTION CHART - RANGETOPS AND RANGES

	PRO-STYLE™ HOODS		EURO-STYLE ISLAND-MOUNT HOODS		EURO-STYLE WALL-MOUNT HOODS		GLASS COLLECTION ISLAND-MOUNT HOOD			PERIMETRIC HOOD	C OILED BRONZE WALL-MOUNT HOODS		EURO-STYLE TELESCOPING DOWNDRAFT SYSTEMS			OVER-THE- RANGE MICROWAVE OVENS	
																)36YSS	
MODEL #	JXW9048WP		JXW9030WP JXU9130WP	JXI8042WS	JXI8036WS	JXW8036WS	JXW8030WS	JXI5036WS	JXW5036WS	JXW5030WS	JXP5032WS	JXW6036WR	JXW6030WR	JXD7036YS JXD7030YS	1200 or 600 CFM <sup>A</sup>	600 CFMB	JMV9186W JMV8208W
PRO-STYLE® RANGETOPS																	
48-INCH (more than 60,000 BTU total)																	
JGCP548WP – 6 Burners & Griddle	*	_	_	_	_	_	_	_	_	_	_	_	_	_	*	_	_
36-INCH (less than 60,000 BTU total)								'	1		ı						
JGCP536WP – 4 Burners & Griddle	*	*	_				_	-		_	•		_	_	*	*	_
36-INCH (more than 60,000 BTU total)								'			I.	1					
JGCP436WP – 6 Burners	*	*		_	_			_	_	_	_		_	_	*	_	
30-INCH (less than 60,000 BTU total)																	
JGCP430WP – 4 Burners		*	*								•			_	*	*	
48-INCH (less than 60,000 BTU total)																	
JGD8348CDP – 4 Burners & Grill Assembly		_	_	_	_	_		_	_	_	_		_	_	*	_	_
PRO-STYLE® DUAL-FUEL AND GAS RANGE	S																
48-INCH (more than 60,000 BTU total)	-																
JDRP548WP – 6 Burners & Griddle	*	_	_	_	_	_	_	_	_	_	_	_	_	_	*	_	_
JGRP548WP – 6 Burners & Griddle	*	_	_	_	_	_	_	_	_	_	_	_	_	_	*	_	_
36-INCH (less than 60,000 BTU total)																	
JDRP536WP – 4 Burners & Griddle	*	*	_	•		•	_	-	•	_	•	•	_	_	*	*	_
JGRP536WP – 4 Burners & Griddle	*	*	_	•	•		_	-	•	_	•	•	_	_	*	*	_
36-INCH (more than 60,000 BTU total)																	
JDRP436WP – 6 Burners	*	*	_	_	_	_	_	_	_	_	_	_	_	_	*	_	_
JGRP436WP – 6 Burners	*	*	_	_		_	_	_	_	_	_	_	_		*	_	
30-INCH (less than 60,000 BTU total)																	
JDRP430WP – 4 Burners		*	*	_	•	•	•	-	•	•	•	-	•		*	*	_
JGRP430WP – 4 Burners		*	*					-	•		•				*	*	
SLIDE-IN RANGES																	
Dual-Fuel and Gas Conventional (less the	an 60,000 B	TU total)									ı						
JDS8860BDP – 4 Burners	•	*	*	•	*	*	*	*	*	*	*	•	•		*	*	•
JDS8850CD – 4 Burners	•	•	-	•	*	*	*	*	*	*	*	•	•	_	*	*	•
JGS8860BDP – 4 Burners	•	*	*	•	*	*	*	*	*	*	*	•	•		*	*	•
JGS8850CD – 4 Burners	•	•	-	•	*	*	*	*	*	*	*	*	*		*	*	•
ELECTRIC CONVENTIONAL																	
JES8850CA – 5 Elements	•		-	•	*	*	*	*	*	*	*	-	•		*	*	•

A. Custom hood liners can be used with any of the following blower motors: UXB1200DYS, UXB0600DYS, UXI1200DYS or UXI0600DYS.

B. Blower motor UXB0600DYS is rated for up to 65,000 BTUs and can be used with the rangetops and ranges indicated.

KEY						
*	Style and Performance Pair					
	Performance Pair					
_	Not Recommended					

