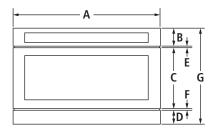
JENN-AIR® DETAILED PLANNING DIMENSIONS

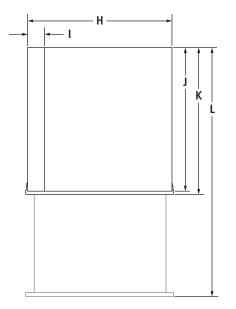
UNDER COUNTER MICROWAVE OVEN WITH DRAWER DESIGN JMD2124W – 23³/4" x 15³/8" x 24¹/2"

MODEL #

PRODUCT DIMENSIONS

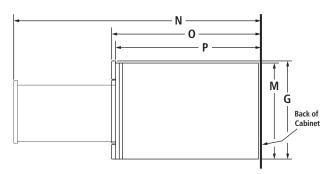


FRONT VIEW



		in	cm
Α	Overall width	23¾	60.4
В	Height of control panel	21/2	6.2
С	Height of drawer	101/2	26.6
D	Height of trim	2	5.1
Е	Space between control panel and drawer	1/8	0.4
F	Space between drawer and trim	1/4	0.5
G	Overall height	153⁄8	39.1
н	Recessed width	215⁄8	54.9
I	Width of conduit channel	45⁄8	11.9
J	Depth without drawer	23 ¹ /2	59.7
К	Depth with drawer	241/2	62.4
L	Depth with drawer fully open	391/2	100.5
М	Recessed height	145⁄8	37.1
N	Depth with drawer fully open Flush receptacle	391/2	100.5
	Non-flush receptacle	44	111.9
0	Depth with drawer Flush receptacle	241/2	62.4
	Non-flush receptacle	29	73.8
Р	Depth without drawer Flush receptacle	231/2	59.7
	Non-flush receptacle	28	71.1

TOP VIEW



SIDE VIEW

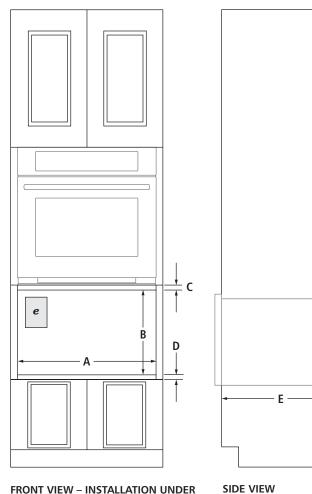


JMD2124W

JENN-AIR[®] DETAILED PLANNING DIMENSIONS

UNDER COUNTER MICROWAVE OVEN WITH DRAWER DESIGN JMD2124W – 23³/4" x 15³/8" x 24¹/2"

OPENING/CLEARANCE DIMENSIONS



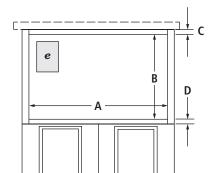
MODEL #		JMD2124W	
		in	cm
Α	Width of cutout	221/8	56.2
В	Height of cutout	147⁄8	37.6
c	Top of cutout to bottom of oven (min.)	2	5.1
C	Top of cutout to bottom of countertop (min.)	2	5.1
D	Bottom of cutout to top of cabinet door (min.)	2	5.1
E	Depth of cutout (min.) with flush receptacle	231/2	59.7
	with non-flush receptacle	28	71.1
е	Recommended electrical connection location		

ELECTRICAL REQUIREMENTS

120 volt, 60 Hz, AC only, 15- or 20-amp fused, grounded circuit is required. A time-delay fuse or dedicated circuit is recommended. Do not use an extension cord.

LOCATION REQUIREMENTS

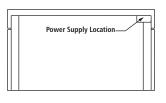
Support structure must be able to support 100 lb (45.4 kg) including microwave oven and contents.



SINGLE OVEN

FRONT VIEW – INSTALLATION UNDER COUNTERTOP





BACK VIEW

