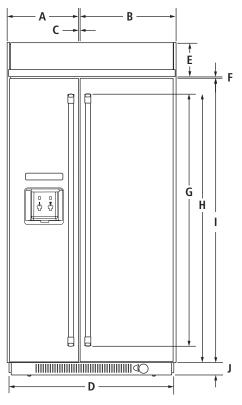
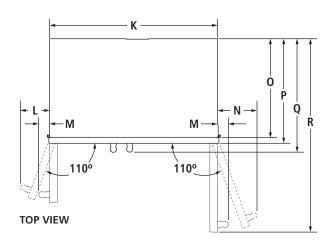
42" SIDE-BY-SIDE REFRIGERATORS WITH DISPENSER

JS42PPDUDE – 42%" x 83%" x 27¾" (with handles) JS42SSDUDE – 42¾" x 83¾" x 27½" (with handles)

PRODUCT DIMENSIONS



FRONT VIEW



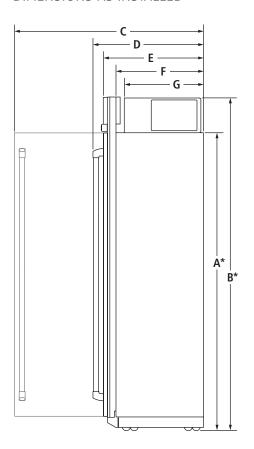
A Width of freezer door (including hinge side offset) B Width of refrigerator door (including hinge side offset) C Space between doors D Overall width (including side trim) E Height of top grille F Space between doors and top grille Height of handles Pro-Style® Stainless Height to top of handles Pro-Style Stainless F Height of doors Height of bottom grille Width from side of refrigerator to freezer handle – door fully open 110° Pro-Style® Stainless Euro Style Stainless Width from side of refrigerator to handle – door open 90° Pro-Style® Stainless Euro Style Stainless Euro Style Stainless Width from side of refrigerator to handle – door open 90° Pro-Style® Stainless Euro Style Stainless D Width from side of refrigerator to refrigerator handle – door fully open 110° Pro-Style® Stainless Euro Style Stainless Euro Style Stainless Euro Style Stainless D Depth without doors P Depth with doors D Silve Stainless D Silve Stainless D Depth with doors D Silve Stainless D Silve Stainless D Depth with doors D Depth with doors D Depth with doors D Silve Stainless D Depth with doors D Silve Stainless D Silve Stainless D Depth with doors D Silve Stainless D Silve Stainless D Depth with doors D Silve Stainless D Silve Stainless D Silve Stainless D Depth with doors D Silve Stainless D Silve Stainless D Depth with doors D Silve Stainless D Silve Stainless D Depth with doors D Silve Stainless	JS42PPDUDE JS42SSDUDE	
A side offset) B Width of refrigerator door (including hinge side offset) C Space between doors D Overall width (including side trim) E Height of top grille F Space between doors and top grille Height of handles Pro-Style® Stainless F Height to top of handles Pro-Style® Stainless F Height of doors Height of doors Height of bottom grille K Width of recessed refrigerator Width from side of refrigerator to freezer handle – door fully open 110° Pro-Style® Stainless Euro Style Stainless Euro Style Stainless Euro Style Stainless Euro Style Stainless Width from side of refrigerator to handle – door open 90° Pro-Style® Stainless Euro Style Stainless D Width from side of refrigerator to refrigerator handle – door fully open 110° Pro-Style® Stainless Euro Style Stainless Euro Style Stainless D Depth without doors P Depth with doors P Depth with doors S Silva Silva Style Stainless P Depth with doors S Silva Silva Style Stwalless S Silva Silva Style Stwalless D Depth without doors S Silva Silva Style Stwalless S Silva Silva Style Stwalless S Silva Silva Style Stwalless D Depth without doors S Silva Silva Style Stwalless D Depth with doors D Depth with doors D Depth with doors D Silva	cm	
hinge side offset) C Space between doors D Overall width (including side trim) E Height of top grille F Space between doors and top grille Height of handles Pro-Style® Stainless Euro Style Stainless Height to top of handles Pro-Style® Stainless F Height of doors Height of doors Height of bottom grille K Width of recessed refrigerator Width from side of refrigerator to freezer handle – door fully open 110° Pro-Style® Stainless Euro Style Stainless F Height of doors At 100 Width from side of refrigerator to freezer handle – door fully open 110° Pro-Style® Stainless Euro Style Stainless Euro Style Stainless Euro Style Stainless D Width from side of refrigerator to refrigerator handle – door open 90° Pro-Style® Stainless Euro Style Stainless Euro Style Stainless Euro Style Stainless D Depth without doors P Depth without doors 25 % 66 66 % 24 66 % 25 % 66 67 % 26 % 66 67 % 26 % 66 68 % 66 % 66 % 66 P Depth without doors 25 % 66 % 66 % 66 P Depth without doors C Space between doors and top grille ### ### ### ### ### ### ### ### ### #	4.4	
D Overall width (including side trim) 423/8 10 E Height of top grille 88/8 2 F Space between doors and top grille 3/8 1 Height of handles 7 Fro-Style® Stainless 50 12 Height to top of handles 8 Fro-Style® Stainless 6311/16 16 Euro Style Stainless 653/4 16 I Height of doors 71 18 J Height of bottom grille 3 7 K Width of recessed refrigerator 41 10 Width from side of refrigerator to 6 freezer handle – door fully open 110° Pro-Style® Stainless 63/4 11 Width from side of refrigerator to 6 freezer handle – door fully open 110° Pro-Style® Stainless 2/8 63/8 Euro Style Stainless 2 5 Width from side of refrigerator to 7 I N Pro-Style® Stainless 9/8 24 Euro Style Stainless 9/8 24 Euro Style Stainless 9/8 25/8 63 D Depth without doors 221/8 56 P Depth with doors 251/8 63	9.7	
E Height of top grille F Space between doors and top grille Height of handles Pro-Style® Stainless G Pro-Style® Stainless Height to top of handles Pro-Style® Stainless Euro Style Stainless 63¹¹¼6 Height of doors Height of bottom grille K Width of recessed refrigerator Width from side of refrigerator to freezer handle – door fully open 110° Pro-Style® Stainless Euro Style Stainless Euro Style® Stainless Euro Style Stainless Euro Style Stainless Euro Style Stainless Euro Style Stainless D Width from side of refrigerator to refrigerator handle – door fully open 110° Pro-Style® Stainless Euro Style Stainless Euro Style Stainless D Depth without doors P Depth with doors 22½8 63 65 65 65 65 65 65 65 65 65	1.0	
F Space between doors and top grille Height of handles Pro-Style® Stainless Euro Style Stainless Fro-Style® Stainless Euro Style Stainless Fro-Style® Stainless Euro Style Stainless Euro Style Stainless Euro Style Stainless Fro-Style®	07.6	
Height of handles Pro-Style® Stainless Euro Style Stainless Height to top of handles Pro-Style® Stainless Euro Style Stainless Euro Style Stainless Euro Style Stainless Height of doors Height of bottom grille Width of recessed refrigerator Width from side of refrigerator to freezer handle – door fully open 110° Pro-Style® Stainless Euro Style Stainless Width from side of refrigerator to handle – door open 90° Pro-Style® Stainless Width from side of refrigerator to refrigerator handle – door fully open 110° Pro-Style® Stainless Euro Style Stainless Euro Style Stainless Depth without doors Pro-Style® Stainless Depth without doors Pro-Beth with doors	1.7	
Euro Style® Stainless Euro Style Stainless Height to top of handles Pro-Style® Stainless Euro Style Stainless Euro Style Stainless Euro Style Stainless Height of doors Height of bottom grille Width of recessed refrigerator Width from side of refrigerator to freezer handle – door fully open 110° Pro-Style® Stainless Width from side of refrigerator to handle – door open 90° Pro-Style® Stainless Euro Style Stainless Width from side of refrigerator to handle – door open 90° Pro-Style® Stainless Euro Style Stainless Euro Style Stainless Did the from side of refrigerator to refrigerator handle – door fully open 110° Pro-Style® Stainless Euro Style Stainless Did the from side of refrigerator to refrigerator handle – door fully open 110° Pro-Style® Stainless Euro Style Stainless Did the from side of refrigerator to refrigerator handle – door fully open 110° Pro-Style® Stainless Euro Style Stainless Did the from side of refrigerator to refrigerator handle – door fully open 110° Pro-Style® Stainless Euro Style Stainless Did the from side of refrigerator to refrigerator handle – door fully open 110° Pro-Style® Stainless Euro Style Stainless Did the from side of refrigerator to refrigerator handle – door fully open 110° Pro-Style® Stainless Euro Style Stainless Did the from side of refrigerator to refrigerator handle – door fully open 110° Pro-Style® Stainless Euro Style Stainless Did the from side of refrigerator to refrigerator handle – door fully open 110° Pro-Style® Stainless Euro Style Stainless Did the from side of refrigerator to refrigerator to refrigerator handle – door fully open 110° Pro-Style® Stainless of the from side of refrigerator to refrigerator handle – door fully open 110° Pro-Style® Stainless of the from side of refrigerator to refrigerator handle – door fully open 110° Pro-Style® Stainless of the from side of refrigerator to refrigerator handle – door fully open 110° Pro-Style® Stainless of the from side of refrigerator to refrigerator handle – door fully open 110° Pro-S	1.0	
Height to top of handles Pro-Style® Stainless Euro Style Stainless I Height of doors Height of bottom grille Width of recessed refrigerator Width from side of refrigerator to freezer handle – door fully open 110° Pro-Style® Stainless Euro Style Stainless Width from side of refrigerator to handle – door open 90° Pro-Style® Stainless Euro Style Stainless Euro Style Stainless Euro Style Stainless Euro Style® Stainless Euro Style® Stainless Euro Style® Stainless Depth without doors Pro-Style® Stainless Euro Style® Stainless Depth with doors Pro-Style® Stainless	15.7	
H Pro-Style® Stainless 6311/16 166 Euro Style Stainless 653/4 166 I Height of doors 71 18 J Height of bottom grille 3 7 K Width of recessed refrigerator 41 10 Width from side of refrigerator to freezer handle – door fully open 110° Pro-Style® Stainless 63/4 11 Width from side of refrigerator to handle – door open 90° Pro-Style® Stainless 25% 66 Euro Style Stainless 2 5 Width from side of refrigerator to refrigerator handle – door fully open 110° Pro-Style® Stainless 95% 26 Euro Style Stainless 95% 26 Depth without doors 221/8 56 P Depth with doors 251/8 65	27.1	
I Height of doors J Height of bottom grille K Width of recessed refrigerator Width from side of refrigerator to freezer handle – door fully open 110° Pro-Style® Stainless Euro Style Stainless Width from side of refrigerator to handle – door open 90° Pro-Style® Stainless Euro Style Stainless Width from side of refrigerator to handle – door open 90° Pro-Style® Stainless Euro Style Stainless Euro Style Stainless Pro-Style® Stainless Depth without doors Pro-Style® Stainless Depth with doors Pro-Depth with doors Pro-Style® Stainless Pro-Depth with doors	63.5	
JHeight of bottom grille37KWidth of recessed refrigerator4110UWidth from side of refrigerator to freezer handle – door fully open 110° Pro-Style® Stainless7½18Euro Style Stainless6¾1MWidth from side of refrigerator to handle – door open 90° Pro-Style® Stainless25%6Euro Style Stainless25Width from side of refrigerator to refrigerator handle – door fully open 110° Pro-Style® Stainless9½2NEuro Style Stainless9½2Euro Style Stainless9½2Depth without doors22½50PDepth with doors25½6	67.0	
K Width of recessed refrigerator 41 10 L Width from side of refrigerator to freezer handle – door fully open 110° Pro-Style® Stainless 7½ 13 Euro Style Stainless 6¾ 1² Width from side of refrigerator to handle – door open 90° Pro-Style® Stainless 2½ 6 Euro Style Stainless 2 5 Width from side of refrigerator to refrigerator handle – door fully open 110° Pro-Style® Stainless 9½ 2 Euro Style Stainless 9½ 2 Euro Style Stainless 9½ 2 Depth without doors 22½ 5 P Depth with doors 25½ 6	80.2	
Width from side of refrigerator to freezer handle – door fully open 110° Pro-Style® Stainless Euro Style Stainless Midth from side of refrigerator to handle – door open 90° Pro-Style® Stainless Euro Style Stainless Euro Style Stainless Vidth from side of refrigerator to refrigerator handle – door fully open 110° Pro-Style® Stainless Euro Style Stainless Depth without doors Popeth with doors Popeth with doors Popeth with doors Euro Style Stainless Euro Style Stainless Popeth with doors Euro Style Stainless Euro Style	7.6	
Freezer handle – door fully open 110° Pro-Style® Stainless Euro Style Stainless Width from side of refrigerator to handle – door open 90° Pro-Style® Stainless Euro Style Stainless Euro Style Stainless Width from side of refrigerator to refrigerator handle – door fully open 110° Pro-Style® Stainless Stainless Euro Style® Stainless Euro Style Stainless Depth without doors Pro-Style® Stainless Depth with doors Pro-Style® Stainless Stainl	04.1	
Width from side of refrigerator to handle – door open 90° Pro-Style® Stainless Euro Style Stainless 2 5 Width from side of refrigerator to refrigerator handle – door fully open 110° Pro-Style® Stainless Euro Style Stainless 9½ 2 O Depth without doors P Depth with doors 25½ 6	8.1	
handle – door open 90° Pro-Style® Stainless Euro Style Stainless 2 5 Width from side of refrigerator to refrigerator handle – door fully open 110° Pro-Style® Stainless Euro Style Stainless 9 1/8 2 20 Depth without doors 2 2 1/8 Depth with doors 2 5 1/8 6 20 Depth with doors	7.1	
Width from side of refrigerator to refrigerator handle – door fully open 110° Pro-Style® Stainless 9½ 2.5 Euro Style Stainless 9½ 2.5 Depth without doors 22½ 5.6 P Depth with doors 25½ 6.5	6.7	
refrigerator handle – door fully open 110° Pro-Style® Stainless Euro Style Stainless O Depth without doors P Depth with doors 25 1/8 6.50	5.1	
Euro Style Stainless 91/8 22 O Depth without doors 221/8 50 P Depth with doors 251/8 62	4.4	
O Depth without doors 221/8 50 P Depth with doors 251/8 60	3.1	
P Depth with doors 251/8 6.	6.2	
	3.8	
Depth with handles Pro-Style® Stainless 27³/4 70	0.5	
	8.8	
R Depth with refrigerator door open 90° 475/16 12	20.1	



42" SIDE-BY-SIDE REFRIGERATORS WITH DISPENSER

JS42PPDUDE – 42%" x 83%" x 27¾" (with handles) JS42SSDUDE – 42¾" x 83¾" x 27½" (with handles)

DIMENSIONS AS INSTALLED



MODEL #			JS42PPDUDE JS42SSDUDE	
		in	cm	
A *	Height without compressor (min.)	743/8	188.9	
В*	Height of recessed refrigerator (min.)	83¾	211.8	
С	Depth with refrigerator door open 90° (min.)	471/4	120.0	
D	Depth with handles (min.) Pro-Style® Stainless	273/4	70.5	
	Euro Style Stainless	271/8	68.8	
Ε	Depth with doors (min.)	251/8	63.8	
F	Depth without doors (min.)	221/8	56.2	
G	Depth of compressor (min.)	197/8	50.6	

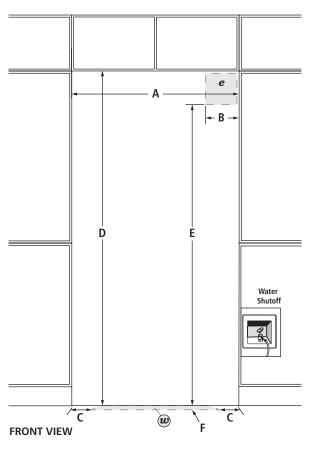
^{*}Add $1\frac{1}{4}$ " (3.2 cm) to the height dimension when leveling legs are fully extended.

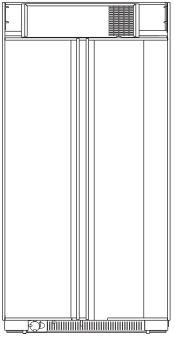
SIDE VIEW

42" SIDE-BY-SIDE REFRIGERATORS WITH DISPENSER

JS42PPDUDE – 42%" x 83%" x 27¾" (with handles) JS42SSDUDE – 42¾" x 83¾" x 27½" (with handles)

OPENING/CLEARANCE DIMENSIONS





МО	JS42PPDUDE JS42SSDUDE			
		in	cm	
Α	Width (min.)	411/2	105.4	
В	Width of recommended electrical location	7½	19.1	
С	Distance from side of cabinet to recommended water connection location	6	15.2	
D	Height (min.)	84	213.4	
E	Height to recommended electrical location	77	195.6	
F	Depth of recommended water connection location (max.)	1	2.5	
e	Recommended electrical connection location			
w	Recommended water connection location			

ELECTRICAL REQUIREMENTS

115 volt, 60 Hz, AC only, 15- or 20-amp fused, grounded circuit is required. A dedicated circuit is recommended. Use an outlet that cannot be turned off by a switch.

Minimum length of power cord is 84" (213.4 cm). Do not use an extension cord

WATER PRESSURE REQUIREMENTS

A cold water supply with water pressure between 30 and 120 psi (207 and 827 kPa) is required to operate the water dispenser and ice maker. Call a licensed, qualified plumber with any questions about the water pressure.

Reverse Osmosis Water Supply

IMPORTANT: The pressure of the water coming out of a reverse osmosis system going to the water inlet valve of the refrigerator needs to be between 30 and 120 psi (207 and 827 kPa).

If a reverse osmosis water filtration system is connected to the cold water supply, the water pressure to the reverse osmosis system needs to be a minimum of 40 to 60 psi (276 to 414 kPa).

LOCATION REQUIREMENTS

Floor must be able to support refrigerator (more than 600 lb [272 kg]) and contents of the refrigerator and must be at the same level as flooring in the room.

BACK VIEW

